










































Financial Tyranny Index

by Vexl Foundation

Country	CBDC Status	Cryptocurrency Legal Status	Cash Transaction Limit (EUR)	Money Supply Growth (TTM %)	Social Security Rate (%)	Personal Income Tax (%)	Financial Tyranny Index
 Turkey	Proof of concept	Contentious	3375	68.5	34.5	40	76
 China	Pilot	Hostile	6500	9.6	39.02	45	70
 Argentina	Research	Contentious	9400	42.4	37.4	35	60
 Russia	Proof of concept	Contentious	1100	20.1	30	13	59
 Hungary	Proof of concept	Permissive	4000	54.4	31.5	15	55
 France	Pilot	Permissive	1000	-4.5	68	45	54
 Canada	Pilot	Contentious	6900	-18.9	14.38	33	53
 India	Pilot	Permissive	110	10.3	24	42.74	53
 Indonesia	Research	Restricted	6200	27	15.74	35	47
 Brazil	Proof of concept	Permissive	5400	16.6	39.8	27.5	45
 Taiwan	Proof of concept	Contentious	15000	10.8	15.76	40	45
 Israel	Proof of concept	Permissive	1500	2.5	19.6	50	43
 United Arab Emirates	Pilot	Contentious	13750	5.3	17.5	0	42
 Belgium	Research	Permissive	3000	-4.5	48.07	50	41
 Netherlands	Research	Permissive	3000	-4.5	51.24	49.5	41
 Greece	Research	Permissive	500	-4.5	36.16	44	40
 Italy	Research	Permissive	1000	-4.5	40	43	40
 South Korea	Proof of concept	Permissive	7100	10.7	19.24	45	40
 Saudi Arabia	Pilot	Contentious	15000	2.2	22	0	40
 Spain	Research	Permissive	1000	-4.5	36.25	47	40
 Japan	Proof of concept	Permissive	6700	-5.6	31.14	55.97	39
 Denmark	Research	Permissive	2500	15.5	0	56	38
 Portugal	Research	Permissive	3000	-4.5	34.75	48	38
 South Africa	Research	Permissive	1175	14	2	45	38
 Slovenia	Research	Permissive	5000	-4.5	38.2	45	36
 Poland	Research	Permissive	3000	-6.4	35.85	32	35
 Singapore	Pilot	Permissive	13800	-1.1	37	22	34
 Slovakia	Research	Permissive	5000	-4.5	48.6	25	34
 Australia	Research	Permissive	6100	9.5	11.5	45	33
 Norway	Proof of concept	Permissive	10000	2.8	22.1	38.2	33
 Germany	Research	Permissive	10000	-4.5	36.66	45	30
 Latvia	Research	Unknown	7000	-4.5	34.09	31	30
 Lithuania	Research	Permissive	3000	-4.5	21.27	20	29
 United Kingdom	Research	Permissive	10000	-3.4	31.55	45	29
 Czechia	Research	Permissive	10000	-1.8	44.8	23	28
 Mexico	Research	Permissive	10600	10.6	9.23	35	26
 Malta	Research	Permissive	10000	-4.5	20	35	25
 United States of America	Research	Permissive	9400	-15.7	15.3	37	25
 Romania	Unknown	Permissive	10000	12.3	37.25	10	24
 Croatia	Research	Permissive	15000	-4.5	36.5	30	22
 Switzerland	Research	Permissive	103000	-21	12.8	40	15

Resources:

- CBDC Status <https://cbdctracker.org/>
- Cryptocurrency Legal Status https://en.wikipedia.org/wiki/Legality_of_cryptocurrency_by_country_or_territory
- Cash Transaction Limit <https://www.europe-consommateurs.eu/en/shopping-internet/cash-payment-limitations.html>
- Money Supply Growth Rate <https://porkopolis.io/basemoney>
- Social Security Rate <https://tradingeconomics.com/country-list/social-security-rate?continent=world>
- Personal Income Tax <https://tradingeconomics.com/country-list/personal-income-tax-rate?continent=world>