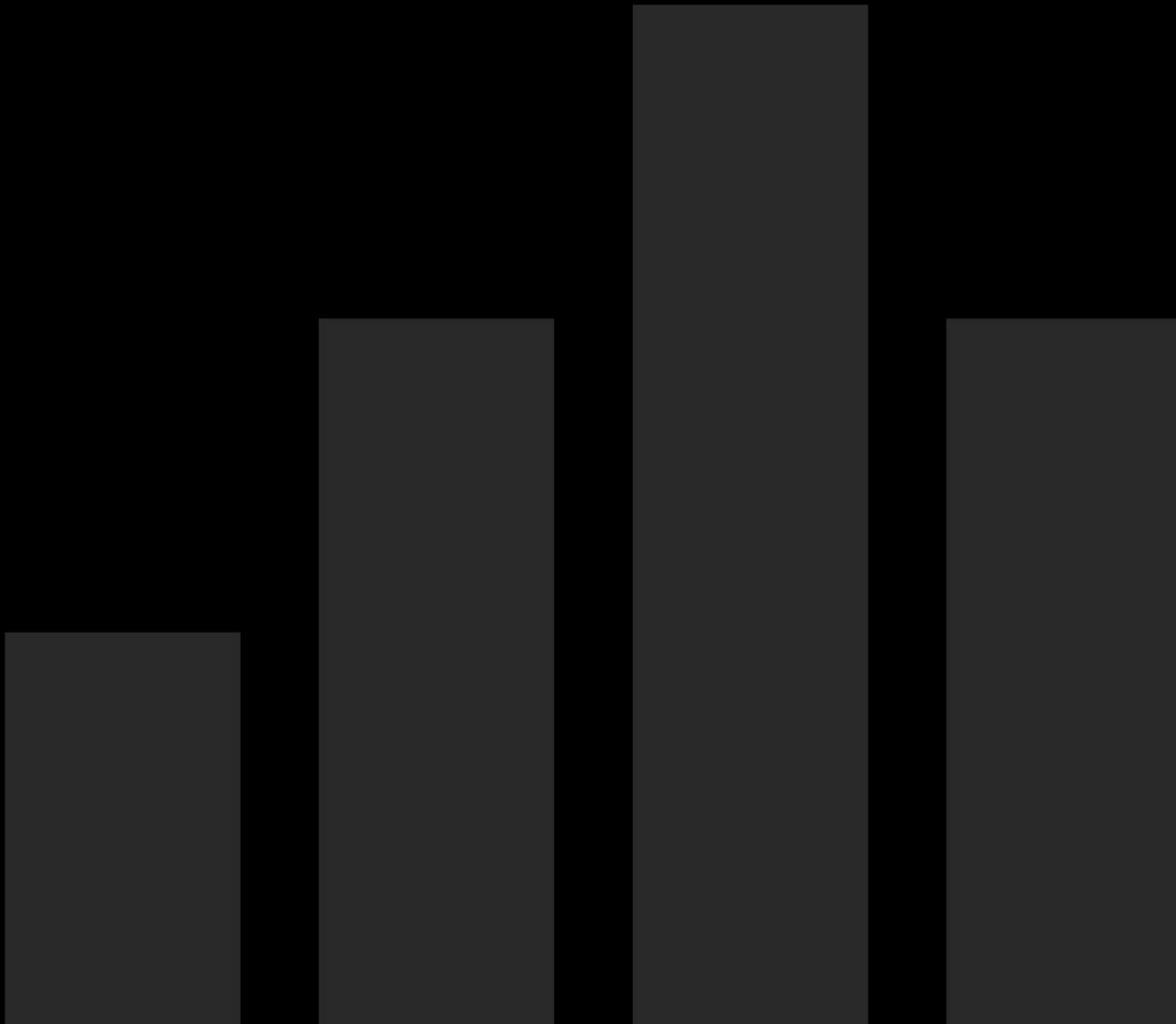



ATP_Project

[View in Power BI](#) ↗

Last data refresh:
10/25/2022 8:55:13 AM UTC

Downloaded at:
10/29/2022 5:53:14 AM UTC





CURRENT STANDINGS

Player Name

Multiple selections



Name Rank Points

Alcaraz Carlos	1	6740
Ruud Casper	2	5850
Nadal Rafael	3	5810
Medvedev Daniil	4	5065
Zverev Alexander	5	5040
Tsitsipas Stefanos	6	4810
Djokovic Novak	7	3570
Norrie Cameron	8	3550
Rublev Andrey	9	3390
Hurkacz Hubert	10	3355
Sinner Jannik	11	3200
Fritz Taylor	12	3055
Auger Aliassime Felix	13	2950
Carreno Busta Pablo	14	2510
Berrettini Matteo	15	2360
Cilic Marin	16	2345
Schwartzman Diego	17	2110
Khachanov Karen	18	1990
Tiafoe Frances	19	1940
Kyrgios Nick	20	1780
Bautista Agut Roberto	21	1760
De Minaur Alex	22	1745
Dimitrov Grigor	23	1730

Name Age at #1

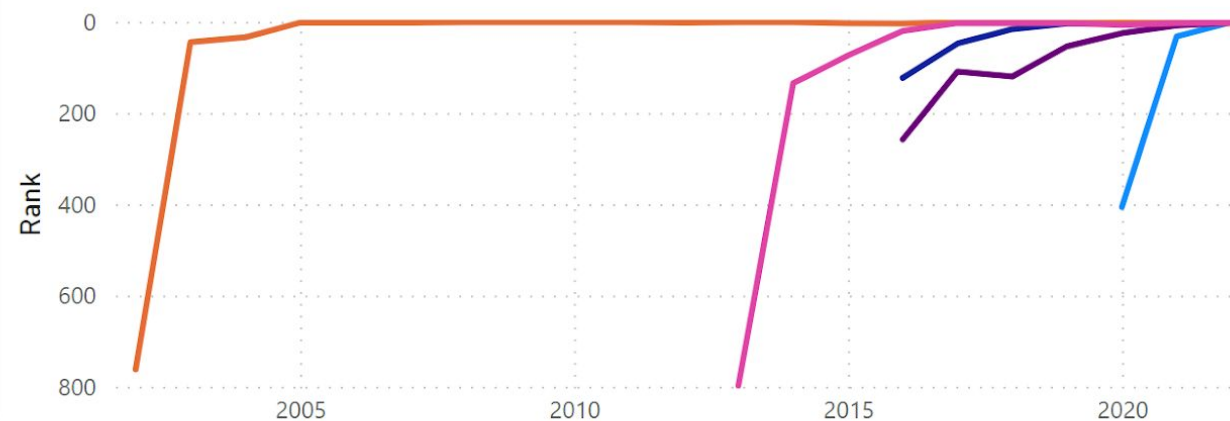
Abadia Adelo	25
Abadia Adelo	27
Abdel Nour Bruno	20
Abdukhalikov Syrym	20
Abdukhalikov Syrym	21
Abdulaal Esam	19
Abdulaal Esam	20
Abdulaal Esam	21
Abdulaal Esam	22
Abdulaal Esam	27
Abdullahi Sadiq	26

Name Titles Won

Adams Chuck	1
Albot Radu	1
Aldrich Pieter	1
Altur Jose Francisco	1
Annacone Paul	1
Antonitsch Alex	1
Arazi Hicham	1
Arriens Carsten	1
Arthurs Wayne	1
Baez Sebastian	1
Balcells Juan	1

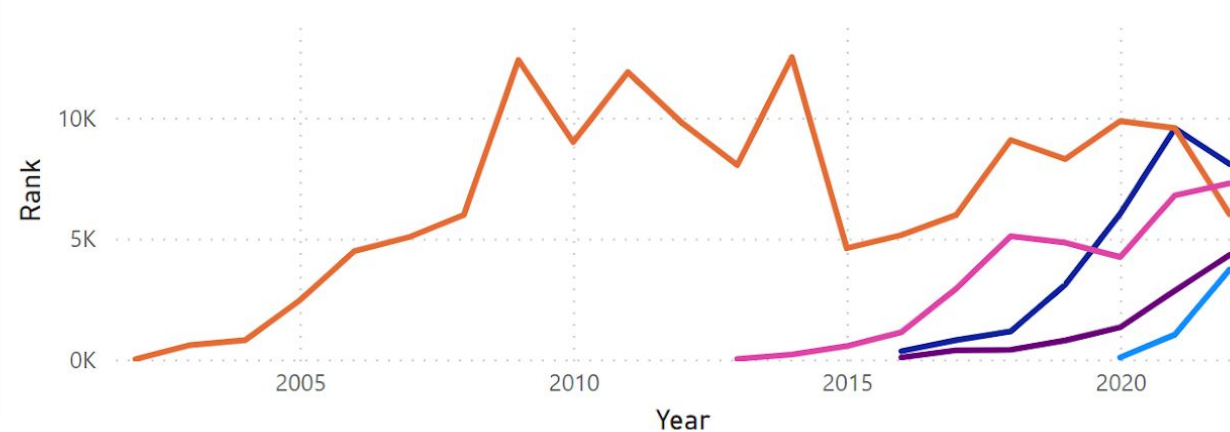
Rank


FullName Alcaraz Carlos Medvedev Daniil Nadal Rafael Ruud Casper Zverev Alexander



Points

FullName Alcaraz Carlos Medvedev Daniil Nadal Rafael Ruud Casper Zverev Alexander





PLAYER PROFILE



1985

2022

Player Name

Alcaraz Carlos

1



Spain

National Country

19

Age

185cm

Height

Monday, May 05, 2003

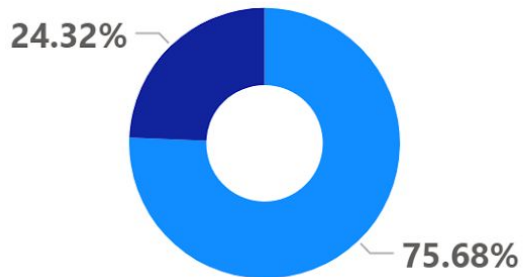
D.O.B

Right - Handed

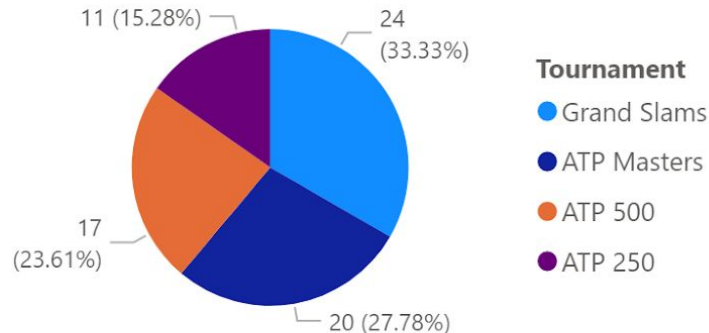
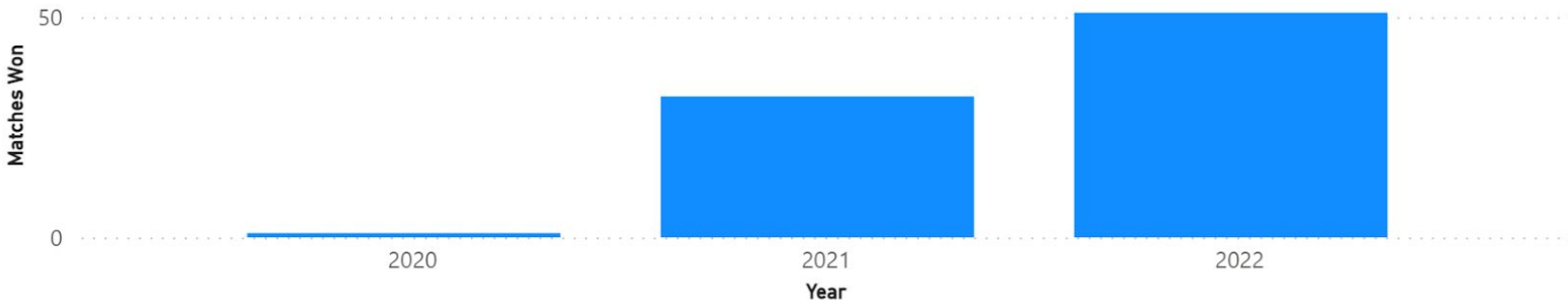
Dominant Hand

Hours (groups)	Matches Played	Matches Won	Win %
Between 2 & 3 hrs	49	22	44.9%
Between 3 & 4 hrs	33	6	18.2%
Between 4 & 5 hrs	31	4	12.9%
More than 5 hrs	28	1	3.6%
Unknown	31	4	12.9%
Upto 2hrs	62	35	56.5%
Total	99	72	72.7%

Matches Won Matches Lost



Matches Won per Year



Tournament Name

ATP 250	
Matches Played	38
Matches Won	11
Win %	28.9%
ATP 500	
Matches Played	44
Matches Won	17
Win %	38.6%
ATP Masters	
Matches Played	47
Matches Won	20
Win %	42.6%
Grand Slams	
Matches Played	51
Matches Won	24
Win %	47.1%
Olympics	
Matches Played	27
Matches Won	
Win %	

ATP 250

1
Titles Won

ATP 500

2
Titles Won

ATP Masters

2
Titles Won

Grand Slams

1
Titles Won

Player Name

Fritz Taylor

Player Name

Sinner Jannik



United States
Country

24
Age

193cm
Height

Right - Handed
DominantHand



Italy
Country

21
Age

188cm
Height

Right - Handed
DominantHand

305

167

138

54.8%

100.0%

45.4%

9.3

Played

Won

Lost

Titles Won

Win %

Win % vs L

Win % vs R

Aces / Match

179

123

56

7

68.7%

100.0%

47.9%

4.6

PLAYER COMPARISON

Player Names

Multiple selections

tourney_name (groups) Djokovic Novak Nadal Rafael

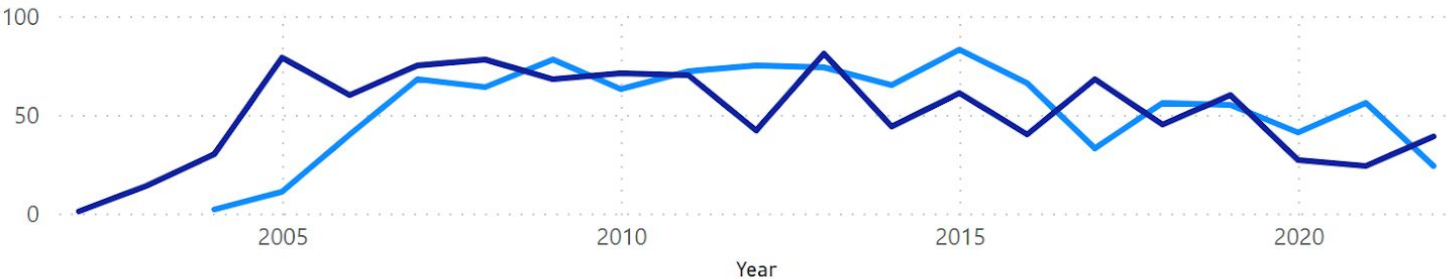
ATP 250	8	7
ATP 500	14	22
ATP Masters	34	30
Grand Slams	21	22
Olympics		1
Total	77	82



This visual does not support exporting.

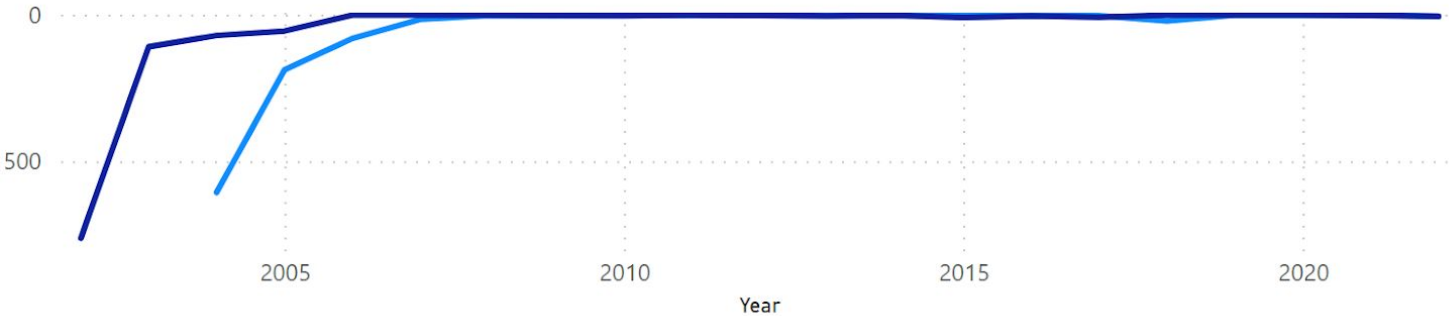
Matches Won


FullName ● Djokovic Novak ● Nadal Rafael



Highest Rank

FullName ● Djokovic Novak ● Nadal Rafael



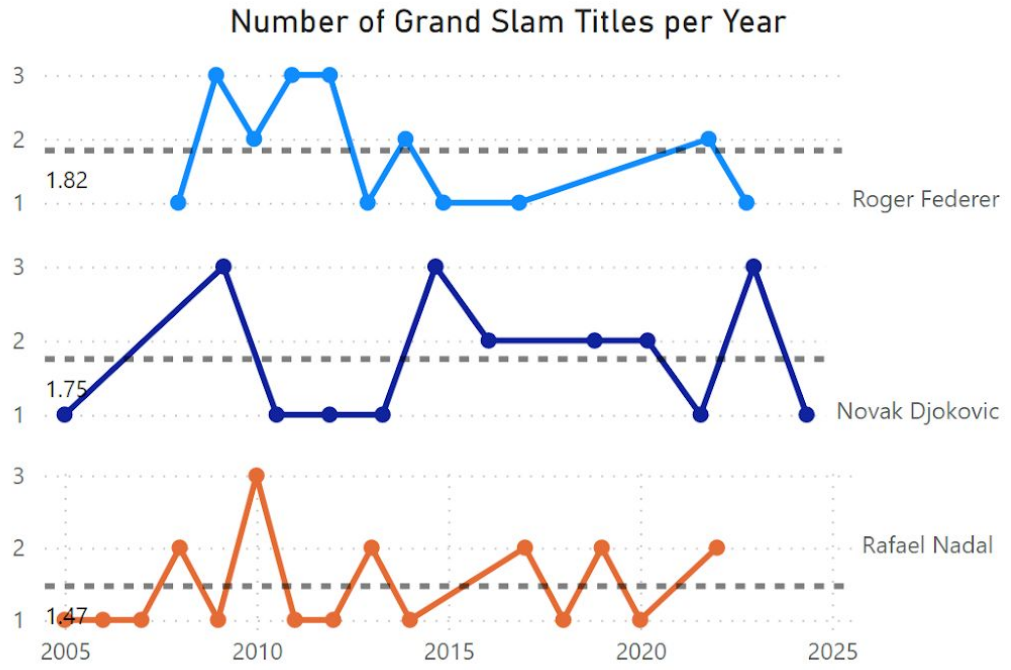
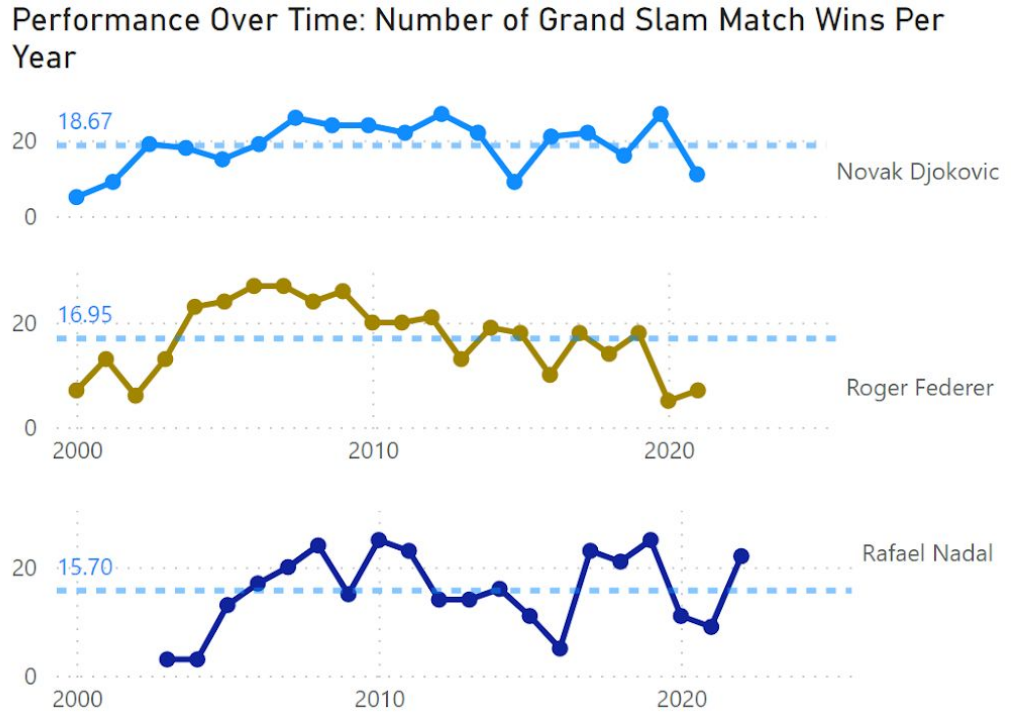
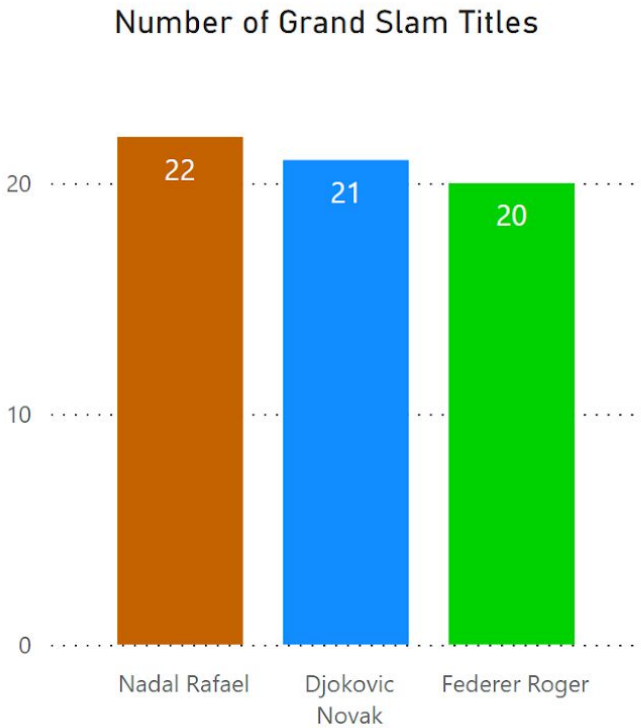
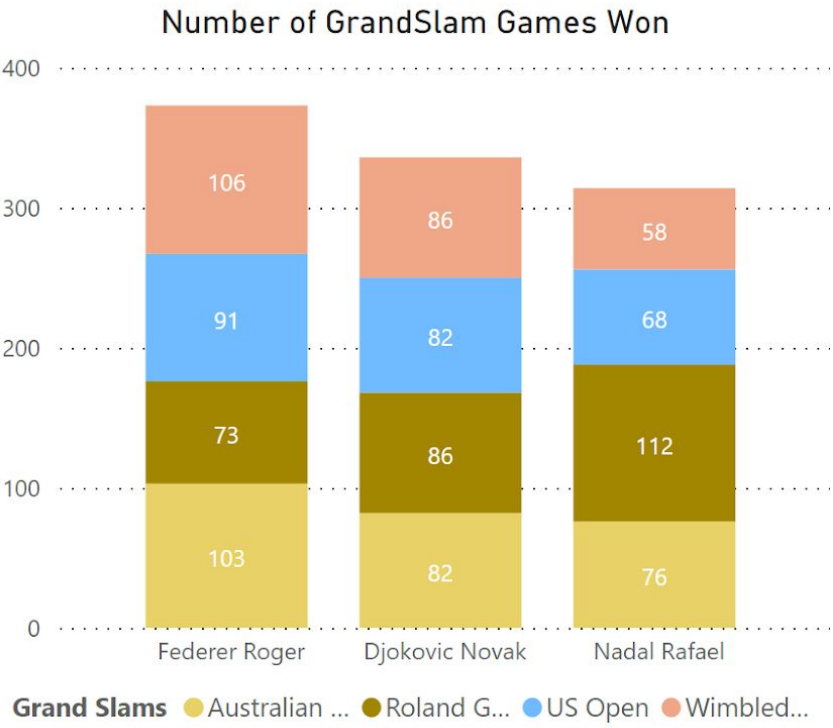


In tennis, the term Grand Slam refers to the accomplishment of winning all four major championships-the championships of Australia, France, Britain (Wimbledon), and the United States-in the same calendar season.

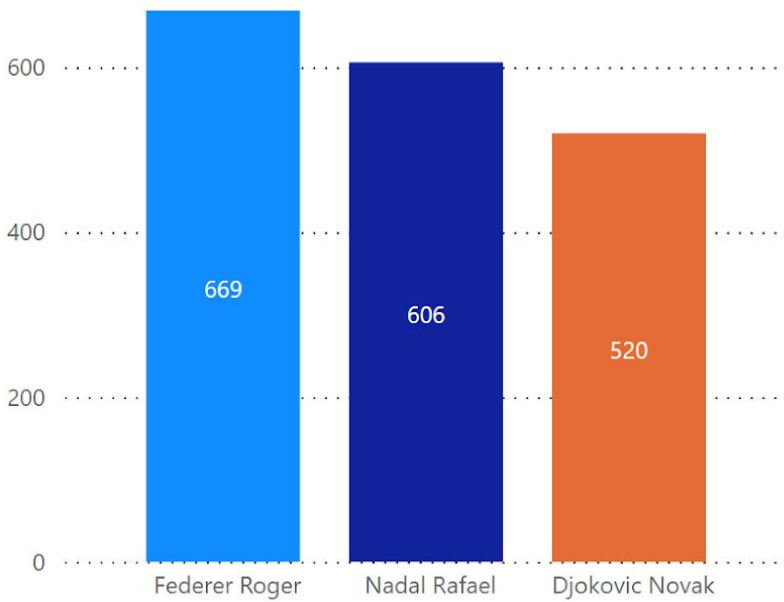
We can see that Federer has both the grand slam match wins and the grand slam title wins. You might also notice that the majority of Nadal's title wins come from one tournament which is Roland Garros. This is due to the fact that Roland Garros is the only grand slam played on clay surfaced courts, and Nadal is known as "the King of Clay".

From the mentioned line graphs, we can see that all three players are evenly matched in terms of average wins per year, though Djokovic leads in terms of average wins per year.

****Note that some error may be caused by injuries and the fact that each player's first professional year wasn't a full year.**

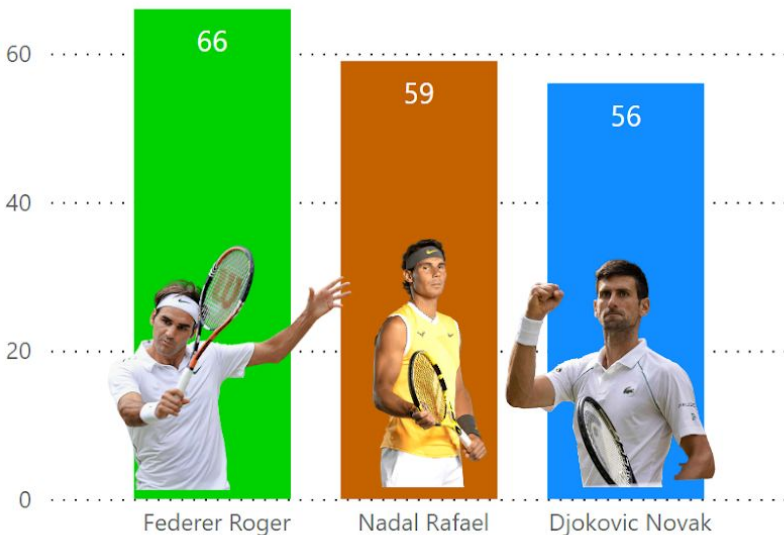


Number of ATP Games Won

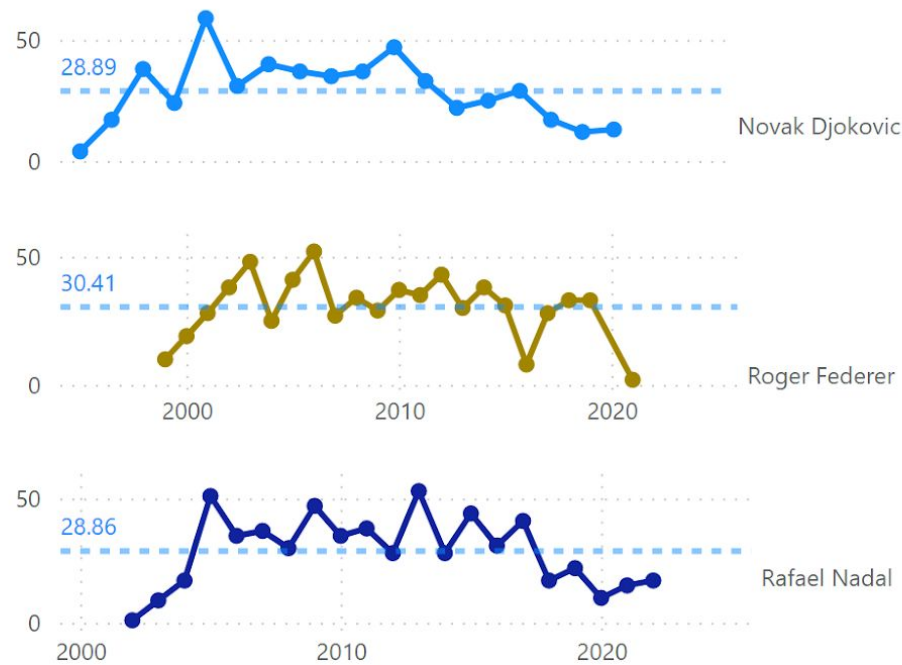


Grand Slams ● Federer Roger ● Nadal Rafael ● Djokovic Novak

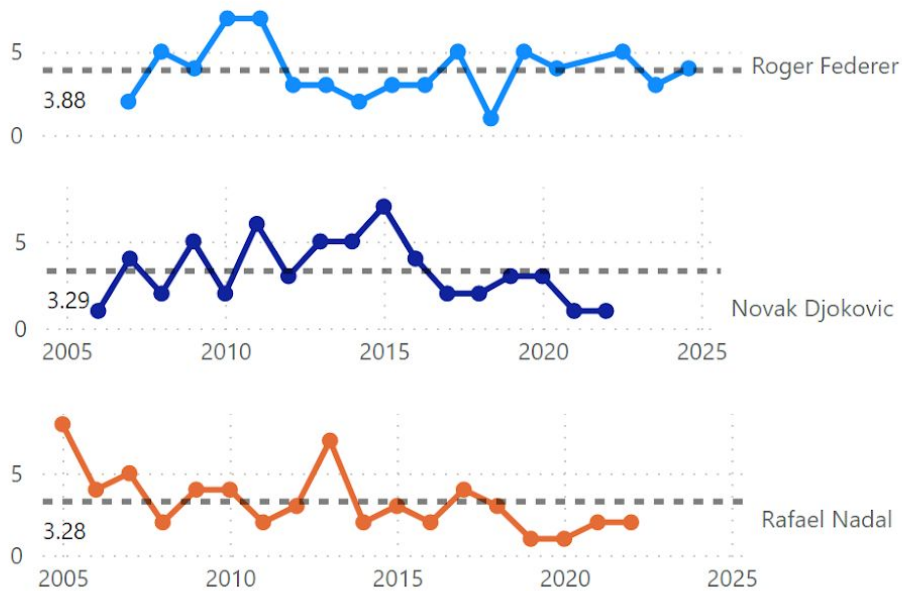
Number of ATP Titles



Performance Over Time: Number of ATP Match Won Per Year



Number of ATP Titles per Year



This section will track each player's overall performance throughout the entire ATP tour, including Grand Slams.

Similarly, to the corresponding Grand Slam statistics, Federer leads in terms of total number of wins and titles.

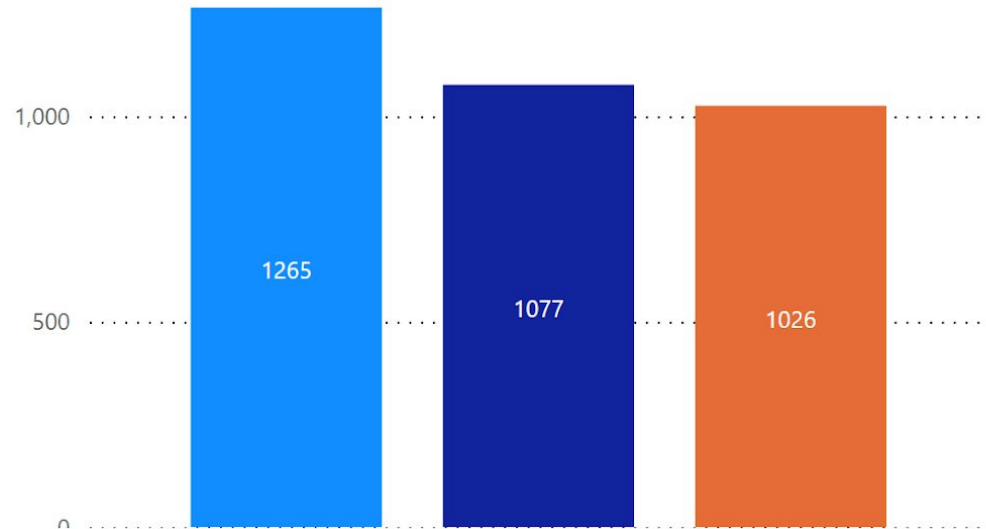
In the total ATP stats(2002 - 2022), Federer also leads in terms of the average number of ATP match wins per year and essentially ties Djokovic and Nadal in ATP titles per year.

This would tell us that Federer is a stronger overall ATP player than Grand Slam player in relation to Djokovic and Nadal.

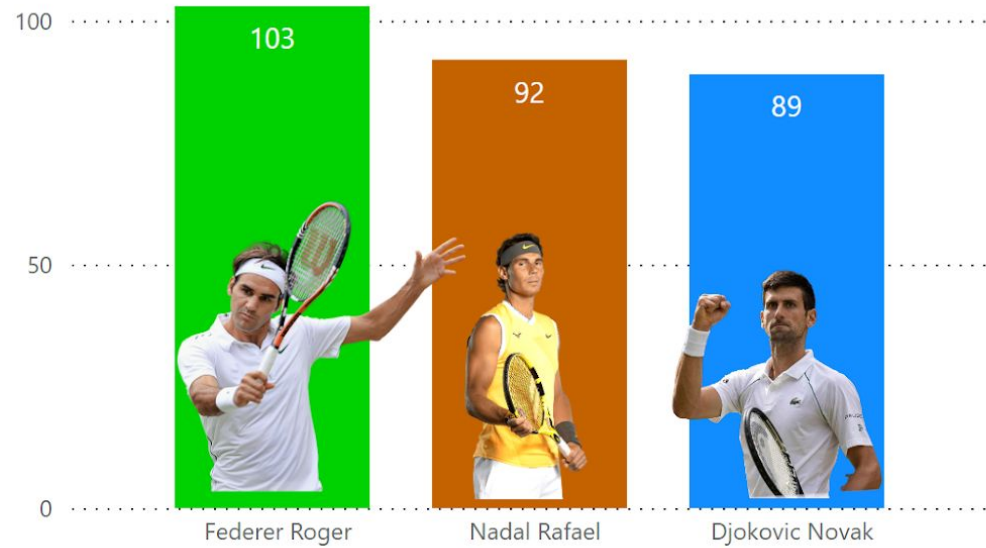
We can also see that Nadal leads Djokovic in total ATP match wins whereas he trails Djokovic in total Grand Slam match wins.

***Again, note that some error may be caused by injuries and the fact that each player's first professional year wasn't a full year.*

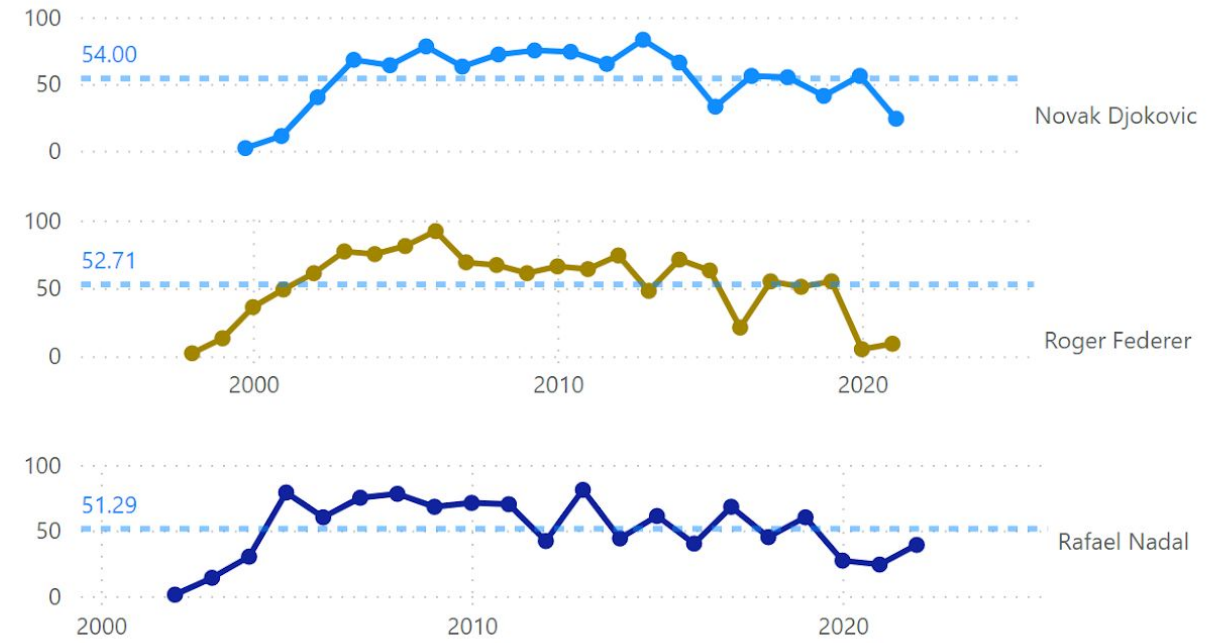
Overall Games Won



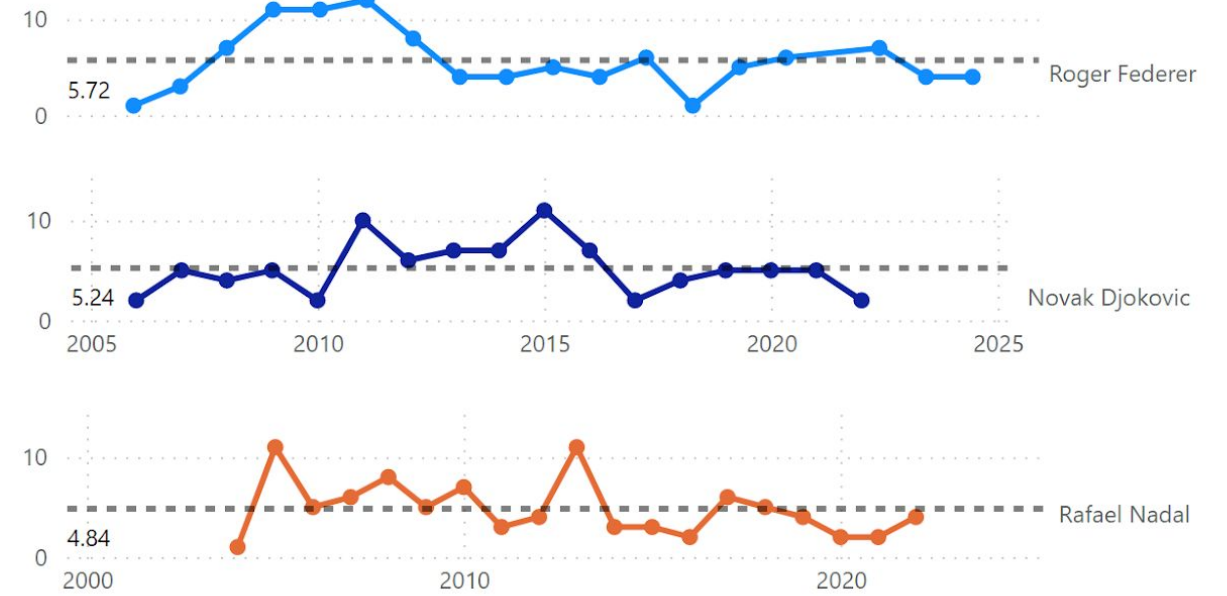
Overall Titles



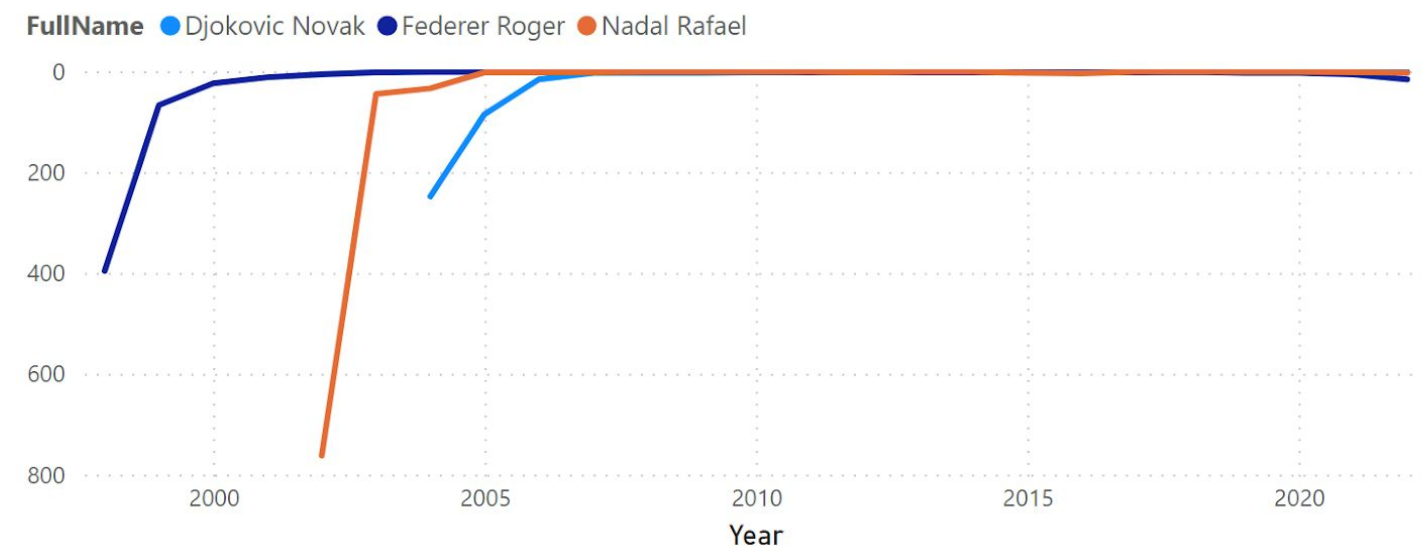
Performance Over Time: Overall Wins Per Year



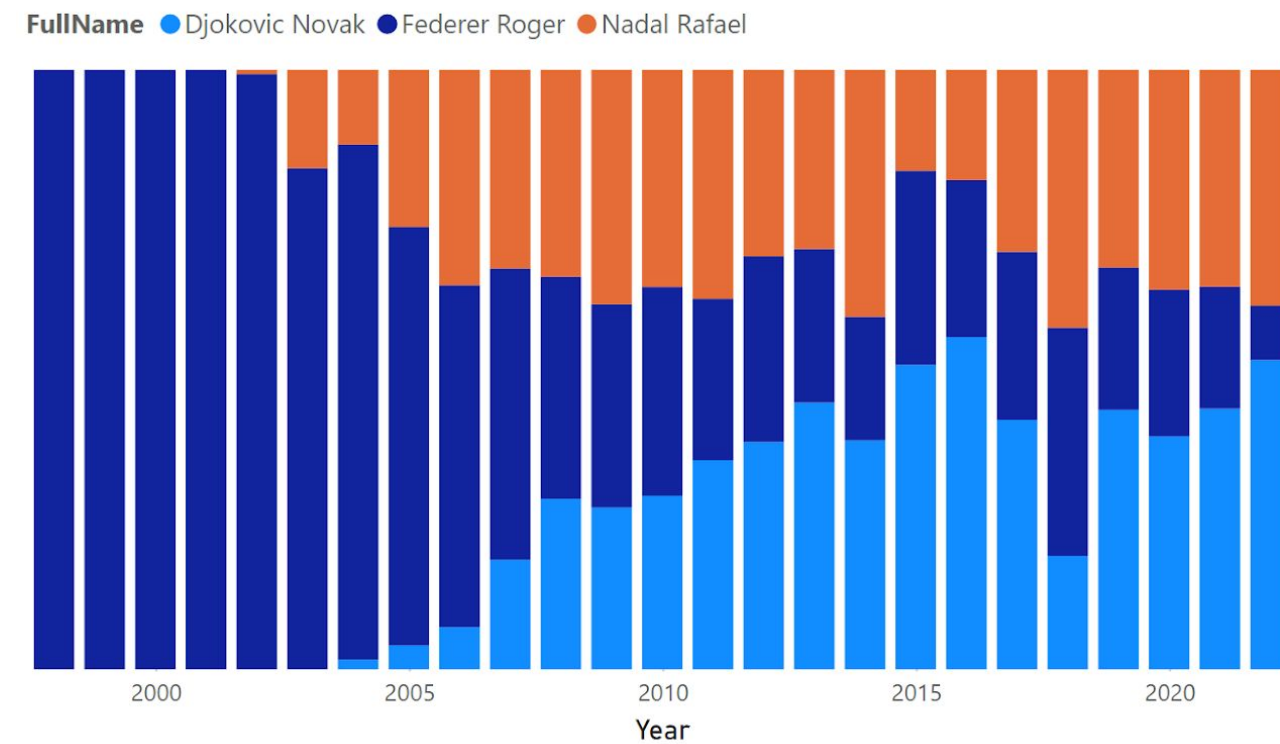
Overall Titles per Year



Max. Rank



Average Points



Weeks at #1

