



- Category
- Bars
- Bites
- Other
- Country
- Australia
- Canada
- India
- New...
- UK
- USA

Sales

\$2M

This Month 73.32K

MoM % -57.5%

Boxes

116K

This Month Boxes 5K

MoM % -49.1%

Shipments

326

This Month Shipments 16

MoM % -38.5%

Costs

685.97K

This Month Cost 33.59K

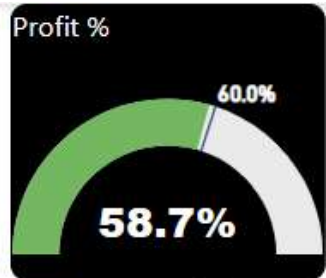
MoM % -43.6%

Profit

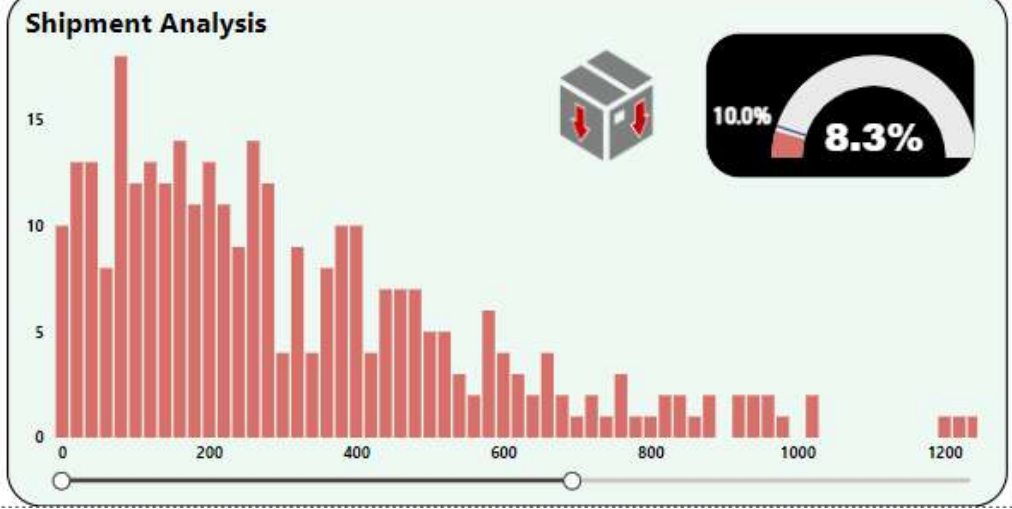
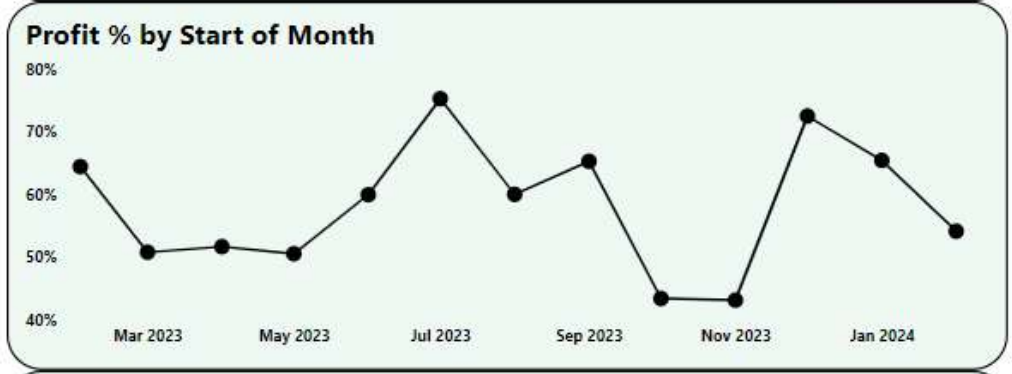
\$976K

This Month Profit 39.73K

MoM % -64.8%



- Sales
- Boxes
- Shipm...
- Costs
- Profit
- Profit %



Sales person	Sales	Profit	Profit %	LBS %	
Kelci Walkden	\$85K	\$63K	<div></div> 73.4%	23.1%	
Jan Morforth	\$84K	\$54K	<div></div> 63.6%		
Husein Augar	\$83K	\$40K	<div></div> 48.2%		
Dennison Crosswaite	\$77K	\$59K	<div></div> 77.1%	23.1%	
Rafaelita Blaksland	\$76K	\$49K	<div></div> 64.9%	7.1%	
Gigi Bohling	\$73K	\$47K	<div></div> 63.8%	14.3%	
Curtice Advani	\$72K	\$42K	<div></div> 58.5%	8.3%	
Gunar Cockshoot	\$72K	\$43K	<div></div> 59.6%	15.4%	
Kaine Padly	\$71K	\$43K	<div></div> 60.1%		
Van Tuxwell	\$71K	\$55K	<div></div> 77.6%	7.7%	
Barr Faughny	\$70K	\$42K	<div></div> 59.4%		
Oby Sorrel	\$69K	\$39K	<div></div> 56.8%	7.7%	
Total	\$1,662K	\$976K	58.7%	8.3%	1

