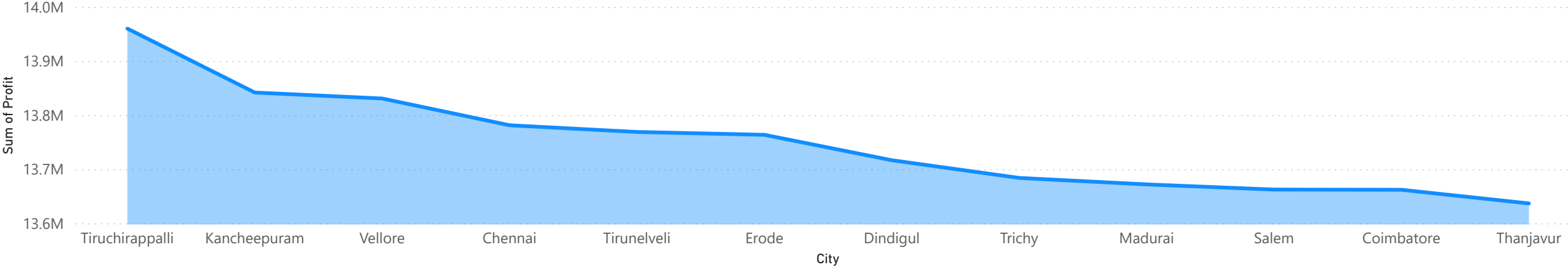
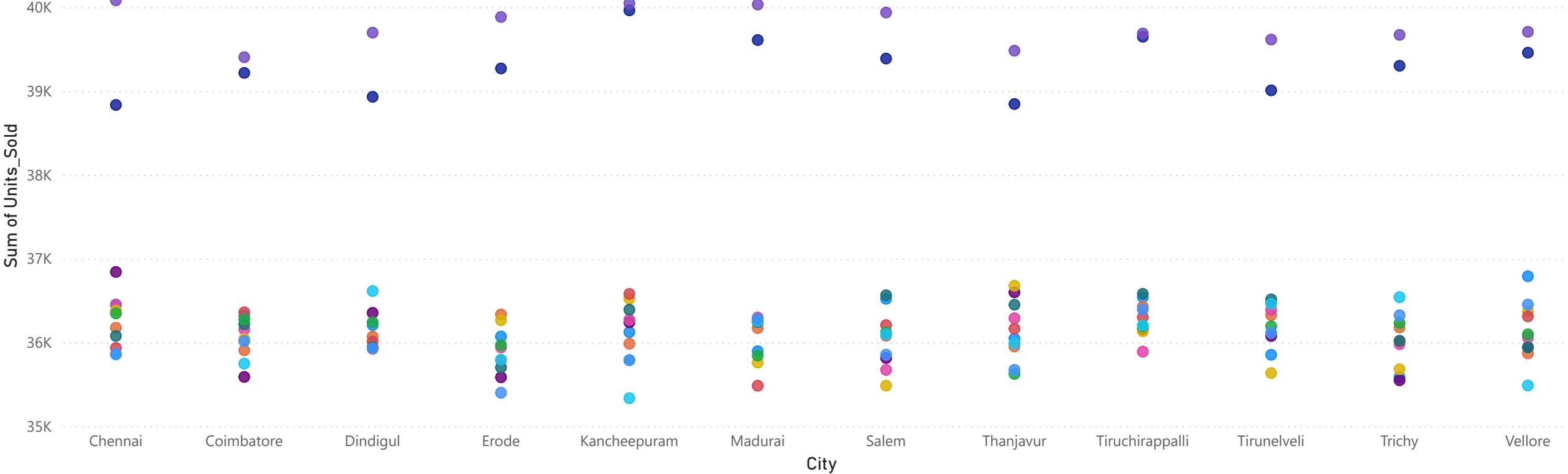


Sum of Profit by City




Sum of Units_Sold by Category and City

Category ● Baby Care ● Bakery ● Beverages ● Dairy & Eggs ● Frozen Foods ● Fruits & Vegetables ● Home Care ● Household Items ● Meat & Fish ● Personal Care ● Pet Care ● Snacks

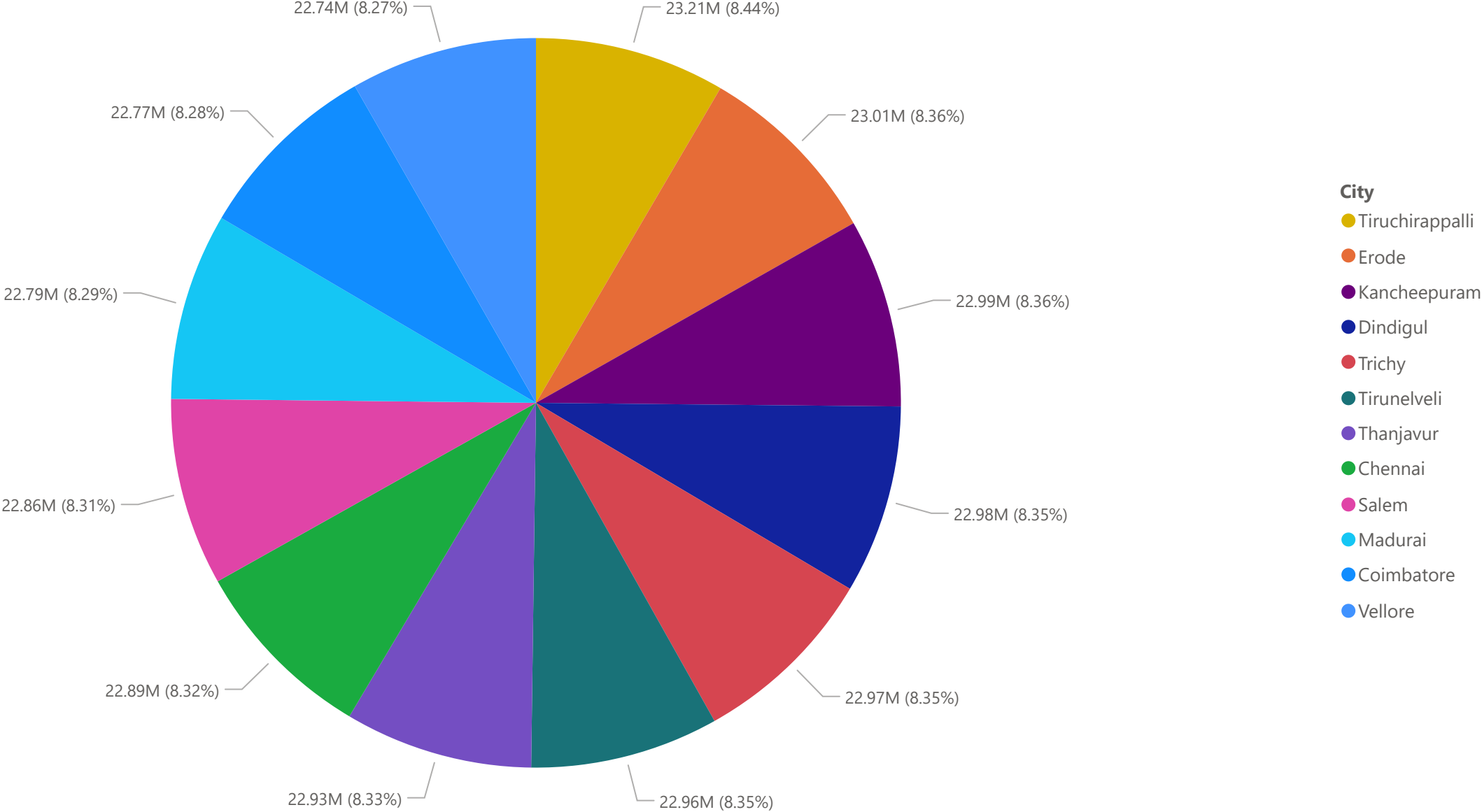


Sum of Revenue by Category and City

City Coimbatore Dindigul Erode Kancheepuram Salem Thanjavur Tiruchirappalli



Sum of Revenue by City



Count of Category, First Product_Name and Sum of Revenue by City

City ● Chennai ● Coimbatore ● Dindigul ● Erode ● Kancheepuram ● Madurai ● Salem ● Thanjavur ● Tiruchirappalli ● Tirunelveli ● Others



Product_Name	Sum of Revenue	Sum of Units_Sold
Fruits_Vegetables_56	8,35,839.17	6133
Fruits_Vegetables_12	7,77,128.69	5816
Fruits_Vegetables_3	7,49,619.27	6038
Fruits_Vegetables_20	7,43,693.74	6100
Bakery_4	7,41,038.26	5757
Fruits_Vegetables_51	7,35,489.23	5845
Frozen Foods_83	7,34,766.19	5699
Bakery_39	7,32,434.26	5925
Household Items_58	7,23,206.87	5457
Snacks_65	7,23,003.66	5459
Fruits_Vegetables_10	7,20,298.05	5429
Bakery_54	7,20,009.46	5755
Bakery_77	7,17,835.99	5675
Personal Care_19	7,14,950.75	5373
Fruits_Vegetables_95	7,12,300.24	5487
Total	66,00,47,684.63	5281467

Sum of Revenue by Category and City

City ● Chennai ● Coimbatore ● Dindigul ● Erode ● Kancheepuram ● Madurai ● Salem ● Thanjavur ● Tiruchirappalli ● Tirunelveli ● Trichy ● Vellore

