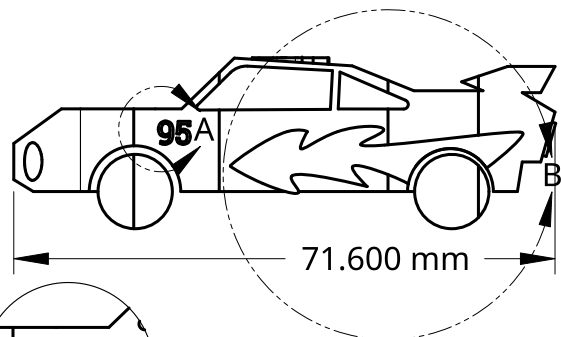



2

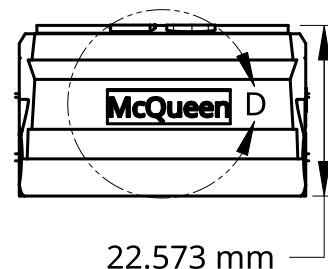
1



Scale Side View  
scale 1:1




DETAIL B




Scale Back View  
scale .99:1

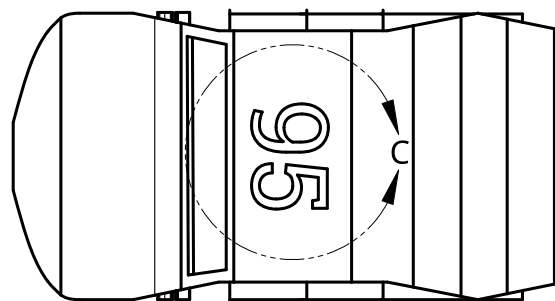
Explanation for difference:  
The diagonal on the top of the car  
shaved off a tiny bit




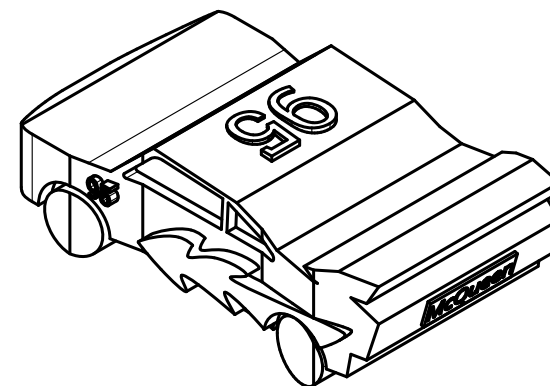
DETAIL D  
SCALE 2:1



DETAIL A  
SCALE 2:1



Scale Bottom View  
scale 1:1



DETAIL C  
SCALE 2:1

2

1

UNLESS OTHERWISE SPECIFIED, DIMENSIONS ARE IN INCHES .XX = ±.0- .XXX = ±.00- .XXXX = ±.000- SURFACE FINISH ✓ DO NOT SCALE DRAWING BREAK ALL SHARP EDGES AND REMOVE BURRS THIRD ANGLE PROJECTION ⊕		NAME	DATE	TITLE		
	DRAWN	VICTORIA BROWDER	02/26/2024			
	CHECKED					
	APPROVED					
				SIZE A	DWG NO.	REV.
		MATERIAL	FINISH	SCALE 1:1	WEIGHT	SHEET 1 of 1