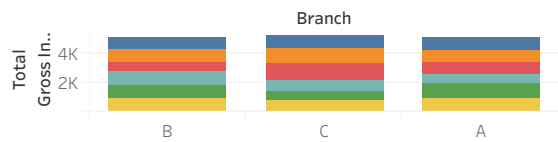
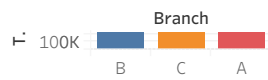


Sheet 8



Sum of Total Gross Income for each Branch. Colour shows details about Product Line.

Sheet 4 total sales of branch



Sum of Total Sale for each Branch. Colour shows details about Branch.

Sheet 11



Sum of Total Gross Income for each Branch.

Sheet 3 Total sales of product line

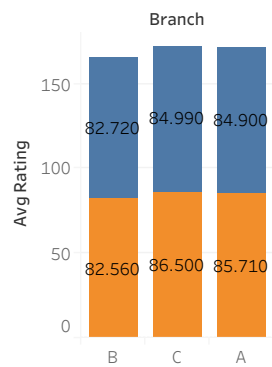


Sum of Total Sale for each Product Line. Colour shows details about Product Line.

Sheet 2 total sales vs gross income for branch

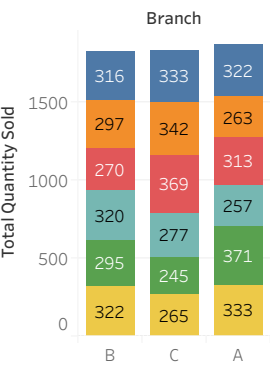


Sheet 7



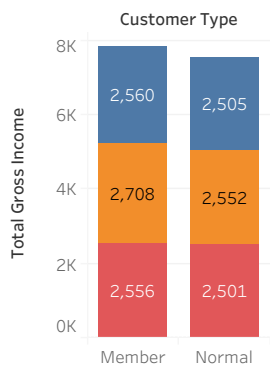
Sum of Avg Rating for each Branch. Colour shows details about Customer Type. Details are shown for City and Customer Type.

Sheet 12



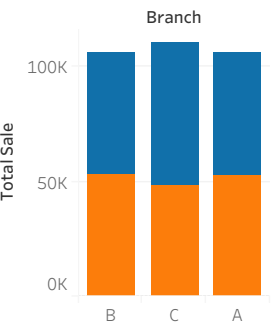
Sum of Total Quantity Sold for each Branch. Colour shows details about Product Line. Details are shown for Product Line.

Sheet 10



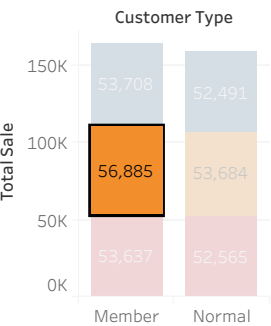
Sum of Total Gross Income for each Customer Type. Colour shows details about Branch. Details are shown for Branch.

Sheet 6 total sales by gender



Sum of Total Sale for each Gender. Colour shows details about Branch. Details are shown for Branch.

Sheet 5 total sales by customer type



Sum of Total Sale for each Customer Type. Colour shows details about Branch. Details are shown for Branch.

Product Line

- ☒ Electronic accessories
- ☒ Fashion accessories
- ☒ Food and beverages
- ☒ Health and beauty
- ☒ Home and lifestyle
- ☒ Sports and travel

Branch

- ☒ B
- ☒ C
- ☒ A

Customer Type

- ☒ Member
- ☒ Normal

Product Line

- ☒ Electronic accessories
- ☒ Fashion accessories
- ☒ Food and beverages
- ☒ Health and beauty
- ☒ Home and lifestyle
- ☒ Sports and travel

Branch

- ☒ B
- ☒ C
- ☒ A

Branch

- ☒ B
- ☒ C
- ☒ A