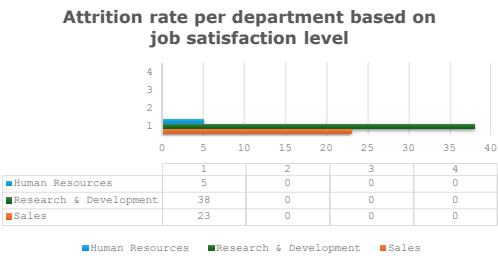
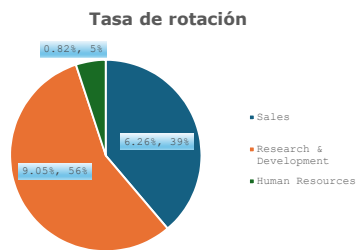
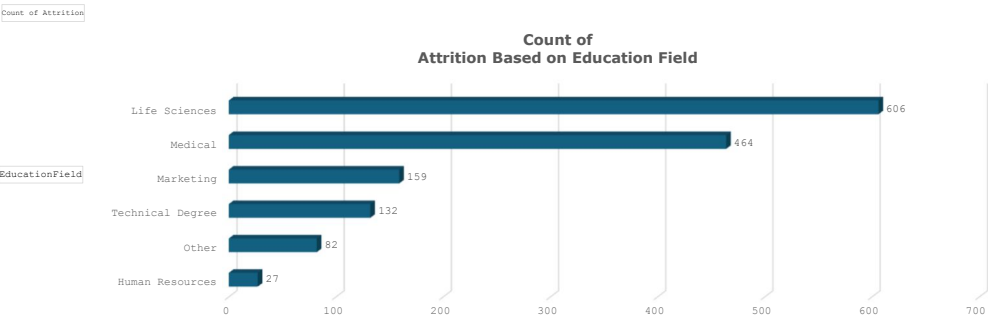
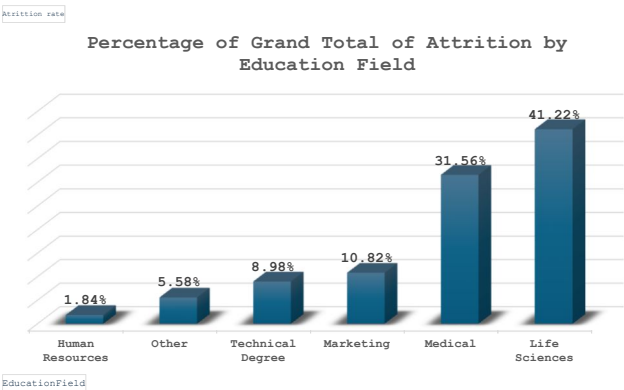


Department	Mapa de Calor de Riesgo de Rotación
Sales	10%
Research & Development	14%
Human Resources	2%

Attrition Rate per Department based on Job Satisfaction Level				
	1	2	3	4
Sales	23	0	0	0
Research & Development	38	0	0	0
Human Resources	5	0	0	0



Education Field	Percentage of Grand Total of Attrition
Human Resources	1.84%
Other	5.58%
Technical Degree	8.98%
Marketing	10.82%
Medical	31.56%
Life Sciences	41.22%



Job Role	Average Income
Sales Representative	\$2,626.00
Laboratory Technician	\$3,237.17
Research Scientist	\$3,239.97
Human Resources	\$4,235.75
Sales Executive	\$6,924.28
Manufacturing Director	\$7,295.14
Healthcare Representative	\$7,528.76
Research Director	\$16,033.55
Manager	\$17,181.68

