

Project Report Template

1 INTRODUCTION

Overview

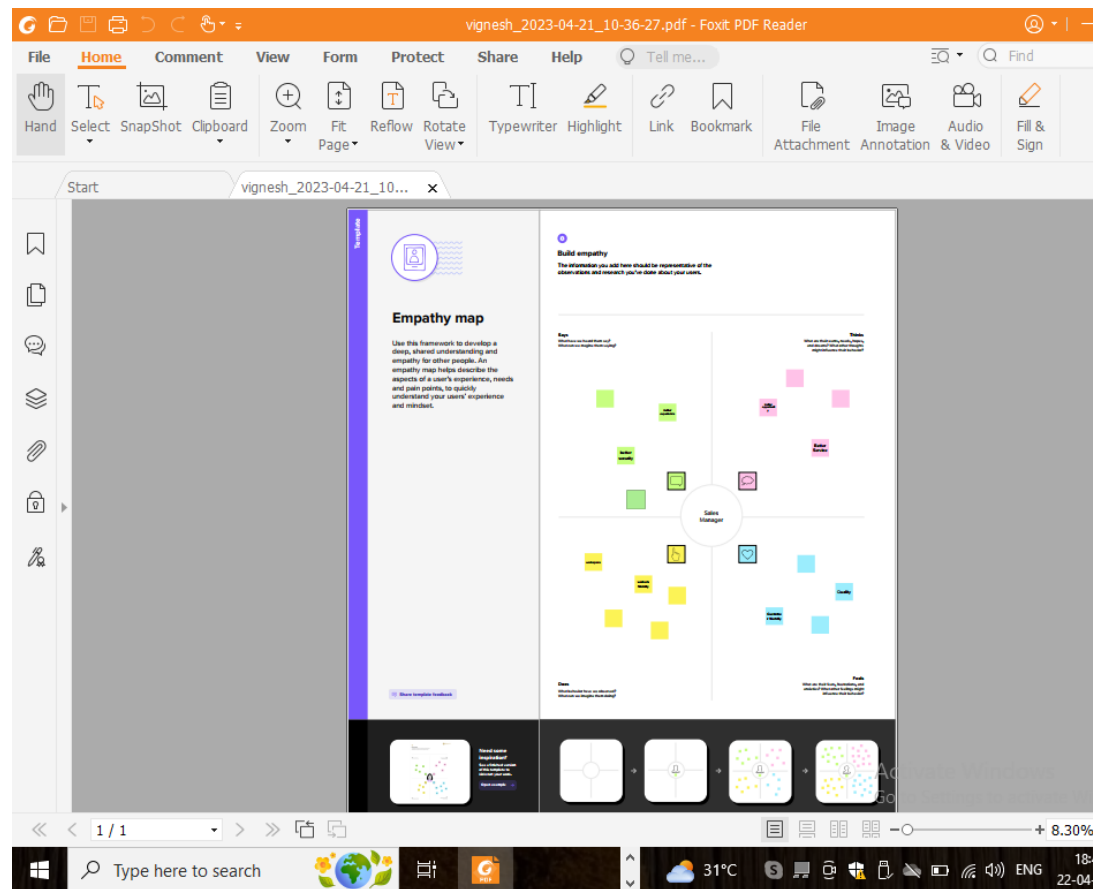
Salesforce property management enables the reality

Managers to keep track of crucial data about financial & properties incorporating associated cash flow, primary tenants, and occupancy rates.

2 Problem Definition & Design Thinking

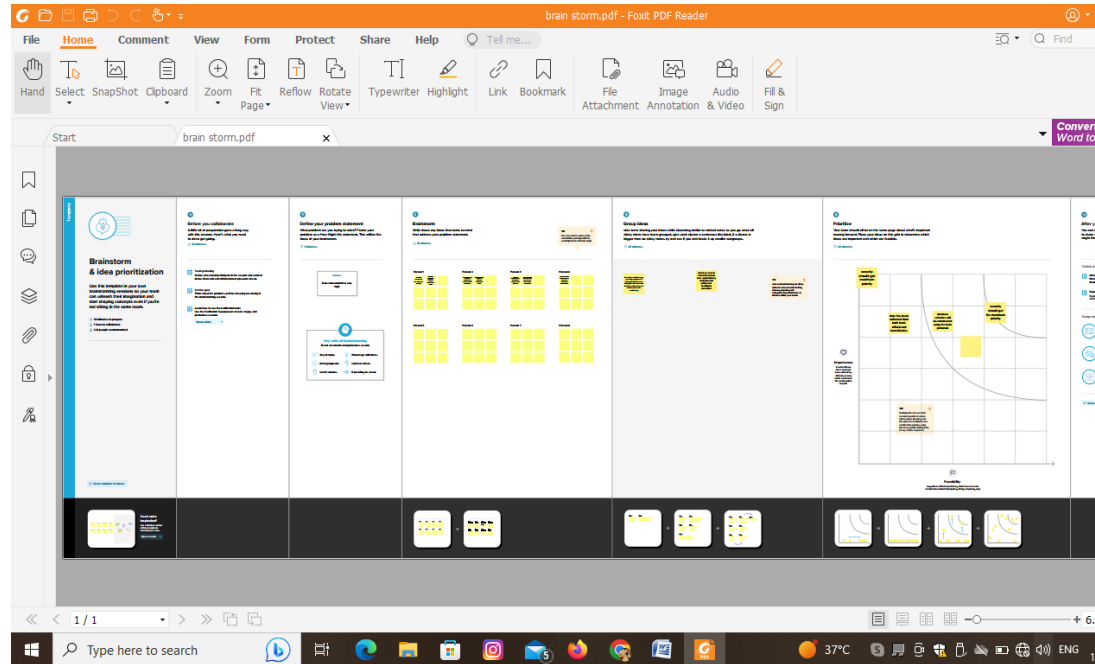
Empathy Map

Paste the empathy map screenshot



Ideation & Brainstorming Map

Paste the Ideation & brainstorming map screenshot



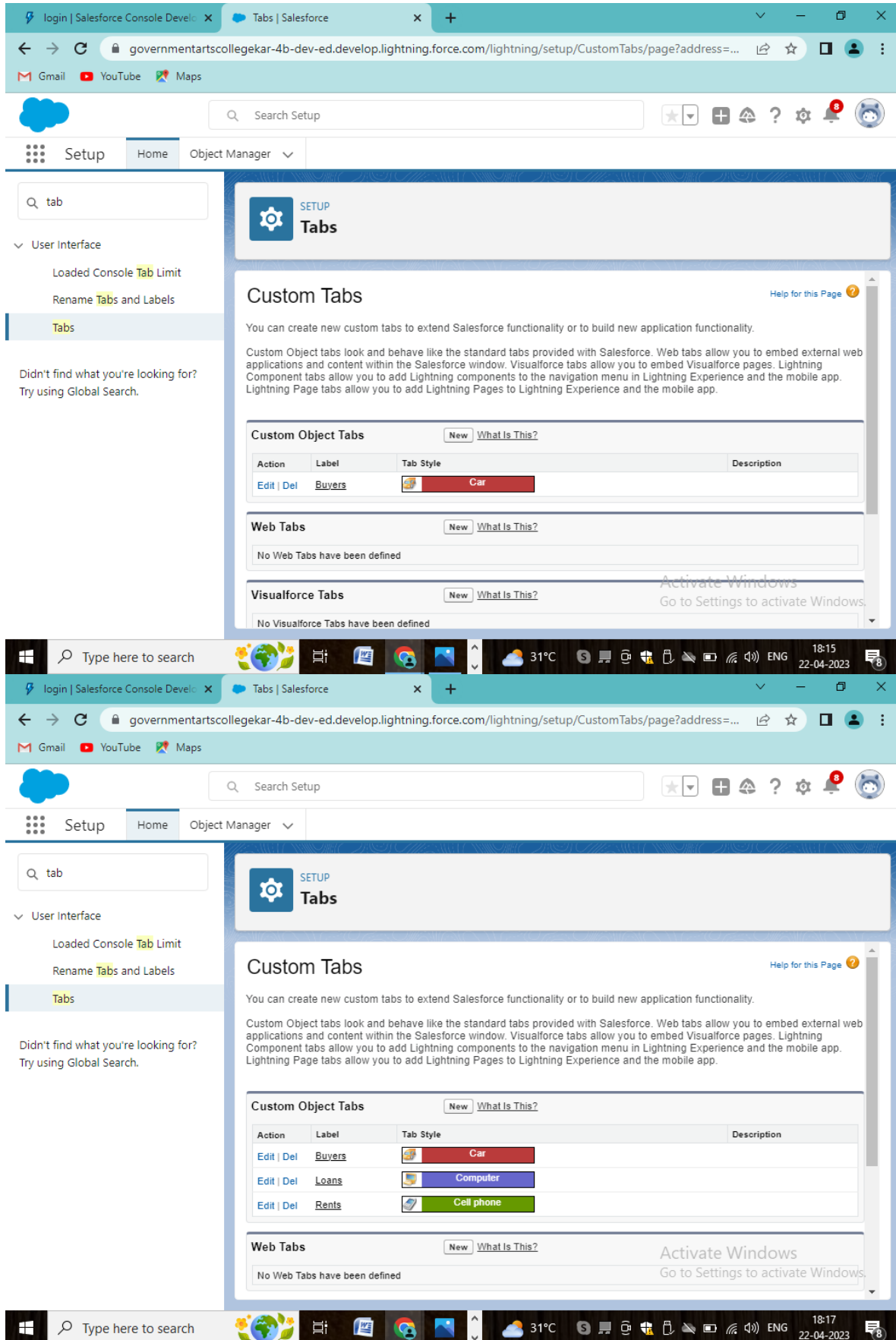
3 RESULT

Data Model:

Object name	Fields in the Object	
student	Field label	Data type
	buy	picklist
	Rent	text
Student	Field label	Data type
	loan	currency




Activity & Screenshot

Attach the screenshots of your project activity along with the description.



The screenshot displays the Salesforce Setup interface for Custom Tabs. The left sidebar shows the navigation menu with 'Setup' selected, and 'Custom Tabs' highlighted under the 'User Interface' section. The main content area is titled 'Custom Tabs' and provides an overview of how to create new custom tabs to extend Salesforce functionality.

Custom Object Tabs

Action	Label	Tab Style	Description
Edit Del	Buyers	 Car	
Edit Del	Loans	 Computer	
Edit Del	Rents	 Cell phone	

Web Tabs

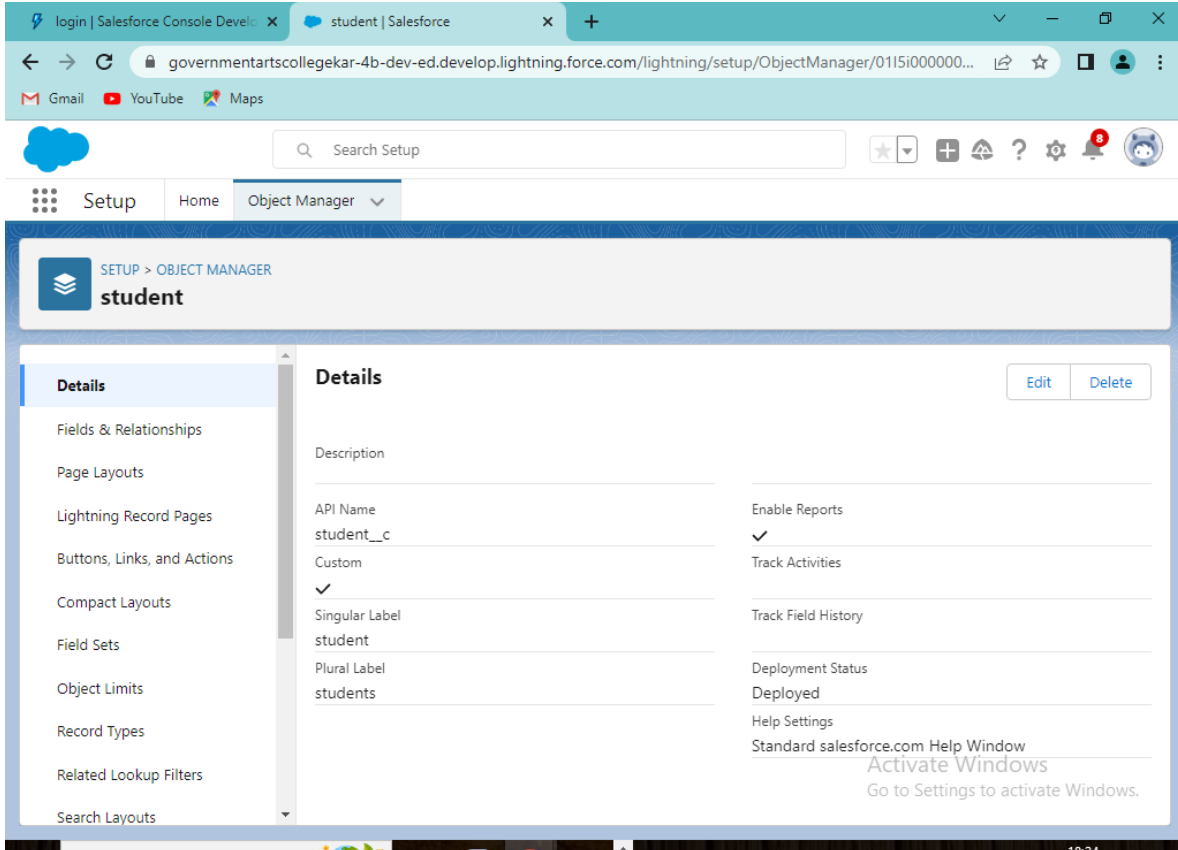
No Web Tabs have been defined

Visualforce Tabs

No Visualforce Tabs have been defined

The bottom portion of the image is a duplicate of the top portion, showing the same Salesforce Setup - Custom Tabs page.

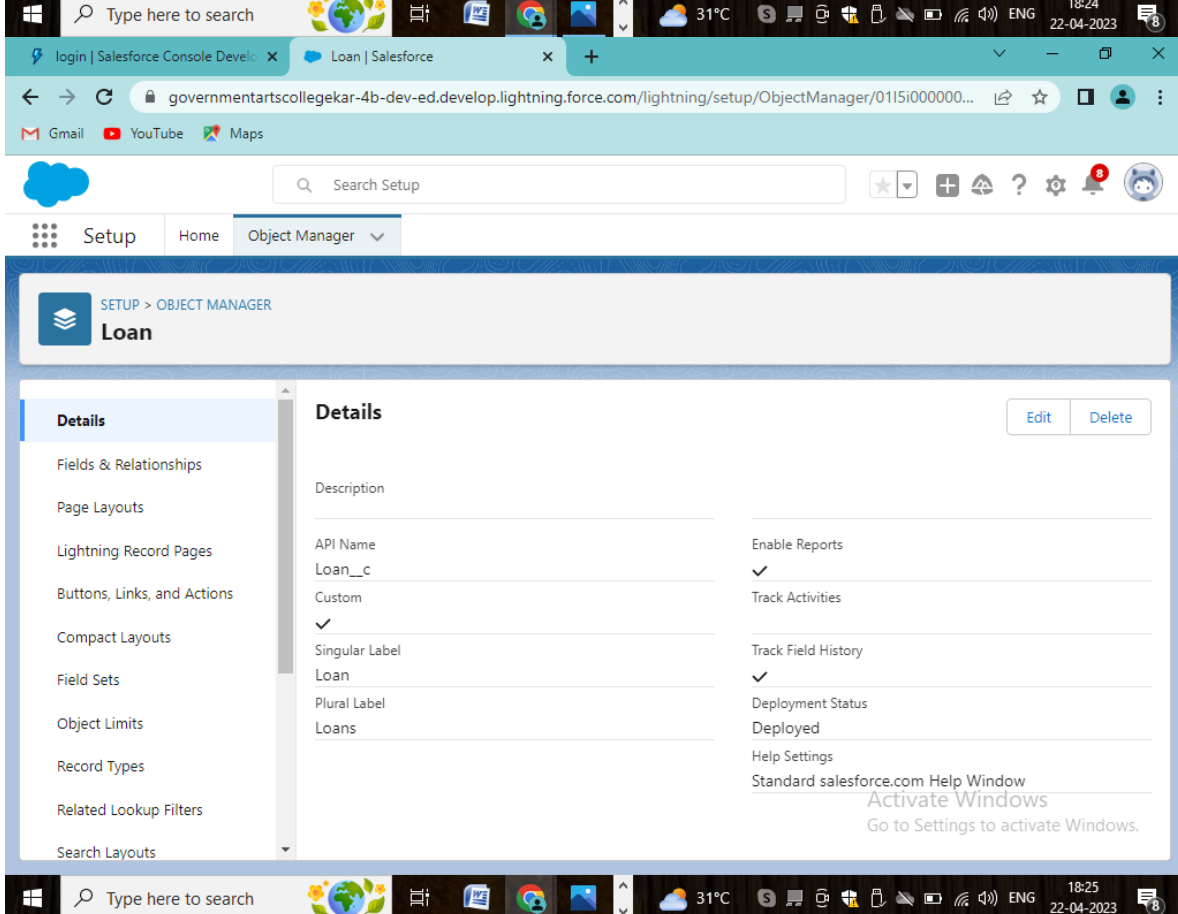
Project Report Template



The screenshot shows the Salesforce Setup page for the 'student' object manager. The browser address bar displays the URL: `governmentartscollegekar-4b-dev-ed.develop.lightning.force.com/lightning/setup/ObjectManager/0115i000000...`. The page header includes the 'student' logo and a search bar. The left sidebar lists navigation options: Details, Fields & Relationships, Page Layouts, Lightning Record Pages, Buttons, Links, and Actions, Compact Layouts, Field Sets, Object Limits, Record Types, Related Lookup Filters, and Search Layouts. The main content area, titled 'Details', shows the following configuration:

Field	Value
Description	
API Name	student__c
Custom	✓
Singular Label	student
Plural Label	students
Enable Reports	✓
Track Activities	
Track Field History	
Deployment Status	Deployed
Help Settings	Standard salesforce.com Help Window

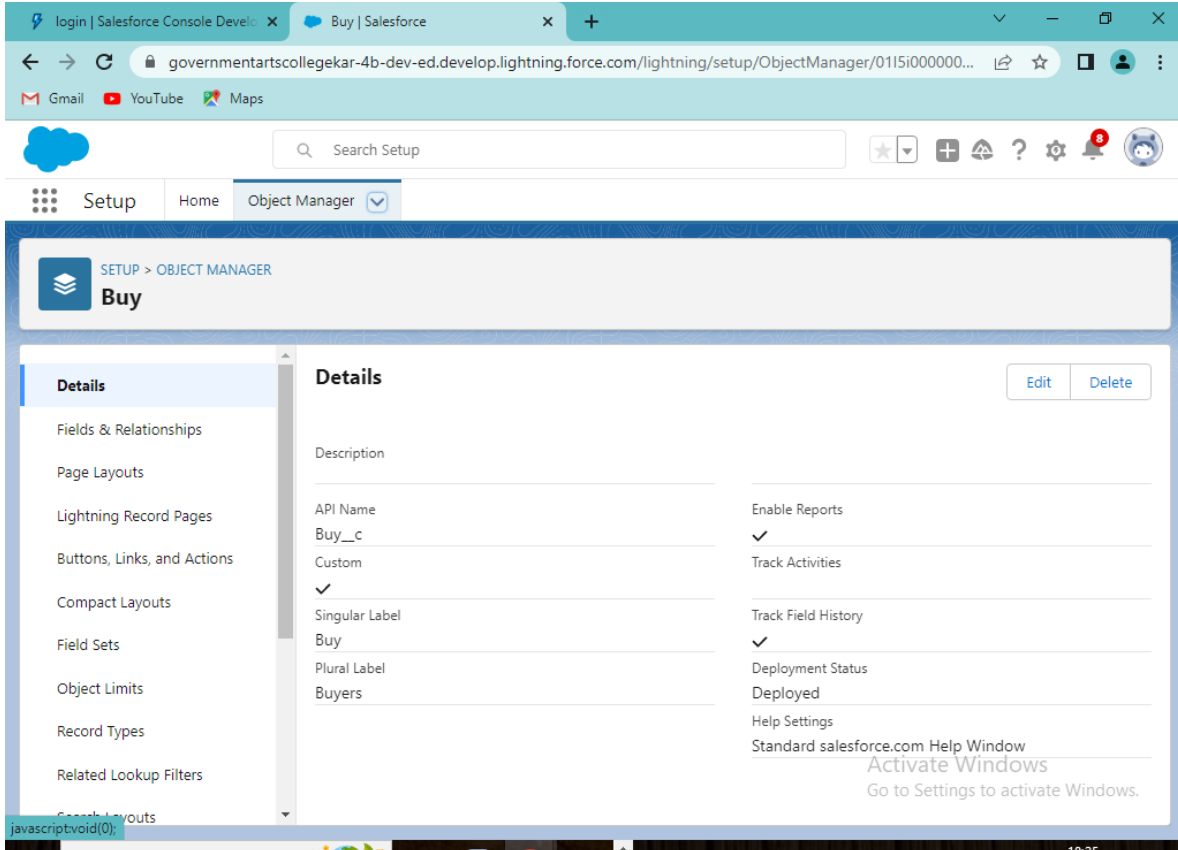
An 'Activate Windows' watermark is visible in the bottom right corner of the page.



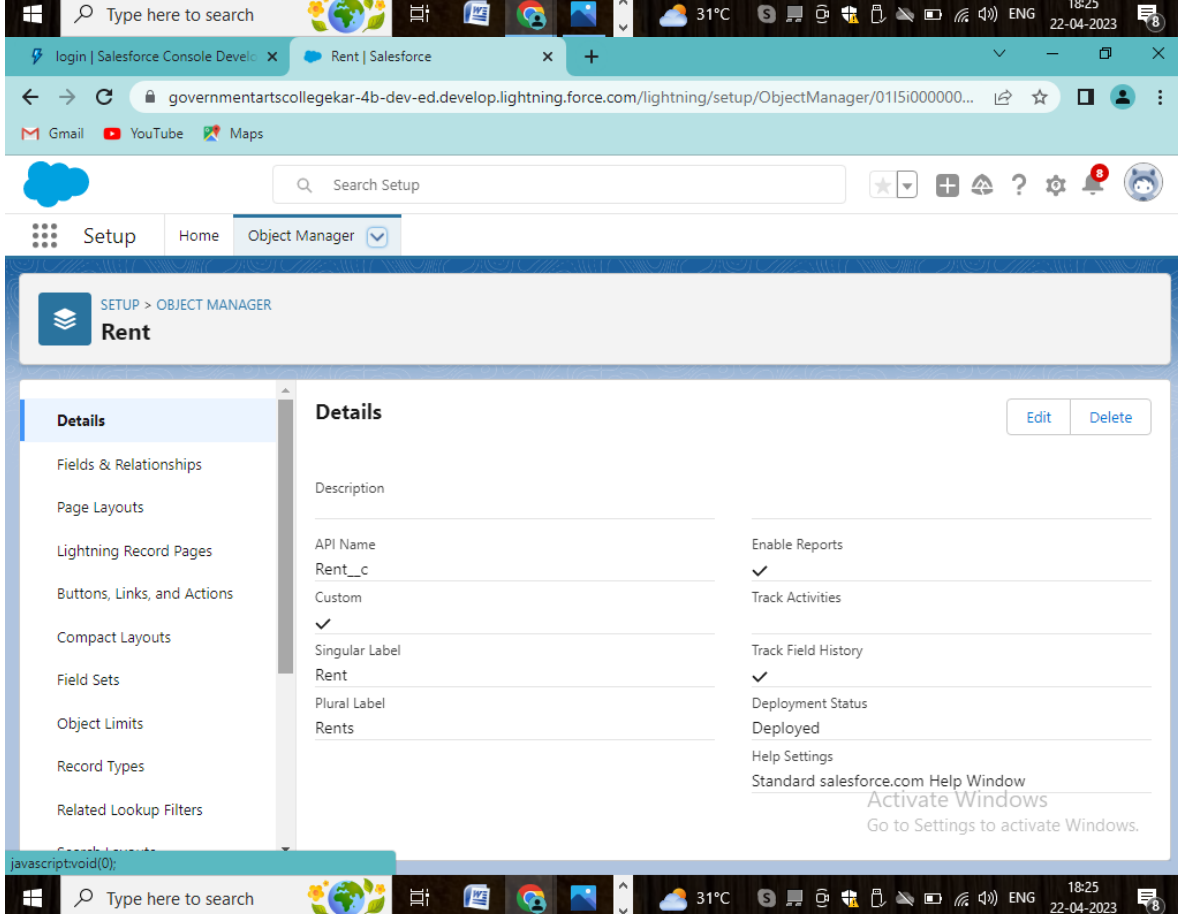
The screenshot shows the Salesforce Setup page for the 'Loan' object manager. The browser address bar displays the same URL. The page header includes the 'Loan' logo and a search bar. The left sidebar lists navigation options: Details, Fields & Relationships, Page Layouts, Lightning Record Pages, Buttons, Links, and Actions, Compact Layouts, Field Sets, Object Limits, Record Types, Related Lookup Filters, and Search Layouts. The main content area, titled 'Details', shows the following configuration:

Field	Value
Description	
API Name	Loan__c
Custom	✓
Singular Label	Loan
Plural Label	Loans
Enable Reports	✓
Track Activities	
Track Field History	✓
Deployment Status	Deployed
Help Settings	Standard salesforce.com Help Window

An 'Activate Windows' watermark is visible in the bottom right corner of the page.



The screenshot shows the Salesforce Setup page for the 'Buy' object manager. The left sidebar lists various configuration options: Details, Fields & Relationships, Page Layouts, Lightning Record Pages, Buttons, Links, and Actions, Compact Layouts, Field Sets, Object Limits, Record Types, and Related Lookup Filters. The main content area displays the 'Details' for the 'Buy' object, including fields like API Name (Buy__c), Singular Label (Buy), and Plural Label (Buyers). It also shows settings for Enable Reports, Track Activities, Track Field History, Deployment Status (Deployed), and Help Settings. A watermark 'Activate Windows' is visible in the bottom right corner.



The screenshot shows the Salesforce Setup page for the 'Rent' object manager. The left sidebar lists various configuration options: Details, Fields & Relationships, Page Layouts, Lightning Record Pages, Buttons, Links, and Actions, Compact Layouts, Field Sets, Object Limits, Record Types, and Related Lookup Filters. The main content area displays the 'Details' for the 'Rent' object, including fields like API Name (Rent__c), Singular Label (Rent), and Plural Label (Rents). It also shows settings for Enable Reports, Track Activities, Track Field History, Deployment Status (Deployed), and Help Settings. A watermark 'Activate Windows' is visible in the bottom right corner.

Project Report Template

Team Lead - <https://trailblazer.me/id/appa31>

Team Member 1 -

<https://trailblazer.me/id/arasan11>

Team Member 2 –

<https://trailblazer.me/id/vvasanth32>

Team Member 3 –

<https://trailblazer.me/id/aananth57>

5 ADVANTAGES & DISADVANTAGE

Advantages:

Improved visibility in property portfolios and cataloging of property units, and leases extension.

Disadvantages:

Lack of specialists that have a deep understanding of property management business and its priorities.

6 APPLICATIONS

Property Management using salesforce is very useful.

7 CONCLUSION

It is very crucial for all the hotels. Especially oper pms constitutes the most appropriayte for all the software for Hilton Athens.

8 FUTURE SCOPE

It is used to develop the apps to create application which is very useful to all.