

Annual Sales Report

Cost Price

13.1M

Margin

21.4M

Turnover

34.5M

Order Date

All



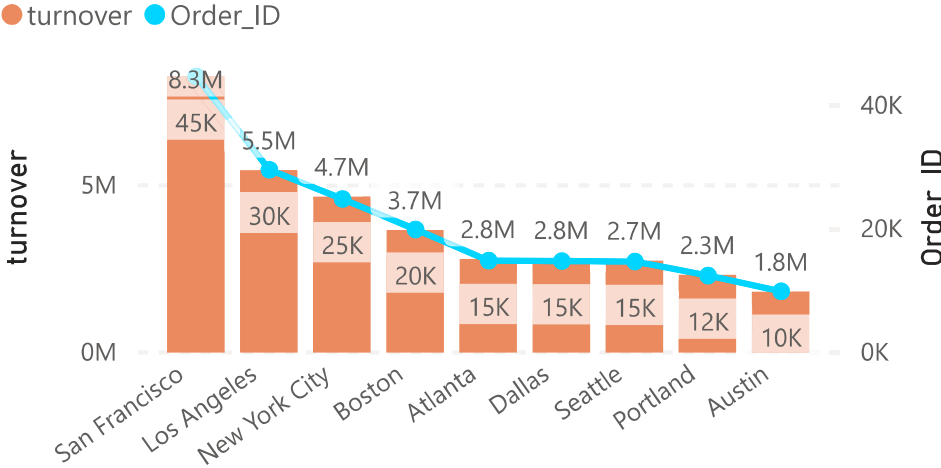
Order City

All

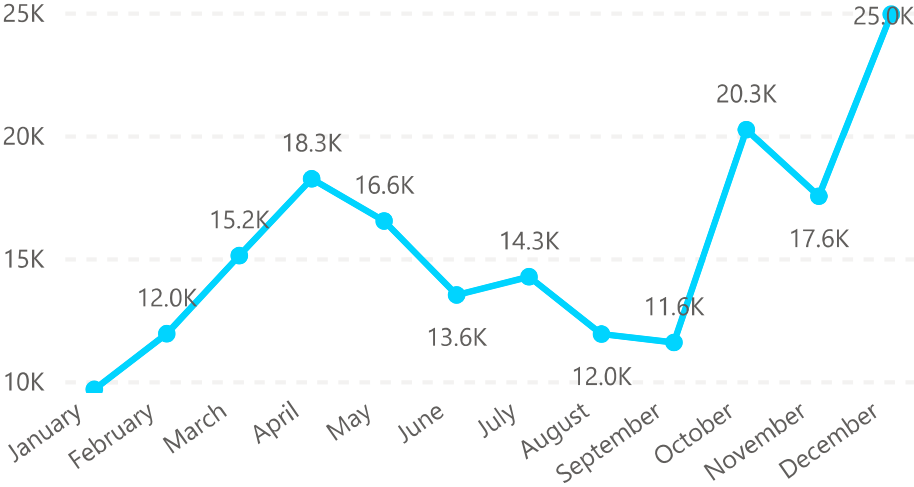


Product_Category	Cost Price	margin	turnover
TV	477,081.00	968,619.00	1,445,700.00
Others	676,003.32	943,651.32	1,619,654.63
Headphone	2,322,969.43	1,618,224.43	3,941,193.86
Monitor	2,612,188.92	3,765,039.86	6,377,228.78
Phone	2,950,431.00	5,990,269.00	8,940,700.00
Laptop	4,015,294.37	8,152,264.33	12,167,558.70
Total	13,053,968.04	21,438,067.93	34,492,035.97

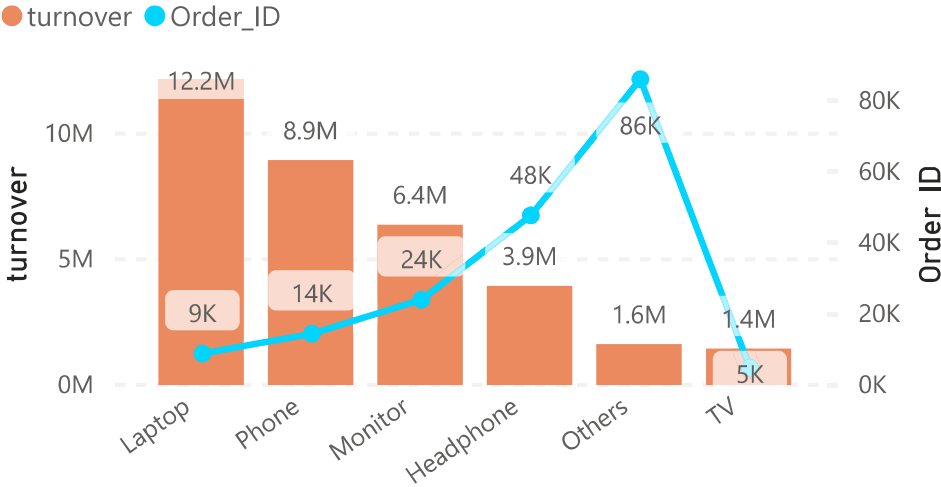
Turnover and Number of Order by City



Number of Order by Month



Turnover and Number of Order by Product_Category



Turnover by Month

