

For Second\_page Use Ctrl+Click

Second\_Page

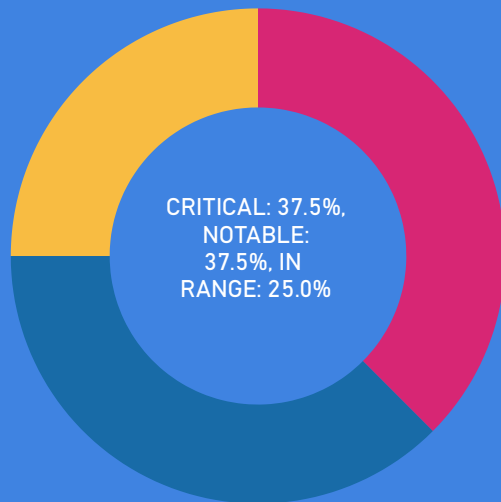
CHICAGO  
DENVER

NEW YORK

LOS ANGELES

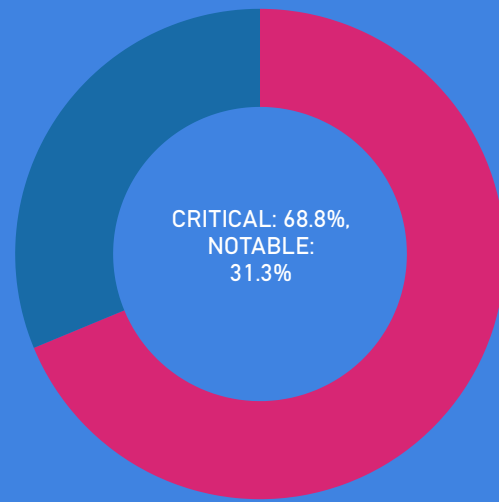
NEW YORK

CHICAGO



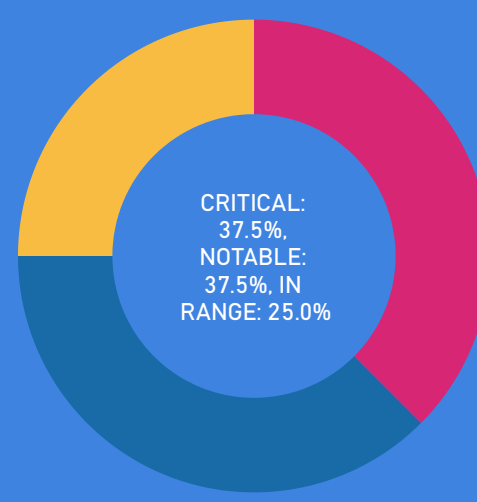
CRITICAL NOTABLE IN RANGE

NEW YORK



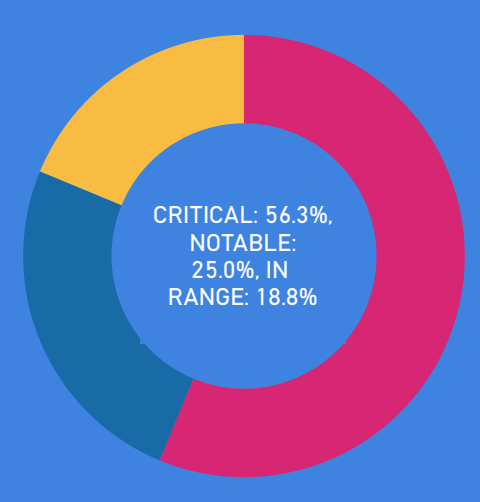
CRITICAL NOTABLE

CHICAGO



CRITICAL NOTABLE IN RANGE

DENVER



CRITICAL NOTABLE IN RANGE

First\_Page

LOCATION	1	2	3	4	5	6	7	9	11	Total
<div><div></div>BARCELONA</div>		2.5%				7.5%				2.5%
<div><div></div>BRISTOL</div>	1.3%	2.5%			6.3%					1.3%
<div><div></div>CHICAGO</div>				5.0%		7.5%				5.0%
<div><div></div>DENVER</div>			3.8%	5.0%				11.3%		11.3%
<div><div></div>LOS ANGELES</div>			3.8%			7.5%	8.8%			3.8%
<div><div></div>NEW YORK</div>					6.3%				13.8%	13.8%
Total	1.3%	2.5%	3.8%	5.0%	6.3%	7.5%	8.8%	11.3%	13.8%	1.3%

DATE

01-01-2023



01-01-2023



Health Status Count by Year, Quarter, Month, Day and State

State CRITICAL IN RANGE NOTABLE

