



Overall



Vehicle Type



Revenue



Cancellation



Ratings

Date

01-07-2024

30-07-2024

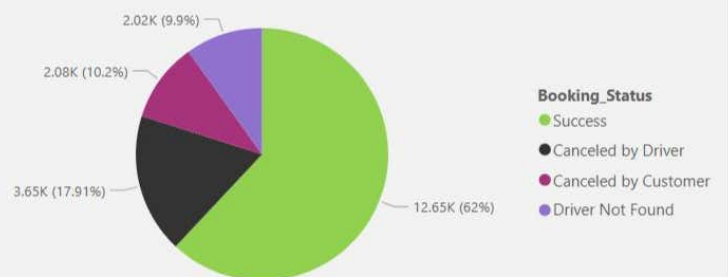
Total Bookings

20407

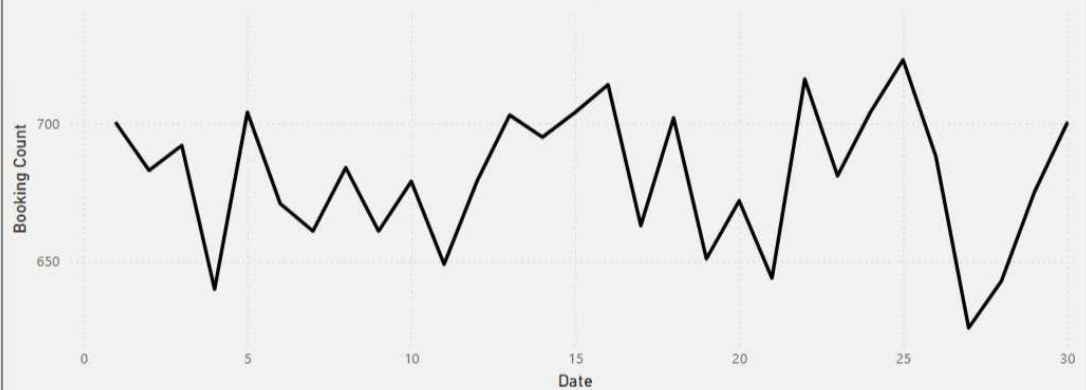
Total Booking Value

7M

Booking Status Breakdown



Ride Volume Over Time





OLA



Overall



Vehicle Type



Revenue



Cancellation



Ratings

01-07-2024

29-07-2024

Vehicle Type	Total Booking Value	Success Booking Value	Avg. Distance Travelled	Total Distance Travelled
 Prime Sedan	1.60M	1.01M	24.13	42.9K
 Prime SUV	1.52M	932K	25.12	43.5K
 Prime Plus	1.50M	905K	24.64	40.1K
 Mini	1.53M	946K	25.00	43.6K
 Auto	1.54M	961K	10.01	17.6K
 Bike	1.53M	942K	25.60	45.5K
 E-Bike	1.56M	953K	25.16	45.3K



OLA



Overall



Vehicle Type



Revenue



Cancellation



Ratings

Revenue by Payment Method



Date

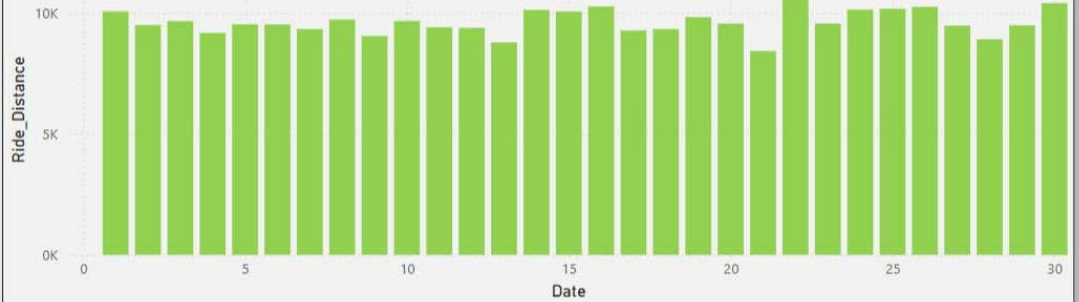
01-07-2024

30-07-2024

Top 5 Customers

Customer_ID	Sum of Booking_Value
CID836942	3757
CID749265	3429
CID185837	3313
CID353074	3269
CID307511	3242
Total	17010

Ride Distance Distribution Per Day





Overall



Vehicle Type



Revenue



Cancellation



Ratings

Date

01-07-2024

30-07-2024

Total Bookings

20407

Succeeded Bookings

12652

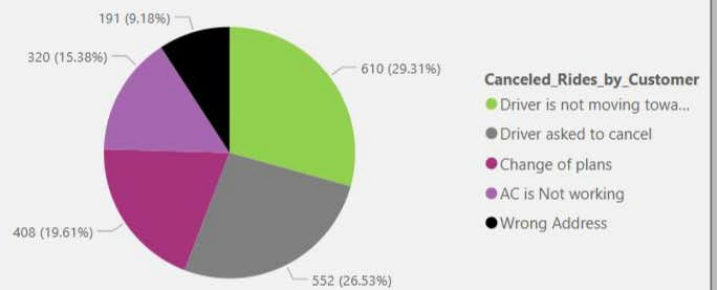
Cancelled Bookings

5735

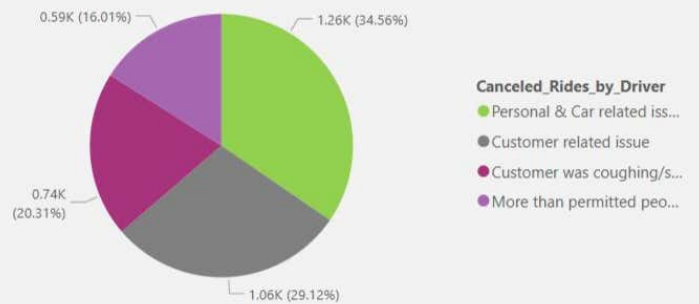
Cancellation Rate

28.10%

Cancelled Rides Reasons Customers



Cancelled Rides Reasons Drivers





Overall



Vehicle Type



Revenue



Cancellation



Ratings

Date

01-07-2024

30-07-2024

Driver Ratings

Prime Sedan	Prime SUV	Prime Plus	Mini	Auto	Bike	E-Bike
4.00	4.00	4.01	3.99	3.99	3.99	4.00

Customer Ratings

Prime Sedan	Prime SUV	Prime Plus	Mini	Auto	Bike	E-Bike
3.99	3.98	4.00	4.02	4.00	3.98	3.98