

# Cucumber Report

Apr 30, 2024, 5:13:14 PM

Start : Apr 30, 5:13:12.309 PM

End : Apr 30, 5:13:12.594 PM

Duration : 0.285 s

Features

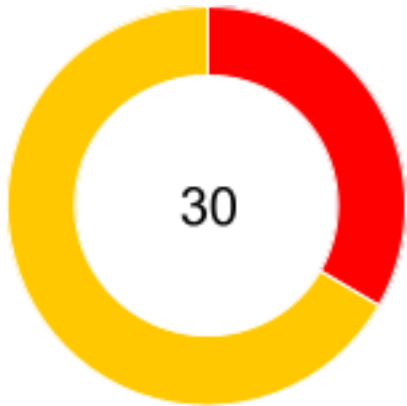
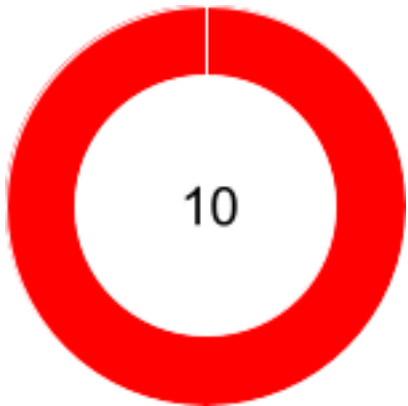
Scenarios

Steps

PASSED - 0  
FAILED - 1  
SKIPPED - 0

PASSED - 0  
FAILED - 10  
SKIPPED - 0

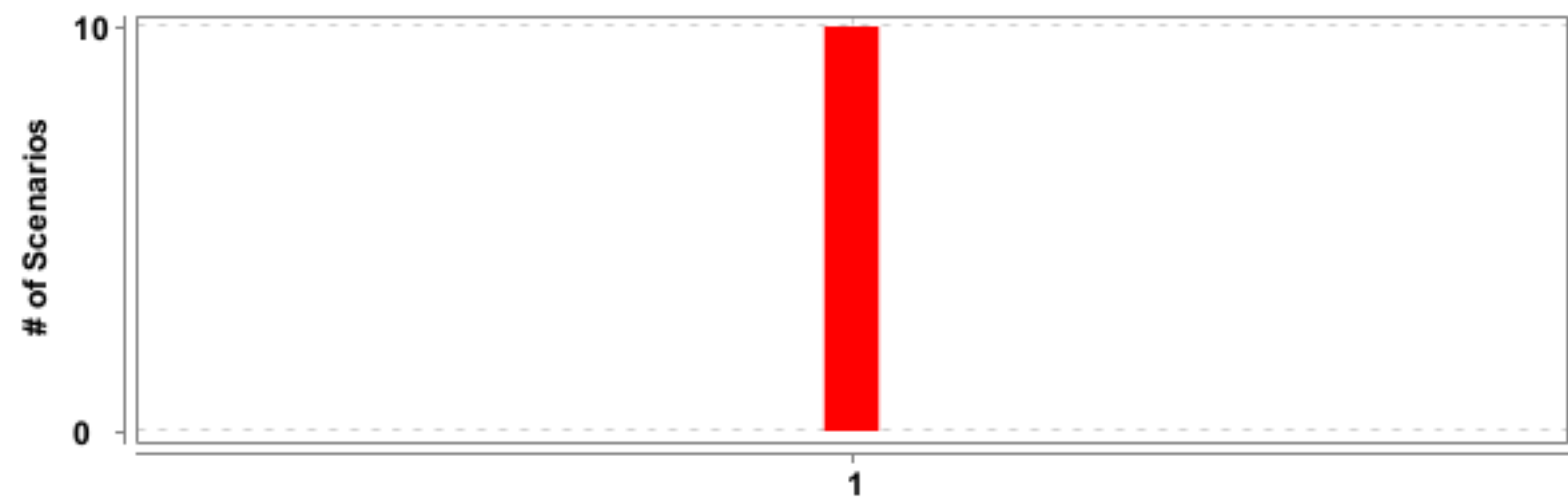
PASSED - 0  
FAILED - 10  
SKIPPED - 20



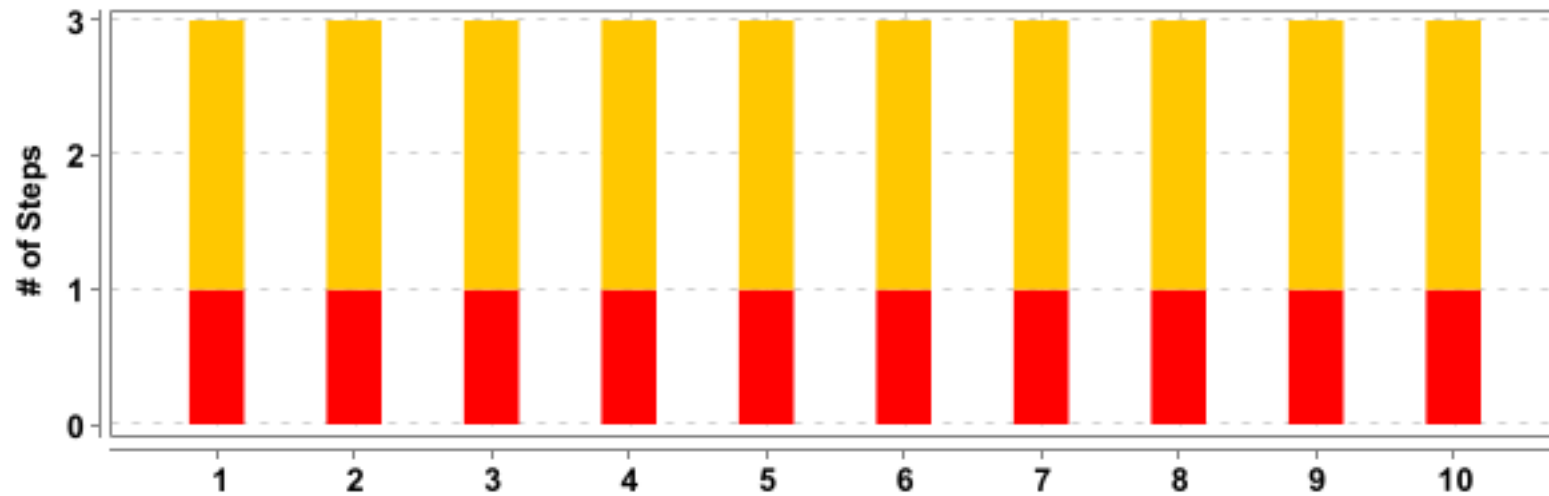
Feature		Scenario				Step			
Name	Duration	T	P	F	S	T	P	F	S
<u>Admin Validating Batch Page</u>	0.285 s	10	0	10	0	30	0	10	20

#	Feature Name	Scenario Name
1	<u>Admin Validating Batch Page</u>	<u>Validate data rows of delete icon</u>
2		<u>Validate data table headers in the Batch Page</u>
3		<u>Validate landing in Batch page</u>
4		<u>Validate pagination in the Batch Page</u>
5		<u>Validate data rows of edit icon</u>
6		<u>Validate header in the Batch Page</u>
7		<u>Validate data rows of checkbox</u>
8		<u>Validate "+ A New batch" in Batch Page</u>
9		<u>Validate Delete button in Batch Page</u>
10		<u>Validate pop up for adding batch</u>

<b>TAG</b>	<b>Scenario</b>				<b>Feature</b>			
<b>Name</b>	<b>T</b>	<b>P</b>	<b>F</b>	<b>S</b>	<b>T</b>	<b>P</b>	<b>F</b>	<b>S</b>
@BatchPage	10	0	10	0	1	0	1	0
@BatchPage-09	1	0	1	0	1	0	1	0
@BatchPage-04	1	0	1	0	1	0	1	0
@BatchPage-01	1	0	1	0	1	0	1	0
@BatchPage-03	1	0	1	0	1	0	1	0
@BatchPage-08	1	0	1	0	1	0	1	0
@BatchPage-02	1	0	1	0	1	0	1	0
@BatchPage-07	1	0	1	0	1	0	1	0
@BatchPage-06	1	0	1	0	1	0	1	0
@BatchPage-05	1	0	1	0	1	0	1	0
@BatchPage-10	1	0	1	0	1	0	1	0


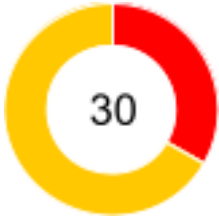


#	Feature Name	T	P	F	S	Duration
1	<u>Admin Validating Batch Page</u>	10	0	10	0	0.285 s

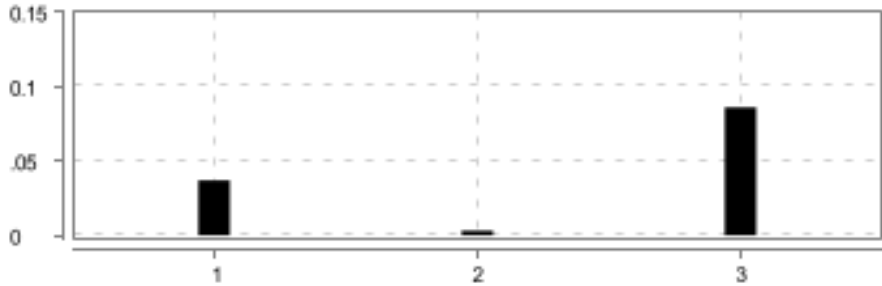



#	Feature Name	Scenario Name	T	P	F	S	Duration
1	<u>Admin Validating Batch Page</u>	<u>Validate data rows of delete icon</u>	3	0	1	2	0.279 s
2		<u>Validate data table headers in the Batch Page</u>	3	0	1	2	0.091 s
3		<u>Validate landing in Batch page</u>	3	0	1	2	0.214 s
4		<u>Validate pagination in the Batch Page</u>	3	0	1	2	0.216 s
5		<u>Validate data rows of edit icon</u>	3	0	1	2	0.035 s
6		<u>Validate header in the Batch Page</u>	3	0	1	2	0.010 s
7		<u>Validate data rows of checkbox</u>	3	0	1	2	0.156 s
8		<u>Validate "+ A New batch" in Batch Page</u>	3	0	1	2	0.083 s
9		<u>Validate Delete button in Batch Page</u>	3	0	1	2	0.048 s
10		<u>Validate pop up for adding batch</u>	3	0	1	2	0.007 s

## Admin Validating Batch Page

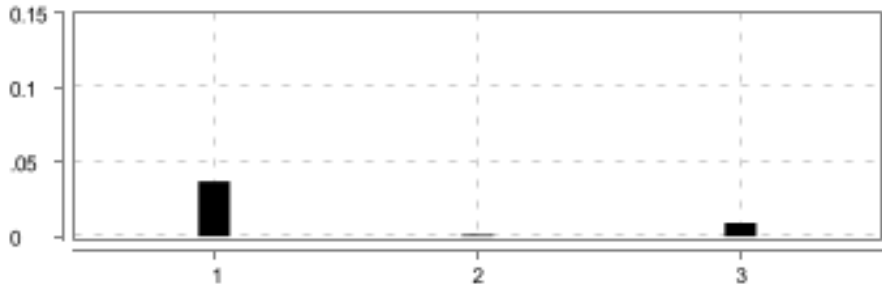

<b>FAILED</b>	DURATION - 0.285 s	Scenarios Total - 10 Pass - 0 Fail - 10 Skip - 0		Steps Total - 30 Pass - 0 Fail - 10 Skip - 20	
/ 5:13:12.309 PM // 5:13:12.594 PM /					

## Validate data rows of delete icon

<b>FAILED</b>	DURATION - 0.279 s		Steps Total - 3 Pass - 0 Fail - 1 Skip - 2	
/ 5:13:12.315 PM // 5:13:12.594 PM /				
Admin Validating Batch Page				
@BatchPage @BatchPage-09				

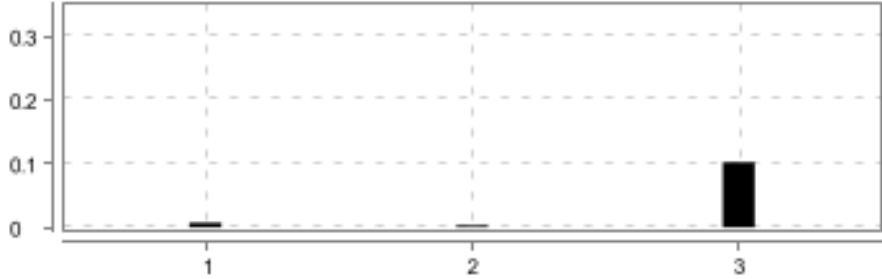
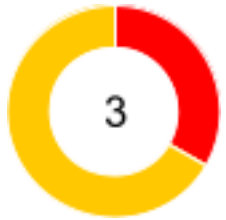
#	Step / Hook Details	Status	Duration
1	Given Admin is on dashboard page after Login	FAILED	0.037 s
	Step undefined		
2	When Admin clicks "Batch" from navigation bar	SKIPPED	0.003 s
3	Then Each row in the data table should have a delete icon that is enabled	SKIPPED	0.086 s

## Validate data table headers in the Batch Page

<b>FAILED</b>	DURATION - 0.091 s		Steps Total - 3 Pass - 0 Fail - 1 Skip - 2	
/ 5:13:12.326 PM // 5:13:12.417 PM /				
Admin Validating Batch Page				
@BatchPage @BatchPage-04				

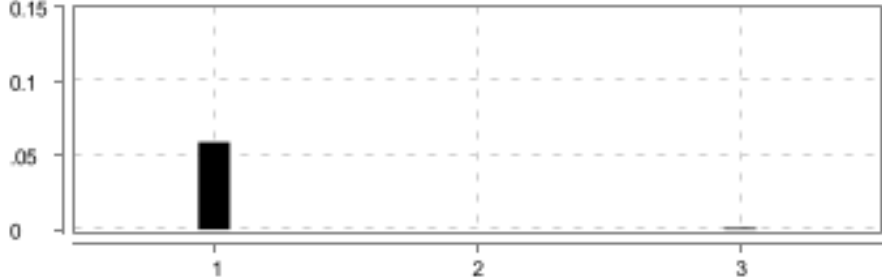

#	Step / Hook Details	Status	Duration
1	Given Admin is on dashboard page after Login <i>Step undefined</i>	FAILED	0.037 s
2	When Admin clicks "Batch" from navigation bar	SKIPPED	0.001 s
3	Then Admin Should see the data table with headers Batch name, Batch Description, Batch Status, No. of classes, Program Name, EditDelete	SKIPPED	0.009 s

### Validate landing in Batch page

FAILED	DURATION - 0.214 s		Steps Total - 3 Pass - 0 Fail - 1 Skip - 2	
/ 5:13:12.349 PM // 5:13:12.563 PM /				
Admin Validating Batch Page				
@BatchPage @BatchPage-01				

#	Step / Hook Details	Status	Duration
1	Given Admin is on dashboard page after Login <i>Step undefined</i>	FAILED	0.007 s
2	When Admin clicks "Batch" from navigation bar	SKIPPED	0.003 s
3	Then Admin should see the "Manage Batch" in the URL	SKIPPED	0.102 s

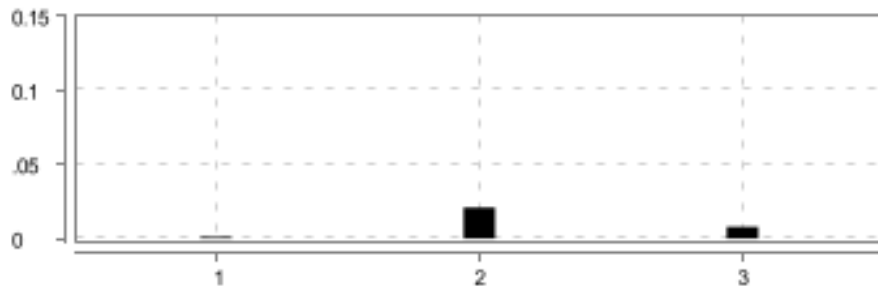
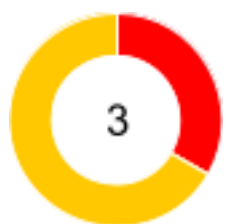
### Validate pagination in the Batch Page

FAILED	DURATION - 0.216 s		Steps Total - 3 Pass - 0 Fail - 1 Skip - 2	
/ 5:13:12.366 PM // 5:13:12.582 PM /				
Admin Validating Batch Page				
@BatchPage @BatchPage-03				



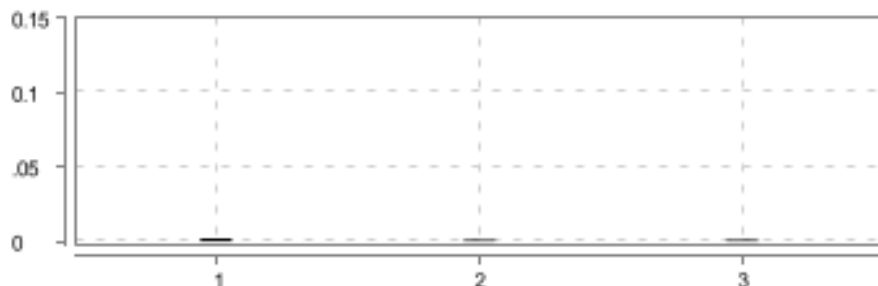
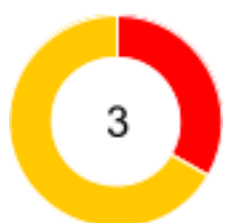
#	Step / Hook Details	Status	Duration
1	Given Admin is on dashboard page after Login Step undefined	FAILED	0.059 s
2	When Admin clicks "Batch" from navigation bar	SKIPPED	0.000 s
3	Then Admin should see the pagination controls under the data table	SKIPPED	0.001 s

### Validate data rows of edit icon

FAILED	DURATION - 0.035 s		Steps Total - 3 Pass - 0 Fail - 1 Skip - 2	
/ 5:13:12.370 PM // 5:13:12.405 PM /				
Admin Validating Batch Page				
@BatchPage @BatchPage-08				

#	Step / Hook Details	Status	Duration
1	Given Admin is on dashboard page after Login Step undefined	FAILED	0.001 s
2	When Admin clicks "Batch" from navigation bar	SKIPPED	0.021 s
3	Then Each row in the data table should have a edit icon that is enabled	SKIPPED	0.008 s

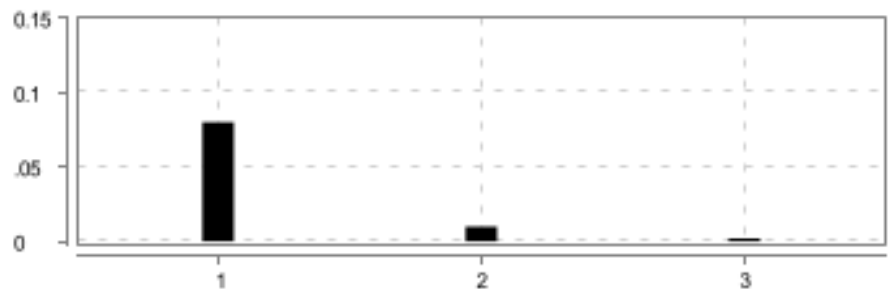
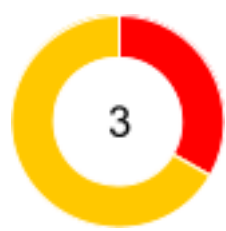
### Validate header in the Batch Page

FAILED	DURATION - 0.010 s		Steps Total - 3 Pass - 0 Fail - 1 Skip - 2	
/ 5:13:12.382 PM // 5:13:12.392 PM /				
Admin Validating Batch Page				
@BatchPage @BatchPage-02				

#	Step / Hook Details	Status	Duration
1	Given Admin is on dashboard page after Login Step undefined	FAILED	0.002 s

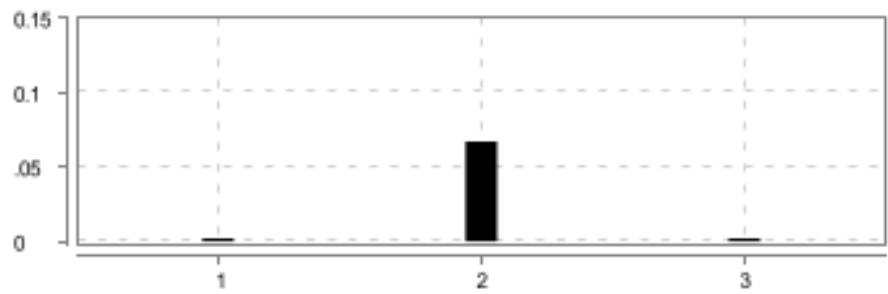
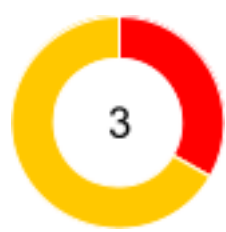
#	Step / Hook Details	Status	Duration
2	When Admin clicks "Batch" from navigation bar	SKIPPED	0.001 s
3	Then Admin should see the "Manage Batch" in the header	SKIPPED	0.001 s

### Validate data rows of checkbox

<div>FAILED</div> <div>DURATION - 0.156 s</div>		<div></div>	<div>Steps</div> <div>Total - 3</div> <div>Pass - 0</div> <div>Fail - 1</div> <div>Skip - 2</div>	<div></div>
<div>/ 5:13:12.403 PM // 5:13:12.559 PM /</div>				
<div>Admin Validating Batch Page</div>				
<div>@BatchPage @BatchPage-07</div>				

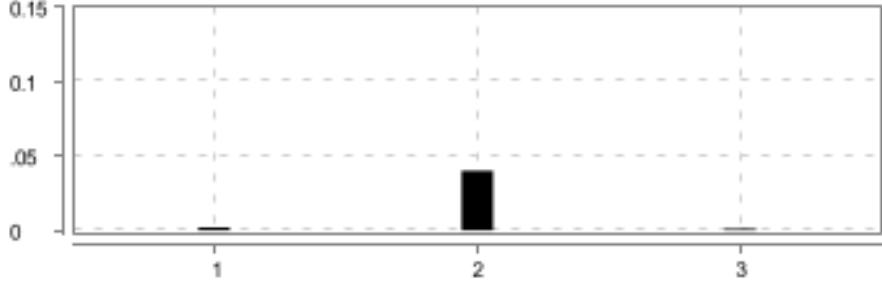

#	Step / Hook Details	Status	Duration
1	Given Admin is on dashboard page after Login	FAILED	0.080 s
	Step undefined		
2	When Admin clicks "Batch" from navigation bar	SKIPPED	0.010 s
3	Then Each row in the data table should have a checkbox	SKIPPED	0.002 s

### Validate "+ A New batch" in Batch Page

<div>FAILED</div> <div>DURATION - 0.083 s</div>		<div></div>	<div>Steps</div> <div>Total - 3</div> <div>Pass - 0</div> <div>Fail - 1</div> <div>Skip - 2</div>	<div></div>
/ 5:13:12.410 PM // 5:13:12.493 PM /				
Admin Validating Batch Page				
@BatchPage @BatchPage-06				

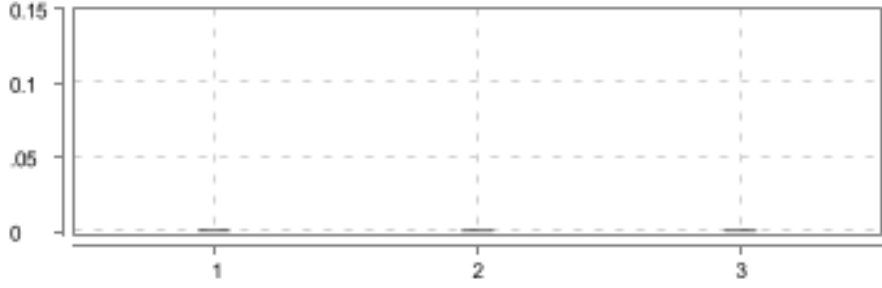

#	Step / Hook Details	Status	Duration
1	Given Admin is on dashboard page after Login	FAILED	0.002 s
	Step undefined		
2	When Admin clicks "Batch" from navigation bar	SKIPPED	0.067 s
3	Then Admin should be able to see the "+ A New batch" button	SKIPPED	0.002 s

### Validate Delete button in Batch Page

<b>FAILED</b>	<b>DURATION - 0.048 s</b>		<b>Steps</b> Total - 3 Pass - 0 Fail - 1 Skip - 2	
/ 5:13:12.421 PM // 5:13:12.469 PM /				
Admin Validating Batch Page				
@BatchPage @BatchPage-05				

#	Step / Hook Details	Status	Duration
1	Given Admin is on dashboard page after Login	FAILED	0.002 s
	Step undefined		
2	When Admin clicks "Batch" from navigation bar	SKIPPED	0.040 s
3	Then Admin should be able to see the "Delete" icon button that is disabled	SKIPPED	0.001 s

### Validate pop up for adding batch

<b>FAILED</b>	<b>DURATION - 0.007 s</b>		<b>Steps</b> Total - 3 Pass - 0 Fail - 1 Skip - 2	
/ 5:13:12.585 PM // 5:13:12.592 PM /				
Admin Validating Batch Page				
@BatchPage @BatchPage-10				

#	Step / Hook Details	Status	Duration
1	Given Admin is on batch page after Login	FAILED	0.001 s
	Step undefined		
2	When Admin clicks "+ A New Batch" button	SKIPPED	0.001 s
3	Then A new pop up with Batch details appears	SKIPPED	0.001 s