

Cucumber Report

Apr 26, 2024, 1:21:07 PM

Start : Apr 26, 1:19:30.470 PM

End : Apr 26, 1:20:56.709 PM

Duration : 1 m 26.239 s

Features

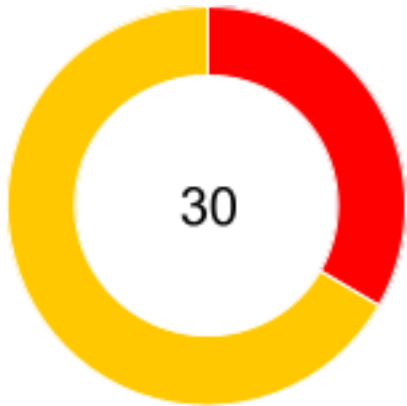
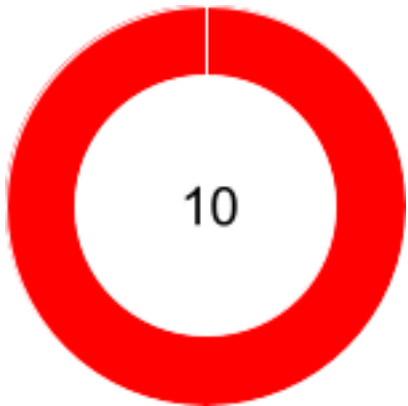
Scenarios

Steps

PASSED - 0
FAILED - 1
SKIPPED - 0

PASSED - 0
FAILED - 10
SKIPPED - 0

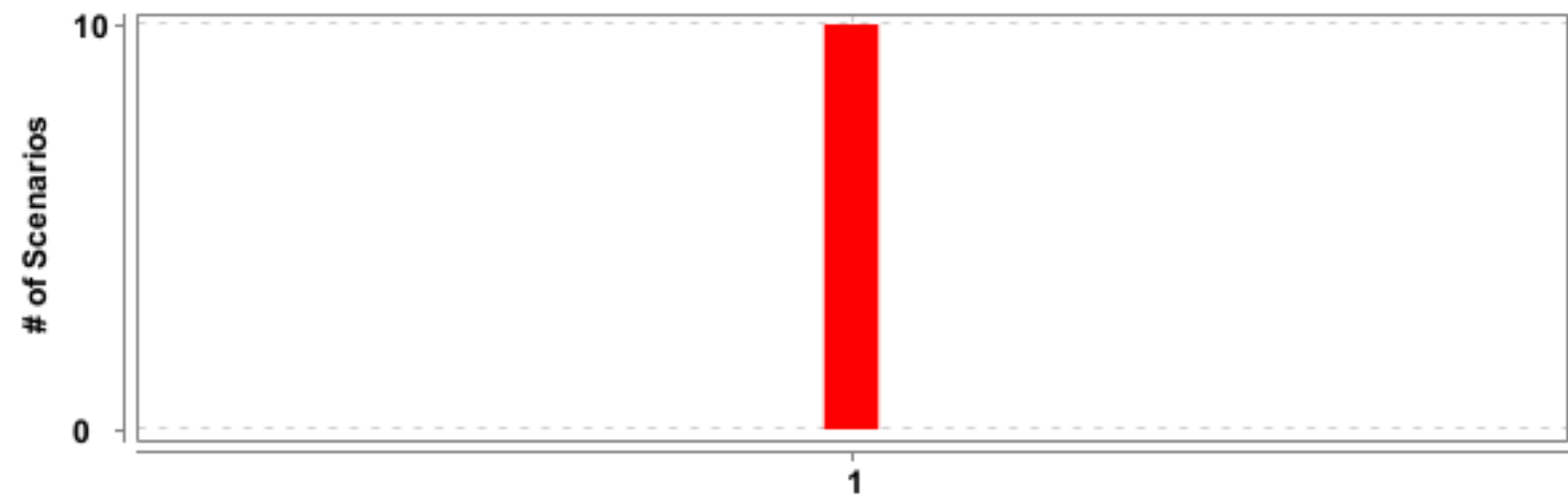
PASSED - 0
FAILED - 10
SKIPPED - 20



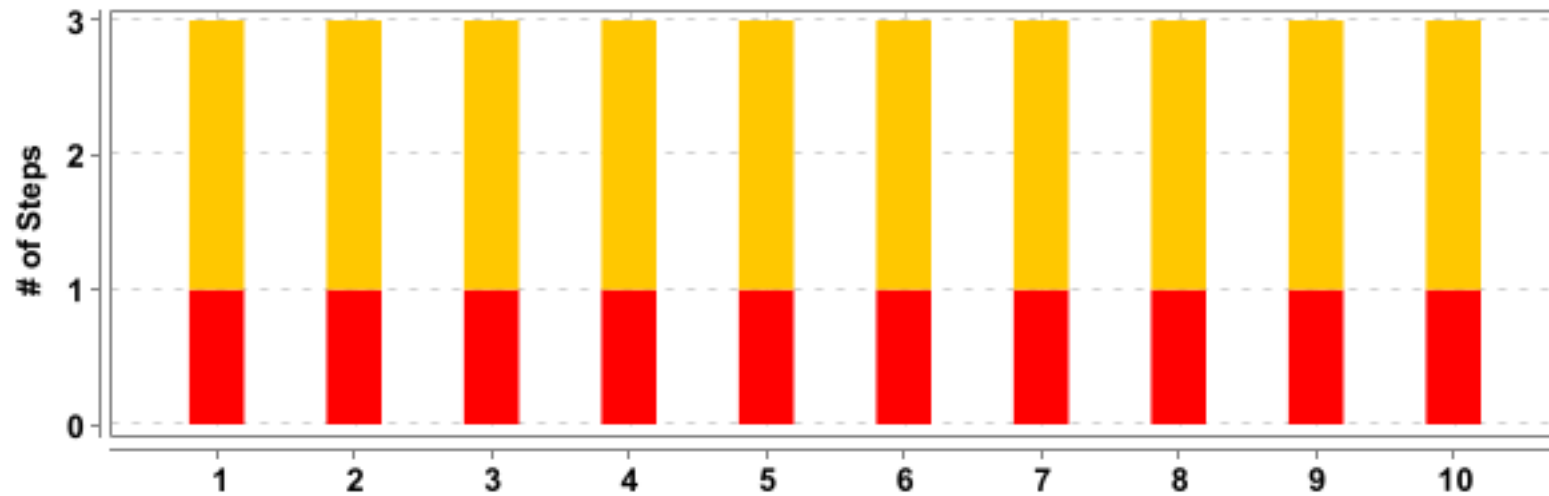
Feature		Scenario				Step			
Name	Duration	T	P	F	S	T	P	F	S
<u>Admin Validating Batch Page</u>	1 m 26.239 s	10	0	10	0	30	0	10	20

#	Feature Name	Scenario Name
1	<u>Admin Validating Batch Page</u>	<u>Validate landing in Batch page</u>
2		<u>Validate "+ A New batch" in Batch Page</u>
3		<u>Validate pop up for adding batch</u>
4		<u>Validate Delete button in Batch Page</u>
5		<u>Validate data table headers in the Batch Page</u>
6		<u>Validate header in the Batch Page</u>
7		<u>Validate data rows of delete icon</u>
8		<u>Validate pagination in the Batch Page</u>
9		<u>Validate data rows of edit icon</u>
10		<u>Validate data rows of checkbox</u>

TAG	Scenario				Feature			
Name	T	P	F	S	T	P	F	S
@BatchPage	10	0	10	0	1	0	1	0
@BatchPage-01	1	0	1	0	1	0	1	0
@BatchPage-06	1	0	1	0	1	0	1	0
@BatchPage-10	1	0	1	0	1	0	1	0
@BatchPage-05	1	0	1	0	1	0	1	0
@BatchPage-04	1	0	1	0	1	0	1	0
@BatchPage-02	1	0	1	0	1	0	1	0
@BatchPage-09	1	0	1	0	1	0	1	0
@BatchPage-03	1	0	1	0	1	0	1	0
@BatchPage-08	1	0	1	0	1	0	1	0
@BatchPage-07	1	0	1	0	1	0	1	0


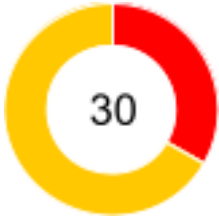


#	Feature Name	T	P	F	S	Duration
1	<u>Admin Validating Batch Page</u>	10	0	10	0	1 m 26.239 s

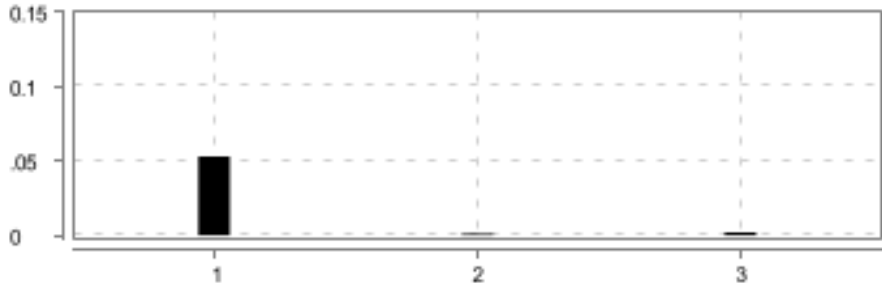



#	Feature Name	Scenario Name	T	P	F	S	Duration
1	<u>Admin Validating Batch Page</u>	<u>Validate landing in Batch page</u>	3	0	1	2	1 m 22.358 s
2		<u>Validate "+ A New batch" in Batch Page</u>	3	0	1	2	1 m 22.992 s
3		<u>Validate pop up for adding batch</u>	3	0	1	2	1 m 24.302 s
4		<u>Validate Delete button in Batch Page</u>	3	0	1	2	1 m 17.035 s
5		<u>Validate data table headers in the Batch Page</u>	3	0	1	2	1 m 9.817 s
6		<u>Validate header in the Batch Page</u>	3	0	1	2	1 m 24.630 s
7		<u>Validate data rows of delete icon</u>	3	0	1	2	1 m 19.130 s
8		<u>Validate pagination in the Batch Page</u>	3	0	1	2	1 m 19.228 s
9		<u>Validate data rows of edit icon</u>	3	0	1	2	1 m 20.723 s
10		<u>Validate data rows of checkbox</u>	3	0	1	2	1 m 22.090 s

Admin Validating Batch Page

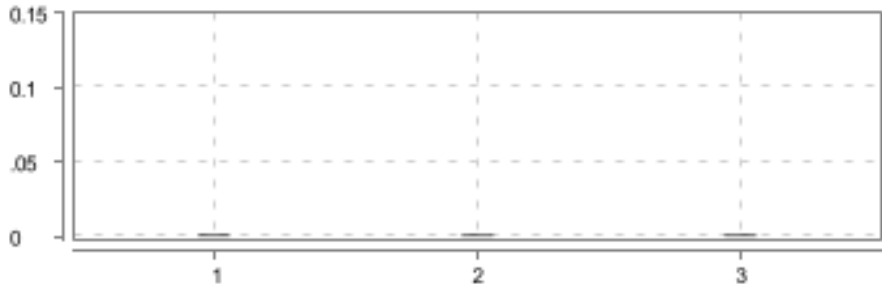

FAILED	DURATION - 1 m 26.239 s	Scenarios Total - 10 Pass - 0 Fail - 10 Skip - 0		Steps Total - 30 Pass - 0 Fail - 10 Skip - 20	
/ 1:19:30.470 PM // 1:20:56.709 PM /					

Validate landing in Batch page

FAILED	DURATION - 1 m 22.358 s		Steps Total - 3 Pass - 0 Fail - 1 Skip - 2	
/ 1:19:30.477 PM // 1:20:52.835 PM /				
Admin Validating Batch Page				
@BatchPage @BatchPage-01				

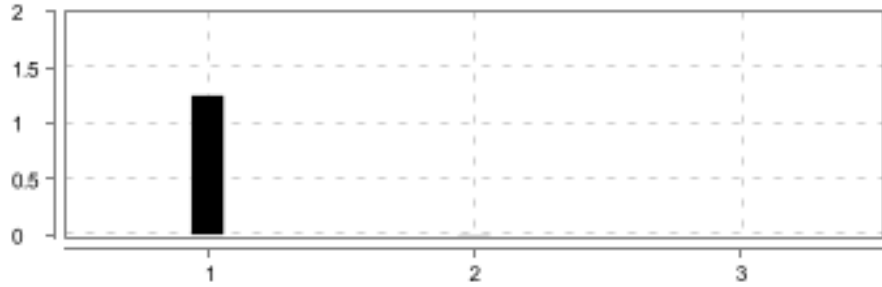

#	Step / Hook Details	Status	Duration
1	Given Admin is on dashboard page after Login	FAILED	0.053 s
	Step undefined		
2	When Admin clicks "Batch" from navigation bar	SKIPPED	0.001 s
3	Then Admin should see the "Manage Batch" in the URL	SKIPPED	0.002 s

Validate "+ A New batch" in Batch Page

FAILED	DURATION - 1 m 22.992 s		Steps Total - 3 Pass - 0 Fail - 1 Skip - 2	
/ 1:19:32.063 PM // 1:20:55.055 PM /				
Admin Validating Batch Page				
@BatchPage @BatchPage-06				

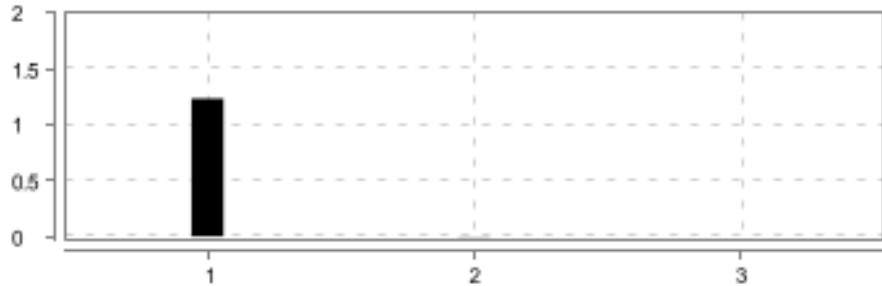

#	Step / Hook Details	Status	Duration
1	Given Admin is on dashboard page after Login Step undefined	FAILED	0.001 s
2	When Admin clicks "Batch" from navigation bar	SKIPPED	0.001 s
3	Then Admin should be able to see the "+ A New batch" button	SKIPPED	0.001 s

Validate pop up for adding batch

FAILED		DURATION - 1 m 24.302 s			Steps Total - 3 Pass - 0 Fail - 1 Skip - 2	
/ 1:19:32.067 PM // 1:20:56.369 PM /						
Admin Validating Batch Page						
@BatchPage @BatchPage-10						

#	Step / Hook Details	Status	Duration
1	Given Admin is on dashboard page after Login Step undefined	FAILED	1.248 s
2	When Admin clicks "Batch" from navigation bar	SKIPPED	0.002 s
3	Then A new pop up with Batch details appears	SKIPPED	0.001 s

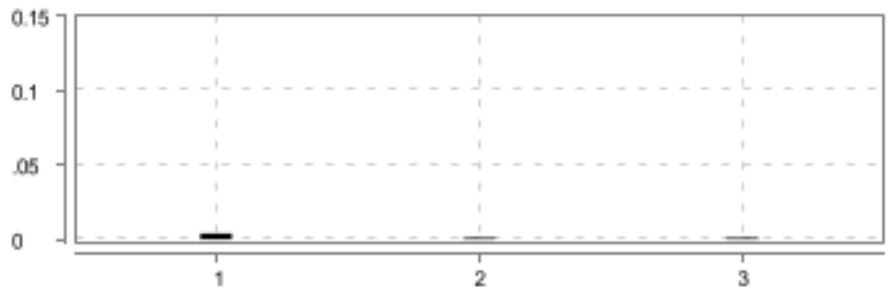

Validate Delete button in Batch Page

FAILED		DURATION - 1 m 17.035 s			Steps Total - 3 Pass - 0 Fail - 1 Skip - 2	
/ 1:19:32.071 PM // 1:20:49.106 PM /						
Admin Validating Batch Page						
@BatchPage @BatchPage-05						

#	Step / Hook Details	Status	Duration
1	Given Admin is on dashboard page after Login Step undefined	FAILED	1.236 s

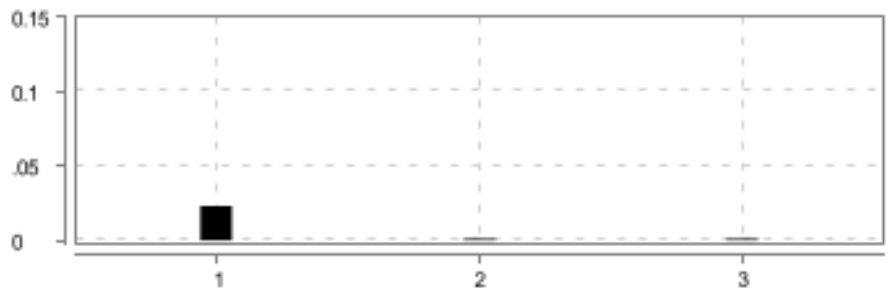

#	Step / Hook Details	Status	Duration
2	When Admin clicks "Batch" from navigation bar	SKIPPED	0.002 s
3	Then Admin should be able to see the "Delete" icon button that is disabled	SKIPPED	0.001 s

Validate data table headers in the Batch Page

FAILED	DURATION - 1 m 9.817 s		Steps Total - 3 Pass - 0 Fail - 1 Skip - 2	
/ 1:19:32.073 PM // 1:20:41.890 PM /				
Admin Validating Batch Page				
@BatchPage @BatchPage-04				

#	Step / Hook Details	Status	Duration
1	Given Admin is on dashboard page after Login	FAILED	0.004 s
	Step undefined		
2	When Admin clicks "Batch" from navigation bar	SKIPPED	0.001 s
3	Then Admin Should see the data table with headers Batch name, Batch Description, Batch Status, No. of classes, Program Name, EditDelete	SKIPPED	0.001 s

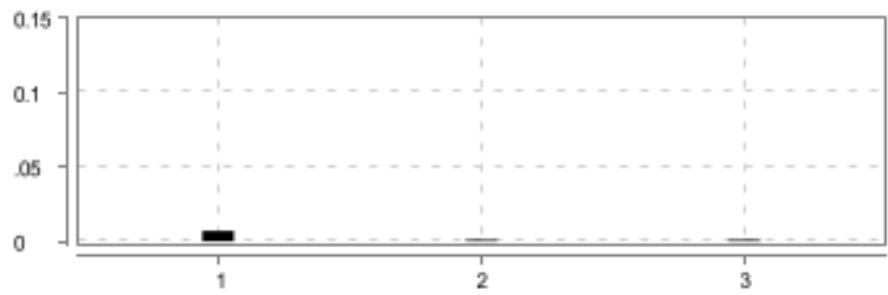

Validate header in the Batch Page

FAILED	DURATION - 1 m 24.630 s		Steps Total - 3 Pass - 0 Fail - 1 Skip - 2	
/ 1:19:32.079 PM // 1:20:56.709 PM /				
Admin Validating Batch Page				
@BatchPage @BatchPage-02				

#	Step / Hook Details	Status	Duration
1	Given Admin is on dashboard page after Login	FAILED	0.023 s
	Step undefined		
2	When Admin clicks "Batch" from navigation bar	SKIPPED	0.001 s

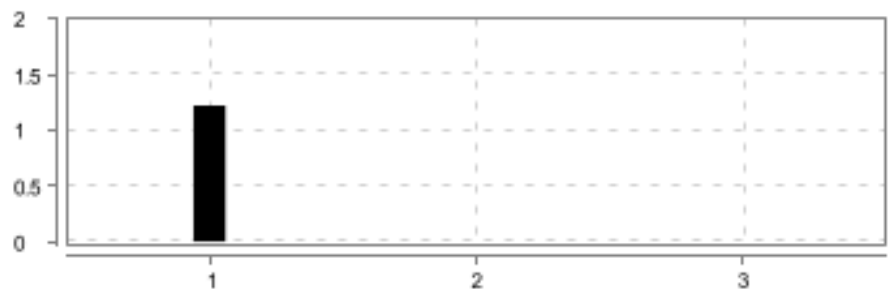

#	Step / Hook Details	Status	Duration
3	Then Admin should see the "Manage Batch" in the header	SKIPPED	0.001 s

Validate data rows of delete icon

<div>FAILED</div> <div>DURATION - 1 m 19.130 s</div>		<div></div>	<div>Steps</div> <div>Total - 3</div> <div>Pass - 0</div> <div>Fail - 1</div> <div>Skip - 2</div>	<div></div>
/ 1:19:32.088 PM // 1:20:51.218 PM /				
Admin Validating Batch Page				
@BatchPage @BatchPage-09				

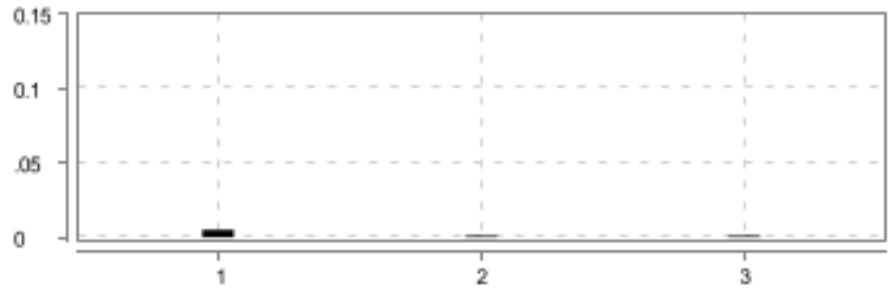
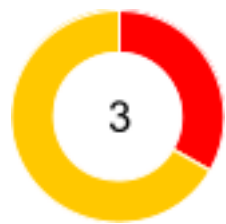
#	Step / Hook Details	Status	Duration
1	Given Admin is on dashboard page after Login	FAILED	0.007 s
	Step undefined		
2	When Admin clicks "Batch" from navigation bar	SKIPPED	0.001 s
3	Then Each row in the data table should have a delete icon that is enabled	SKIPPED	0.001 s

Validate pagination in the Batch Page

<div>FAILED</div> <div>DURATION - 1 m 19.228 s</div>		<div></div>	<div>Steps</div> <div>Total - 3</div> <div>Pass - 0</div> <div>Fail - 1</div> <div>Skip - 2</div>	<div></div>
<div>/ 1:19:32.102 PM // 1:20:51.330 PM /</div>				
<div>Admin Validating Batch Page</div>				
<div>@BatchPage @BatchPage-03</div>				

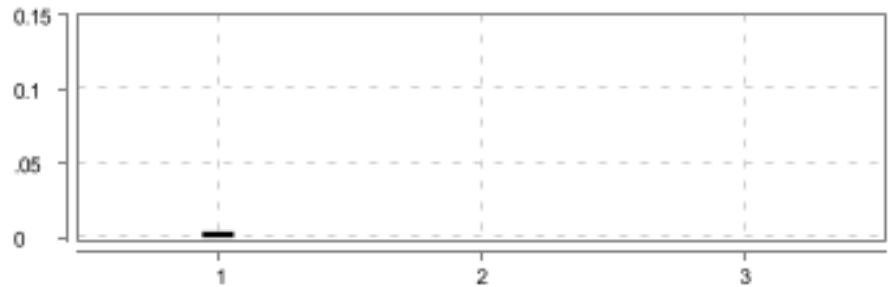

#	Step / Hook Details	Status	Duration
1	Given Admin is on dashboard page after Login	FAILED	1.222 s
	Step undefined		
2	When Admin clicks "Batch" from navigation bar	SKIPPED	0.001 s
3	Then Admin should see the pagination controls under the data table	SKIPPED	0.000 s

Validate data rows of edit icon

<div>FAILED</div> <div>DURATION - 1 m 20.723 s</div>		<div></div>	<div>Steps</div> <div>Total - 3</div> <div>Pass - 0</div> <div>Fail - 1</div> <div>Skip - 2</div>	<div></div>
/ 1:19:32.118 PM // 1:20:52.841 PM /				
Admin Validating Batch Page				
@BatchPage @BatchPage-08				

#	Step / Hook Details	Status	Duration
1	Given Admin is on dashboard page after Login	FAILED	0.005 s
	Step undefined		
2	When Admin clicks "Batch" from navigation bar	SKIPPED	0.001 s
3	Then Each row in the data table should have a edit icon that is enabled	SKIPPED	0.001 s

Validate data rows of checkbox

<div>FAILED</div> <div>DURATION - 1 m 22.090 s</div>		<div></div>	<div>Steps</div> <div>Total - 3</div> <div>Pass - 0</div> <div>Fail - 1</div> <div>Skip - 2</div>	<div></div>
<div>/ 1:19:32.133 PM // 1:20:54.223 PM /</div>				
<div>Admin Validating Batch Page</div>				
<div>@BatchPage @BatchPage-07</div>				

#	Step / Hook Details	Status	Duration
1	Given Admin is on dashboard page after Login	FAILED	0.004 s
	Step undefined		
2	When Admin clicks "Batch" from navigation bar	SKIPPED	0.000 s
3	Then Each row in the data table should have a checkbox	SKIPPED	0.000 s