



User Manual Document

Nest-Pharma

Document ID	User Manual Documentation v1.0
Version Number	1.0
Issue Date	November 01, 2022
Classification	Private

Copyright Notice

© Nest Pharma, (2021 - 2022)

All Rights Reserved

The information contained in this document is the property of Nest Pharma. No part of this document may be reproduced, stored in a retrieval system, or transmitted in any form, or by any means; mechanical, photocopying, recording, or otherwise, without the prior written consent of Nest Pharma. Under the law, copying includes translating into another language or format. Legal action will be taken against any infringement.

The information contained in this document is subject to change without notice and does not carry any contractual obligation for Nest Pharma. Nest Pharma reserves the right to make changes to any products or services described in this document at any time without notice. Nest Pharma shall not be held responsible for the direct or indirect consequences of the use of the information contained in this document.

Table of Contents

1	Introduction.....	5
1.1	Purpose	5
1.2	Document Conventions	5
1.3	Intended Audience and Reading Suggestions.....	5
1.4	Project Scope	5
1.5	References	5
1.6	Acronyms and Abbreviations	6
2	Overall Description	6
2.1	Product Perspective	6
2.2	Product Features.....	7
2.2.1	Dashboard Panel.....	7
2.2.2	Free Units	8
2.2.3	Product Sales	11
2.2.4	User Panel.....	17
2.2.5	Doctor Master	18
2.2.6	Product Master.....	23
2.2.7	State.....	25
2.2.8	Head Quarters	26
2.2.9	Patches	27
2.2.10	Area Manager	28
2.2.11	Marketing Representatives	29
2.2.12	Stockists.....	30
2.2.13	Billings.....	31
2.2.14	Item Types	32
2.2.15	Categories.....	33
2.2.16	Prescriptions.....	34

2.2.17	Product	35
2.2.18	Marketing Representative Targets	36
2.2.19	Product Target.....	37
2.2.20	Developers Handling Panels	39
2.3	User Classes and Characteristics.....	40
2.4	Design and Implementation Constraints	40
2.5	User Documentation.....	40
2.6	Assumptions and Dependencies	40
3	System Features.....	40
3.1	Workflow and Dashboard	41
3.1.1	Description and Priority	41
3.1.2	Stimulus/Response Sequences	41
3.1.3	Functional Requirements.....	41
4	External Interface Requirements	42
4.1	User Interfaces.....	42
4.2	Hardware Interfaces	42
4.3	Software Interfaces.....	42

1 Introduction

1.1 Purpose

Nest-Dash is the state of the art software application that is designed to show up the business process of the available stocks in each pharmacy. It also shows up the sales rate in effective manner to the admin end and work process of the available stocks at a glance. It also has a capability to show up all costs for each drug.

1.2 Document Conventions

Software on the server side requires a 2.8 GHz processor (or faster). 500 GB of total storage capacity is needed. use the Pexip Infinity operating system. and the 6.5, 6.7, and 7.0 VMware ESXi hypervisors.

1.3 Intended Audience and Reading Suggestions

We used the Laravel framework, one of the most sophisticated PHP frameworks, in this programme. We used Postgresql for a portion of the database. Additionally, we have implemented default seeders, which allow admin end users and roles to be categorised using permissions and responsibilities. We enabled the model for every master data entry, which will facilitate effective data maintenance.

1.4 Project Scope

This software makes it possible to increase corporate ethics in an efficient method. This would streamline a lot of raw data from everything into a categorised manner, increasing the scope for business ethics.

1.5 References

BIP Camps (Student Information Portal)

Sinha, S., 2017. Model, View, Controller Workflow. In Beginning Laravel (pp. 59-61). Apress, Berkeley, CA.

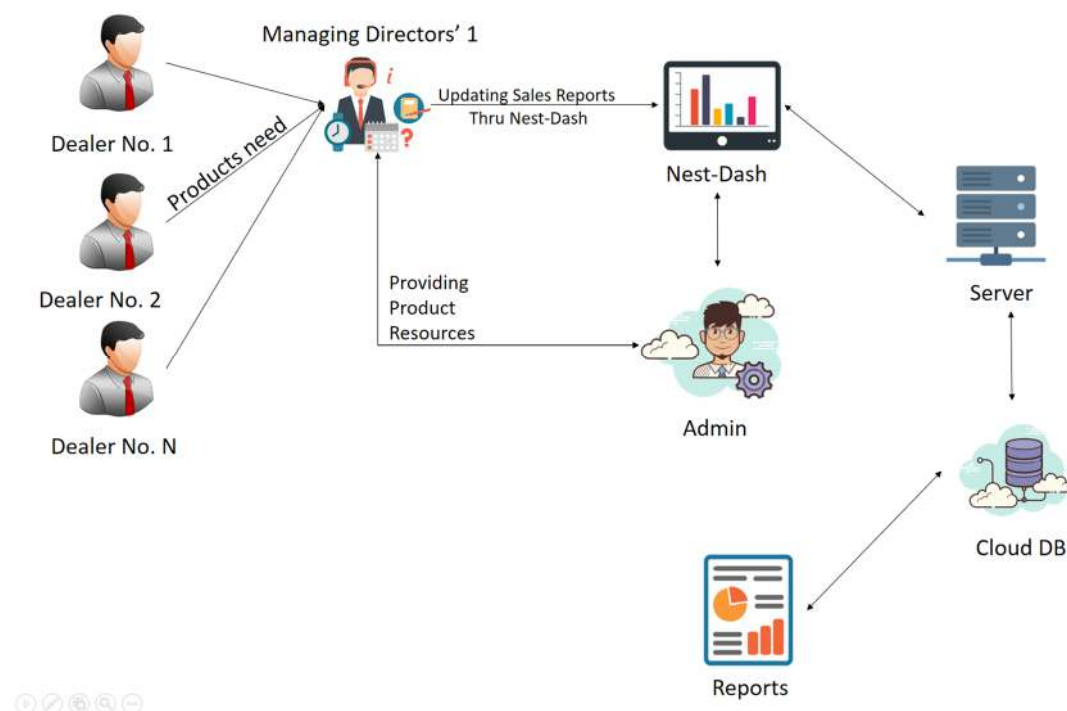
1.6 Acronyms and Abbreviations

BIP - BIT Information Portal

2 Overall Description

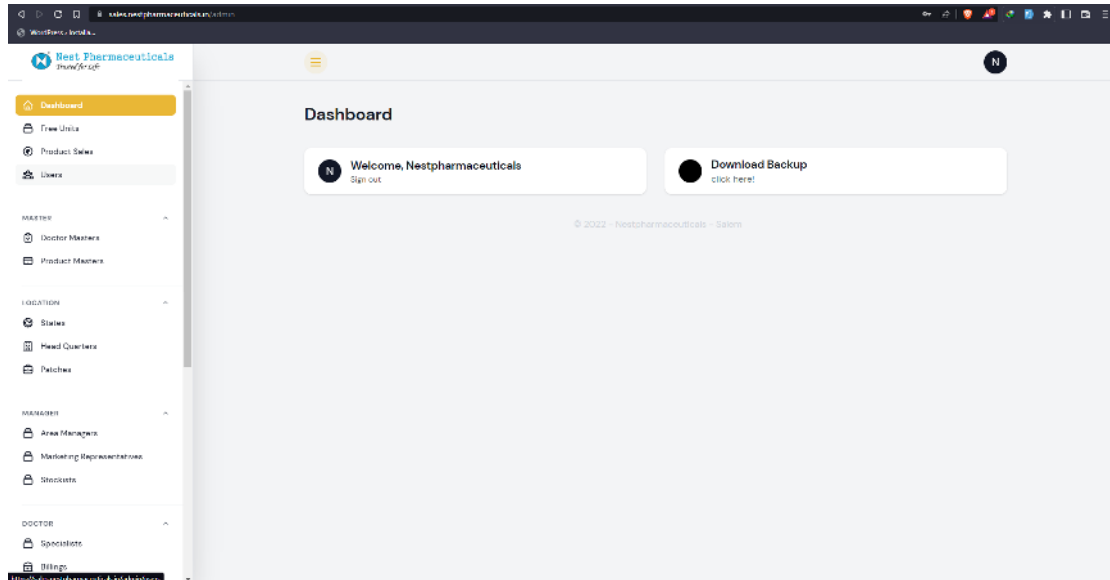
2.1 Product Perspective

This programme is entirely based on the duties of an administrator running a drug distribution business. This will be effective in providing a count of all medicinal medications, a list of involved dealers, and a sales report. Additionally, it is a self-contained product. Engage in the administrator feature of this product, which replaces Excel work.



2.2 Product Features

2.2.1 Dashboard Panel



The first widget displays the user's name who signed in for this. Additionally, a "sign out" button will be located adjacent for simple signout.

The second widget, "Download Backup, click here," is displayed. The most recent data from the entire database in ".sql" format will be downloaded.

2.2.2 Free Units

2.2.2.1 List Free Unit

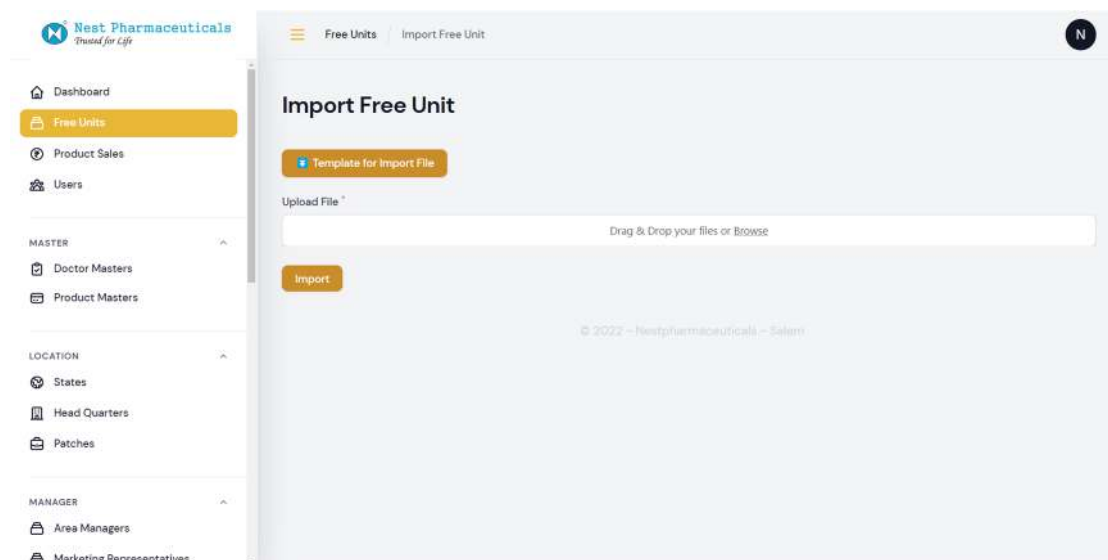
Billing	Doctor Name	Product Name	Allotted Percentage	Month	
<input type="checkbox"/>	Assumption Hospital	Dr Vincent Jose	ANTISUB	52	Nov 2022

This panel indicates the free units allocated to a specific Doctor, along with the product name, billing name, and percentage allotted.

2.2.2.2 Create Free Unit

Once the information for the necessary field is filled in. The free percentage given to the specific doctor with the product will be created when the "Create" button is pressed. To represent the number of free units delivered to the specific doctor, visit <https://dashboard.nestpharmaceuticals.in/>.

2.2.2.2 Import Free Unit



The import format for the free unit will be downloaded when you click the "Template for Import File" button.

	A	B	C	D	E	F	G	H
1	Billing Name	Doctor Name	Patch	Marketing Representative	Product	Free Unit	Month	
2	Amman Pharamcy	Billing	Muthunayakanpatty	JAFFER S	ACENEST - P	20	01-09-2022	
3	Arun Medical	Billing	Mecheri	JAFFER S	ACENEST - SF	20	01-09-2022	
4	Bharath Physio Care	Billing	Hasthampatty	JAFFER S	AMLAV 625	30	01-09-2022	
5	Darshini Medicals	Dr.Saranya Devi	Mettur	JAFFER S	AMLAV DDS	20	01-09-2022	
6								
7								
8								
9								
10								
11								
12								
13								

✓ Make sure the given data of all constraints are accurate. Confirm with the maximum Free Unit % with Month. The free percentage given to the specific doctor with the product will be created.

- ✓ To represent the number of free units delivered to the specific doctor categorized into At Limit and Exceed visit <https://dashboard.nestpharmaceuticals.in/>.

The screenshot shows the Nest Pharma dashboard. The top section displays a table with columns: Brand Name, Unit Sales, Sales Total, Free Units, Free Total, and Free Percentage. Below this, a 'Product Sales Report' table is shown with columns: Selling Name, Chemist/Doctor Name, Batch, Product, Sales Total, Free Total, and Limit. The 'Limit' column is color-coded: green for 'At Limit' and red for 'Exceed'.

Brand Name	Unit Sales	Sales Total	Free Units	Free Total	Free Percentage
PHLODY	20	3,299.4	4	711.00	20
CRANDIMAN	24	5,000	5	1,200	20.00
ASINTAR	918	164,551.5	958	45,939.55	27.56
AMJAY DGS	303	89,447.75	101	11,286.75	12.51
VSMET TRO-2	7,851	705,201.75	2,450	218,569.75	31.10
AMJAY DS	801	41,445	292	13,302	32.32
SUNSHINE GROUPS	1,000	6,500	33	2,000.00	30

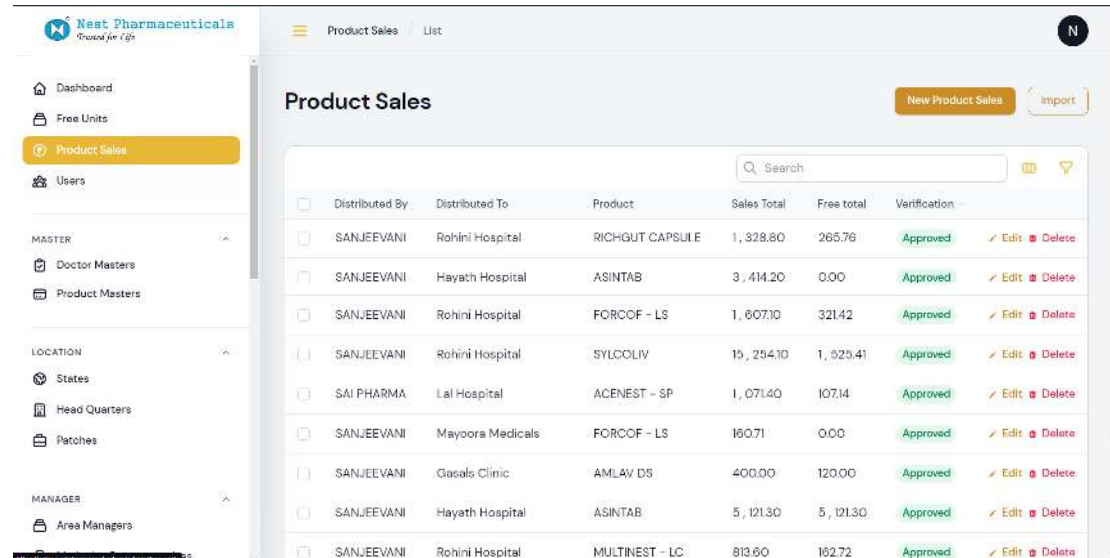
Selling Name	Chemist/Doctor Name	Batch	Product	Sales Total	Free Total	Limit
The Salem Pharmacy	Floating	Agarosem	ADJEST - P	375	0	At Limit
Dr K C Suresh	Selling	Shovacat	BICHGUT CAPSULE P	211.4	211.4	At Limit
Dr R Thapanna	Monthly Medicals	Atur	FORCOF - LS	562.5	562.5	At Limit
Shri Ram Medicals	Floating	Kamankuride	VSMET 2	556.92	0	At Limit
Shree Medicals	Dr Mohamed Kowad	Hashtampally	FORCOF - LS	5,400	2,700	At Limit
Agarosem Medicals	Dr M Ramachandran	Agarosem	FORCOF - LS	368.25	368.25	At Limit
Dr Senthil Pharmacy	Selling	Onalur	CONEST - O	625	0	At Limit
The Salem Pharmacy	Floating	Agarosem	THROBCEL	303.75	0	At Limit
Karthik Medicals	Selling	Pozampadi	PANTONEST	1,000.5	1,000.5	At Limit
Dr R Thejaswini	Monthly Medicals	Alur	ADJEST - O	1,200	1,200	At Limit

- ✓ Then complete the import format according to the template provided. The data can be uploaded and click "Import".

The screenshot shows the 'Import Free Unit' form. It includes a sidebar with navigation options like Dashboard, Free Units, Product Sales, Users, MASTER, LOCATION, and MANAGER. The main form area has a title 'Import Free Unit' and a button 'Template for Import File'. Below this, there is an 'Upload File' section with a green bar indicating the upload of 'Template_Import_Free_Unit (1).xlsx' and a status 'Upload complete'. An 'Import' button is located at the bottom of the form.

2.2.3 Product Sales

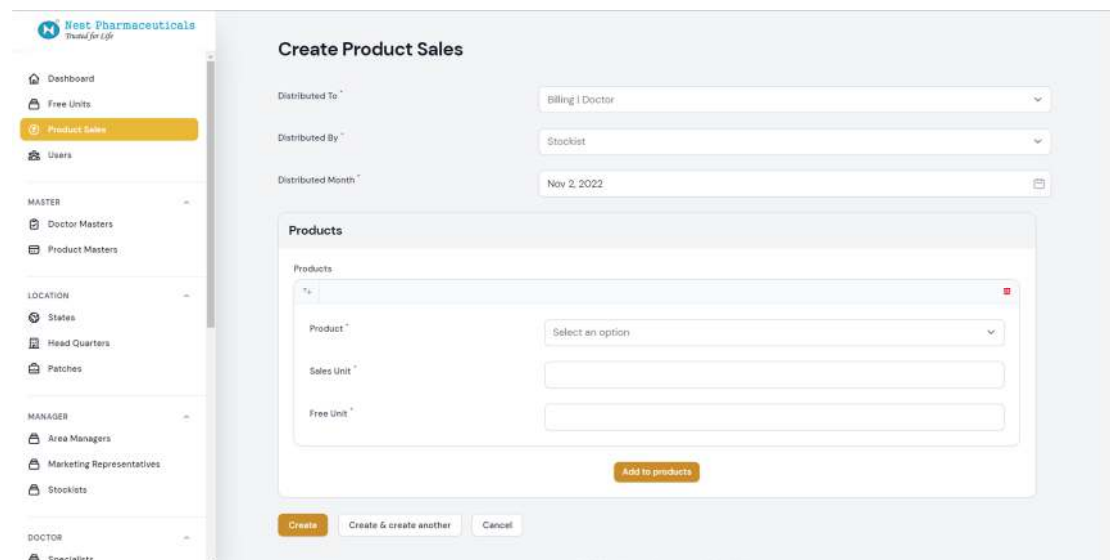
2.2.3.1 List Product Sales



Distributed By	Distributed To	Product	Sales Total	Free total	Verification
SANJEEVANI	Rohini Hospital	RICHGUT CAPSULE	1,328.80	265.76	Approved
SANJEEVANI	Hayath Hospital	ASINTAB	3,414.20	0.00	Approved
SANJEEVANI	Rohini Hospital	FORCOF - LS	1,607.10	321.42	Approved
SANJEEVANI	Rohini Hospital	SYLCOOLIV	15,254.10	1,525.41	Approved
SAI PHARMA	Lal Hospital	ACENEST - SP	1,071.40	107.14	Approved
SANJEEVANI	Mayoora Medicals	FORCOF - LS	160.71	0.00	Approved
SANJEEVANI	Gasals Clinic	AMLAV DS	400.00	120.00	Approved
SANJEEVANI	Hayath Hospital	ASINTAB	5,121.30	5,121.30	Approved
SANJEEVANI	Rohini Hospital	MULTINEST - LC	813.60	162.72	Approved

This panel indicates the Product Sales along with Distributed By, Distributed To, Product, Sales Total, Free total will be Displayed.

2.2.3.2 Create Product Sales



Create Product Sales

Distributed To: Billing I Doctor

Distributed By: Stockist

Distributed Month: Nov 2, 2022

Products

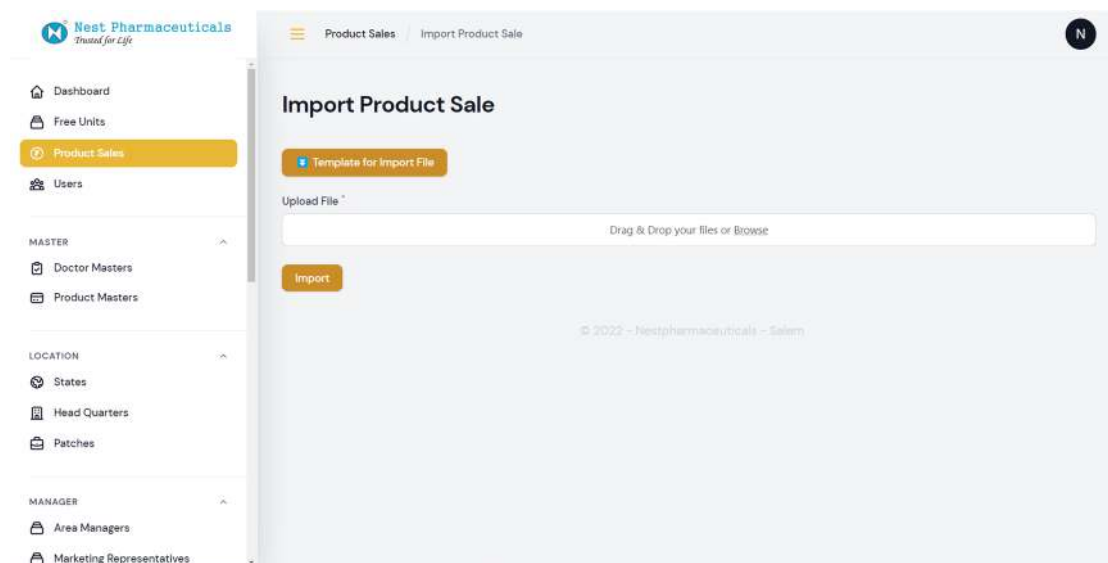
Product	Sales Unit	Free Unit
Select an option		

Add to products

Create **Create & create another** **Cancel**

Once the information for the necessary field is filled in. The Product Sales will be created when the "Create" button is pressed. To represent the number of free units delivered to the specific doctor, visit <https://dashboard.nestpharmaceuticals.in/>.

2.2.3.3 Import Product Sales



The import format for the free unit will be downloaded when you click the "Template for Import File" button.

1. Open Product Sales Template
2. Paste your Excel data in the "Sheet 1".

Template_Import_Product_Sales - Excel (Product Activation Failed)

	A	B	C	D	E	F	G	H	I
	00 Stockist	00 Chemist/Doctor	00 Patch	00 Brand Name	Sale Units	Free Units	Total Sales	Total Free	
1	Purani	Shivasakthi Medicals ## Billing	Appakudal	Antisub	13	13	507	507	
2	Purani	Gapcms Co Operative Medical ## Dr Appuraj	Gobichettypalayam	Forcof - LS	20	20	1125	1125	
3	Purani	Vikaash Enterprise ## Floating	Erode	Vgmet Trio - 2	5		412.5	0	
4	Purani	Shanthi Medical ## Dr Shanmugasundram	Erode	Acenest - P	50	50	1875	1875	
5	Purani	Selva kumaran Agency ## Arasu Medical Billing	Sivagiri	Richgut Sachet	100		1281	0	
6	Purani	Siva Medical ## Dr Thangavelu	Sathy	Pantonest - D	110	55	6600	3300	
7	Purani	Bawa Medical ## Floating	Muthur	Vgmet Trio - 2	3		247.5	0	
8	Purani	Om Sakthi Medical ## Dr A.S.Kumar	Erode	Antisub	20	20	780	780	
9	Purani	Dhasan Medical ## Dr Shanmugadasan	Thiruchengode	Sylcoliv	20	4	3559.4	711.88	
10	Purani	Dr Kamiya /Dr K.P.Arun ## Billing	Bhavani	Richgut Capsule	5	5	348.8	348.8	
11	Purani	Dr Senthil ## Billing	Sathy	Throbge	100	30	5625	1687.5	
12	Sri Kamalam	Vignesh Medicals/Varshan ## Billing	Erode	Acenest - P	10	3	375	112.5	
13									
14									
15									
16									
17									
18									
19									
20									
21									
22									
23									
24									
25									
26									
27									
28									
29									

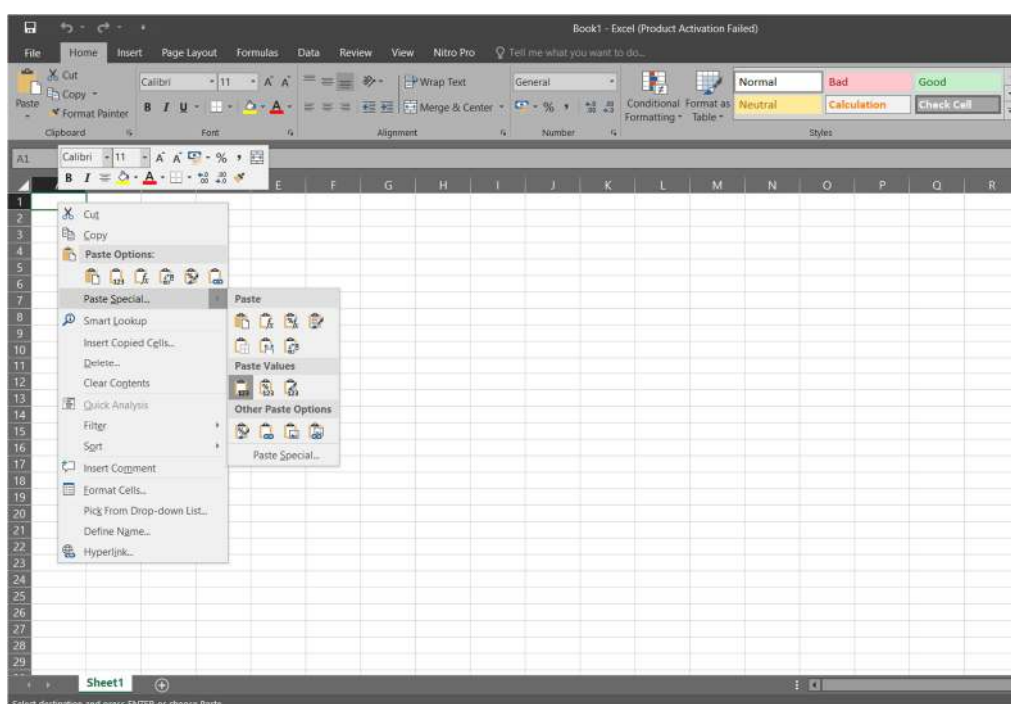
3. The reframed data classify and format it to “Sheet 2”.

	A	B	C	D	E	F	G	H	I	J	K	L
1		Stockist	Billing Name	Doctor Name	Patch	Product	Sale Units	Free Units	Total Sale	Total Free	Month	Marketing Rep
2	1	Purani	Shivasakthi Medicals	Billing	Appakudal	Antisub	13	13	507	507	05-10-2022	Jeevitha
3	2	Purani	Gapcms Co Operative	Dr Appuraj	Gobichettypalayam	Forcof - LS	20	20	1125	1125	05-10-2022	Jeevitha
4	3	Purani	Vikaash Enterprise	Floating	Erode	Vgmet Trio - 2	5	0	412.5	0	05-10-2022	Jeevitha
5	4	Purani	Shanthi Medical	Dr Shanmugas	Erode	Acenest - P	50	50	1875	1875	05-10-2022	Jeevitha
6	5	Purani	Selva kumaran Agency	Arasu Medical	Sivagiri	Richgut Sachet	100	0	1281	0	05-10-2022	Jeevitha
7	6	Purani	Siva Medical	Dr Thangavelu	Sathy	Pantonest - D	110	55	6600	3300	05-10-2022	Jeevitha
8	7	Purani	Bawa Medical	Floating	Muthur	Vgmet Trio - 2	3	0	247.5	0	05-10-2022	Jeevitha
9	8	Purani	Om Sakthi Medical	Dr A.S.Kumar	Erode	Antisub	20	20	780	780	05-10-2022	Jeevitha
10	9	Purani	Dhasan Medical	Dr Shanmugad	Thiruchengode	Sylcoliv	20	4	3559.4	711.88	05-10-2022	Jeevitha
11	10	Purani	Dr Ramya /Dr K.P.Arur	Billing	Bhavani	Richgut Capsule	5	5	348.8	348.8	05-10-2022	Jeevitha
12	11	Purani	Dr Senthil	Billing	Sathy	Throbge	100	30	5625	1687.5	05-10-2022	Jeevitha
13	12	Sri Kamala	Vignesh Medicals/Var	Billing	Erode	Acenest - P	10	3	375	112.5	05-10-2022	Jeevitha
14	13	0	#VALUE!	#VALUE!		0	0	0	0	0	05-10-2022	Jeevitha
15	14	0	#VALUE!	#VALUE!		0	0	0	0	0	05-10-2022	Jeevitha
16	15	0	#VALUE!	#VALUE!		0	0	0	0	0	05-10-2022	Jeevitha
17	16	0	#VALUE!	#VALUE!		0	0	0	0	0	05-10-2022	Jeevitha
18	17	0	#VALUE!	#VALUE!		0	0	0	0	0	05-10-2022	Jeevitha
19	18	0	#VALUE!	#VALUE!		0	0	0	0	0	05-10-2022	Jeevitha
20	19	0	#VALUE!	#VALUE!		0	0	0	0	0	05-10-2022	Jeevitha
21	20	0	#VALUE!	#VALUE!		0	0	0	0	0	05-10-2022	Jeevitha
22	21	0	#VALUE!	#VALUE!		0	0	0	0	0	05-10-2022	Jeevitha
23	22	0	#VALUE!	#VALUE!		0	0	0	0	0	05-10-2022	Jeevitha
24	23	0	#VALUE!	#VALUE!		0	0	0	0	0	05-10-2022	Jeevitha
25	24	0	#VALUE!	#VALUE!		0	0	0	0	0	05-10-2022	Jeevitha
26	25	0	#VALUE!	#VALUE!		0	0	0	0	0	05-10-2022	Jeevitha
27	26	0	#VALUE!	#VALUE!		0	0	0	0	0	05-10-2022	Jeevitha
28	27	0	#VALUE!	#VALUE!		0	0	0	0	0	05-10-2022	Jeevitha
29	28	0	#VALUE!	#VALUE!		0	0	0	0	0	05-10-2022	Jeevitha

(Note: Please don't consider “#VALUE!”, it's an excel formula)

- Then just copy Reframed data (Stockist Column – Total Free Cloumn) to New Excel and Paste “Special as values”.

	A	B	C	D	E	F	G	H	I	J	K	L
1		Stockist	Billing Name	Doctor Name	Patch	Product	Sale Units	Free Units	Total Sale	Total Free	Month	Marketing Rep
2	1	Purani	Shivasakthi Medicals	Billing	Appakudal	Antisub	13	13	507	507	05-10-2022	Jeevitha
3	2	Purani	Gapcms Co Operative	Dr Appuraj	Gobichettipalayam	Forcof - LS	20	20	1125	1125	05-10-2022	Jeevitha
4	3	Purani	Vikaash Enterprise	Floating	Erode	Vgmnet Trio - 2	5	0	412.5	0	05-10-2022	Jeevitha
5	4	Purani	Shanthi Medical	Dr Shanmugas	Erode	Acenest - P	50	50	1875	1875	05-10-2022	Jeevitha
6	5	Purani	Selva kumaran Agency	Arasu Medical	Sivagiri	Richgut Sachet	100	0	1281	0	05-10-2022	Jeevitha
7	6	Purani	Siva Medical	Dr Thangavelu Sathy		Pantonest - D	110	55	6600	3300	05-10-2022	Jeevitha
8	7	Purani	Bawa Medical	Floating	Muthur	Vgmnet Trio - 2	3	0	247.5	0	05-10-2022	Jeevitha
9	8	Purani	Om Sakthi Medical	Dr A.S.Kumar	Erode	Antisub	20	20	780	780	05-10-2022	Jeevitha
10	9	Purani	Dhasan Medical	Dr Shanmugad	Thiruchengode	Sylcoliv	20	4	3559.4	711.88	05-10-2022	Jeevitha
11	10	Purani	Dr Ramya /Dr K.P.Arur	Billing	Bhavani	Richgut Capsule	5	5	348.8	348.8	05-10-2022	Jeevitha
12	11	Purani	Dr Senthil	Billing	Sathy	Throbge	100	30	5625	1687.5	05-10-2022	Jeevitha
13	12	Sri Kamala Vignesh Medicals/Vart	Billing	Erode		Acenest - P	10	3	375	112.5	05-10-2022	Jeevitha
14	13	0	#VALUE!	#VALUE!		0	0	0	0	0	05-10-2022	Jeevitha
15	14	0	#VALUE!	#VALUE!		0	0	0	0	0	05-10-2022	Jeevitha
16	15	0	#VALUE!	#VALUE!		0	0	0	0	0	05-10-2022	Jeevitha
17	16	0	#VALUE!	#VALUE!		0	0	0	0	0	05-10-2022	Jeevitha
18	17	0	#VALUE!	#VALUE!		0	0	0	0	0	05-10-2022	Jeevitha
19	18	0	#VALUE!	#VALUE!		0	0	0	0	0	05-10-2022	Jeevitha
20	19	0	#VALUE!	#VALUE!		0	0	0	0	0	05-10-2022	Jeevitha
21	20	0	#VALUE!	#VALUE!		0	0	0	0	0	05-10-2022	Jeevitha
22	21	0	#VALUE!	#VALUE!		0	0	0	0	0	05-10-2022	Jeevitha
23	22	0	#VALUE!	#VALUE!		0	0	0	0	0	05-10-2022	Jeevitha
24	23	0	#VALUE!	#VALUE!		0	0	0	0	0	05-10-2022	Jeevitha
25	24	0	#VALUE!	#VALUE!		0	0	0	0	0	05-10-2022	Jeevitha
26	25	0	#VALUE!	#VALUE!		0	0	0	0	0	05-10-2022	Jeevitha
27	26	0	#VALUE!	#VALUE!		0	0	0	0	0	05-10-2022	Jeevitha
28	27	0	#VALUE!	#VALUE!		0	0	0	0	0	05-10-2022	Jeevitha
29	28	0	#VALUE!	#VALUE!		0	0	0	0	0	05-10-2022	Jeevitha



Book1 - Excel (Product Activation Failed)

	A	B	C	D	E	F	G	H	I	J	K	L	M	N	O	P	Q	R
1	Stockist	Billing Nan Doctor Na Patch	Product	Sale Units	Free Units	Total Sales	Total Free											
2	Purani	Shivasakth Billing	Appakudal	Antisub	13	13	507	507										
3	Purani	Gapcms Co Dr Appuraj Gobichetti	Forcof - LS	20	20	1125	1125											
4	Purani	Vikaash En Floating	Erode	Vgmet Tric	5	0	412.5	0										
5	Purani	Shanthi Mr Dr Shanmug Erode	Acenest - P	50	50	1875	1875											
6	Purani	Selva kum Arasu Med Sivagiri	Richgut Sa	100	0	1281	0											
7	Purani	Siva Medic Dr Thanga Sathy	Pantonest	110	55	6600	3300											
8	Purani	Bawa Med Floating	Muthur	Vgmet Tric	3	0	247.5	0										
9	Purani	Om Sakthi Dr A.S.Kun Erode	Antisub	20	20	780	780											
10	Purani	Dhasan Mr Dr Shanmug Thirucheng	Sylcoliv	20	4	3559.4	711.88											
11	Purani	Dr Ramya Billing	Bhavani	Richgut Ca	5	5	348.8	348.8										
12	Purani	Dr Senthil Billing	Sathy	Throbogel	100	30	5625	1687.5										
13	Sri Kamala Vignesh M Billing	Erode	Acenest - P	10	3	375	112.5											
14																		
15																		
16																		
17																		
18																		
19																		
20																		
21																		
22																		
23																		
24																		
25																		
26																		
27																		
28																		
29																		

Sheet1

5. Then Copy the remaining reframed data (Month – Marketing Representative) to the New Excel. And Paste without Paste Special.

Template_Import_Product_Sales - Excel (Product Activation Failed)

	A	B	C	D	E	F	G	H	I	J	K	L	M	N	O
1	Stockist	Billing Name	Doctor Name	Patch	Product	Sale Units	Free Units	Total Sales	Total Free	Month	Marketing Representative				
2	1 Purani	Shivasakthi Medicals	Billing	Appakudal	Antisub	13	13	507	507	05-10-2022	Jeevitha				
3	2 Purani	Gapcms Co Operative	Dr Appuraj	Gobichettipalayam	Forcof - LS	20	20	1125	1125	05-10-2022	Jeevitha				
4	3 Purani	Vikaash Enterprise	Floating	Erode	Vgmet Trio - 2	5	0	412.5	0	05-10-2022	Jeevitha				
5	4 Purani	Shanthi Medical	Dr Shanmugas	Erode	Acenest - P	50	50	1875	1875	05-10-2022	Jeevitha				
6	5 Purani	Selva kumaran Agency	Arasu Medical	Sivagiri	Richgut Sachet	100	0	1281	0	05-10-2022	Jeevitha				
7	6 Purani	Siva Medical	Dr Thangavelu Sathy		Pantonest - D	110	55	6600	3300	05-10-2022	Jeevitha				
8	7 Purani	Bawa Medical	Floating	Muthur	Vgmet Trio - 2	3	0	247.5	0	05-10-2022	Jeevitha				
9	8 Purani	Om Sakthi Medical	Dr A.S.Kumar	Erode	Antisub	20	20	780	780	05-10-2022	Jeevitha				
10	9 Purani	Dhasan Medical	Dr Shanmugad	Thiruchengode	Sylcoliv	20	4	3559.4	711.88	05-10-2022	Jeevitha				
11	10 Purani	Dr Ramya / Dr K.P.Arur	Billing	Bhavani	Richgut Capsule	5	5	348.8	348.8	05-10-2022	Jeevitha				
12	11 Purani	Dr Senthil	Billing	Sathy	Throbogel	100	30	5625	1687.5	05-10-2022	Jeevitha				
13	12 Sri Kamala Vignesh Medicals/Var	Billing	Erode		Acenest - P	10	3	375	112.5	05-10-2022	Jeevitha				
14	13	0	#VALUE!	#VALUE!		0	0	0	0	0	05-10-2022	Jeevitha			
15	14	0	#VALUE!	#VALUE!		0	0	0	0	0	05-10-2022	Jeevitha			
16	15	0	#VALUE!	#VALUE!		0	0	0	0	0	05-10-2022	Jeevitha			
17	16	0	#VALUE!	#VALUE!		0	0	0	0	0	05-10-2022	Jeevitha			
18	17	0	#VALUE!	#VALUE!		0	0	0	0	0	05-10-2022	Jeevitha			
19	18	0	#VALUE!	#VALUE!		0	0	0	0	0	05-10-2022	Jeevitha			
20	19	0	#VALUE!	#VALUE!		0	0	0	0	0	05-10-2022	Jeevitha			
21	20	0	#VALUE!	#VALUE!		0	0	0	0	0	05-10-2022	Jeevitha			
22	21	0	#VALUE!	#VALUE!		0	0	0	0	0	05-10-2022	Jeevitha			
23	22	0	#VALUE!	#VALUE!		0	0	0	0	0	05-10-2022	Jeevitha			
24	23	0	#VALUE!	#VALUE!		0	0	0	0	0	05-10-2022	Jeevitha			
25	24	0	#VALUE!	#VALUE!		0	0	0	0	0	05-10-2022	Jeevitha			
26	25	0	#VALUE!	#VALUE!		0	0	0	0	0	05-10-2022	Jeevitha			
27	26	0	#VALUE!	#VALUE!		0	0	0	0	0	05-10-2022	Jeevitha			
28	27	0	#VALUE!	#VALUE!		0	0	0	0	0	05-10-2022	Jeevitha			
29	28	0	#VALUE!	#VALUE!		0	0	0	0	0	05-10-2022	Jeevitha			

Sheet1 Sheet2

Average: 440.19 Count: 26

Book1 - Excel (Product Activation Failed)

	A	B	C	D	E	F	G	H	I	J	K	L	M	N	O	P	Q	R
1	Stockist	Billing Nan Doctor Na Patch	Product	Sale Units	Free Units	Total Sales	Total Free	Month	Marketing Representative									
2	Purani	Shivasakth Billing	Appakudal Antisub	13	13	507	507	05-10-2022	Jeevitha									
3	Purani	Gapcms C/ Dr Appuraj Gobichetty	Forcof - LS	20	20	1125	1125	05-10-2022	Jeevitha									
4	Purani	Vikaash Eri Floating	Erode Vgmet Tric	5	0	412.5	0	05-10-2022	Jeevitha									
5	Purani	Shanthi M/ Dr Shanm/ Erode	Acenest - I	50	50	1875	1875	05-10-2022	Jeevitha									
6	Purani	Selva kum/ Arasu Med Sivagiri	Richgut Sa	100	0	1281	0	05-10-2022	Jeevitha									
7	Purani	Siva Medic Dr Thanga/ Sathy	Pantonest	110	55	6600	3300	05-10-2022	Jeevitha									
8	Purani	Bawa Mec Floating	Muthur Vgmet Tric	3	0	247.5	0	05-10-2022	Jeevitha									
9	Purani	Om Sakthi Dr A.S.Kun Erode	Antisub	20	20	780	780	05-10-2022	Jeevitha									
10	Purani	Dhasan M/ Dr Shanm/ Thirucheng	Sylcoliv	20	4	3559.4	711.88	05-10-2022	Jeevitha									
11	Purani	Dr Ramya/ Billing	Bhavani Richgut Co	5	5	348.8	348.8	05-10-2022	Jeevitha									
12	Purani	Dr Senthil Billing	Sathy Throbgel	100	30	5625	1687.5	05-10-2022	Jeevitha									
13	Sri Kamala	Vignesh M Billing	Erode Acenest - I	10	3	375	112.5	05-10-2022	Jeevitha									
14																		
15																		
16																		
17																		
18																		
19																		
20																		
21																		
22																		
23																		
24																		
25																		
26																		
27																		
28																		
29																		

Sheet1

Select destination and press ENTER or choose Paste

Average: 44839 Count: 26

6. Save the Excel and Upload to the Product Sales import.

sales.nestpharmaceuticals.in/admin/product-sales/import

Nest Pharmaceuticals
Trusted for Life

Product Sales Import Product Sale

Dashboard
Free Units
Product Sales
Users

MASTER
Doctor Masters
Product Masters

LOCATION
States
Head Quarters
Patches

MANAGER
Area Managers

Import Product Sale

Template for Import File

Upload File

New Book1.xlsx
1 KB

Upload complete
Tap to upload

Import

© 2022 - Nestpharmaceuticals - Salem

7. Click “import” button. It response with “Imported Successfully” message.

The screenshot shows the 'Product Sales' interface. At the top, a green banner displays 'Imported Successfully'. Below this, the 'Product Sales' section features a search bar and a table with columns: Distributed By, Distributed To, Product, Sales Total, Free total, and Verification. The table lists several sales entries, each with an 'Approved' status and 'Edit' and 'Delete' options.

Distributed By	Distributed To	Product	Sales Total	Free total	Verification
SANJEEVANI	Rohini Hospital	RICHGUT CAPSULE	1,328.80	265.76	Approved
SANJEEVANI	Hayath Hospital	ASINTAB	3,414.20	0.00	Approved
SANJEEVANI	Rohini Hospital	FORCOF - LS	1,607.10	321.42	Approved
SANJEEVANI	Rohini Hospital	SYLCOLIV	15,254.10	1,525.41	Approved
SAI PHARMA	Lal Hospital	ACENEST - SP	1,071.40	107.14	Approved
SANJEEVANI	Mayoora Medicals	FORCOF - LS	160.71	0.00	Approved
SANJEEVANI	Gasals Clinic	AMLAV DS	400.00	120.00	Approved

2.2.4 User Panel

2.2.4.1 List User

The screenshot shows the 'Users' interface. It includes a search bar and a table with columns: Name, Email, Created at, and Updated at. The table lists four users, each with 'Edit' and 'Delete' options. At the bottom, it indicates 'Showing 1 to 4 of 4 results' and '10 per page'.

Name	Email	Created at	Updated at
JAFFER S	jaffer@gmail.com	Sep 12, 2022 03:58:39	Sep 12, 2022 03:58:39
Ganesh P K	ganesh@gmail.com	Sep 14, 2022 08:02:24	Sep 14, 2022 08:02:24
Vijayakumar	vijayakumar@gmail.com	Sep 14, 2022 06:27:34	Sep 18, 2022 17:08:44
Nestpharmaceuticals	nestpharmaceuticals17@gmail.com	Sep 12, 2022 03:37:17	Sep 12, 2022 03:37:17

This panel indicates the Users Name with email address will be listed.

2.2.4.1 New User

The screenshot shows the 'Create User' interface. On the left is a sidebar with a navigation menu including Dashboard, Free Units, Product Sales, Users (highlighted), MASTER (Doctor Masters, Product Masters), LOCATION (States, Head Quarters, Patches), and MANAGER (Area Managers, Marketing Representatives). The main area is titled 'Create User' and contains four input fields: Name, Email, Password, and Roles (a dropdown menu). Below the fields are three buttons: 'Create', 'Create & create another', and 'Cancel'. The footer of the main area shows the copyright notice: '© 2022 - Nestpharmaceuticals - Salem'.

Once the information for the necessary field is filled in. The User name given to the specific Role with the mail address will be created when the "Create" button is pressed.

2.2.5 Doctor Master

2.2.5.1 List Doctor Master

The screenshot shows the 'Doctor Masters' list view. The sidebar on the left is the same as in the previous screenshot, with 'Doctor Masters' highlighted under the 'MASTER' section. The main area is titled 'Doctor Masters' and includes a search bar and two buttons: 'New Doctor Master' and 'Import'. Below these is a table with the following data:

Billing Name	Doctor/Chemist	Marketing Representative	Status
Al Hilal Medicals	Dr Esther	Abhishek	✓ Edit Delete
Aq Medicals	Dr Esther	Abhishek	✓ Edit Delete
Assumption Hospital	Dr Vincent Jose	Abhishek	✓ Edit Delete
Child Care Clinic	Dr Vigneswaran	Abhishek	✓ Edit Delete
Cooperative Hospital	Dr Govindaraj	Abhishek	✓ Edit Delete
Css Medicals	Dr Jayasree	Abhishek	✓ Edit Delete
Devi Medicals	Dr Mahi	Abhishek	✓ Edit Delete
Dhaya Medicals	Billing	Abhishek	✓ Edit Delete
Divine Hospital	Billing	Abhishek	✓ Edit Delete

This panel indicates the Doctor Master along with Billing Name, Doctor/Chemist Name and Marketing Representative Name will be displayed.

2.2.5.2 Create Doctor Master

The screenshot shows the 'Create Doctor Master' form. The left sidebar contains a navigation menu with categories: MASTER (Dashboard, Free Units, Product Sales, Users, Doctor Masters, Product Masters), LOCATION (States, Head Quarters, Patches), and MANAGER (Area Managers, Marketing Representatives). The 'Doctor Masters' page has a breadcrumb 'Doctor Masters / Create'. The form fields are: 'Billing & Chemist' (dropdown), 'Marketing Representative' (dropdown), and 'Status' (toggle switch). Below the fields are three buttons: 'Create', 'Create & create another', and 'Cancel'. The footer of the form area says '© 2022 - Nestpharmaceuticals - Salem'.

Once the information for the necessary field is filled in. The Doctor Master will be created when the "Create" button is pressed.

2.2.5.3 Import Doctor Master

The screenshot shows the 'Import Doctor Master' form. The left sidebar is the same as in the previous screenshot. The 'Doctor Masters' page has a breadcrumb 'Doctor Masters / Import Doctor Master'. The form includes a 'Template for Import File' button and an 'Upload File' section with a 'Drag & Drop your files or Browse' area. Below the upload area is an 'Import' button. The footer of the form area says '© 2022 - Nestpharmaceuticals - Salem'.

The import format for the free unit will be downloaded when you click the "Template for Import File" button.

1. Open Product Sales Template
2. Paste your Excel data in the "Sheet 1".

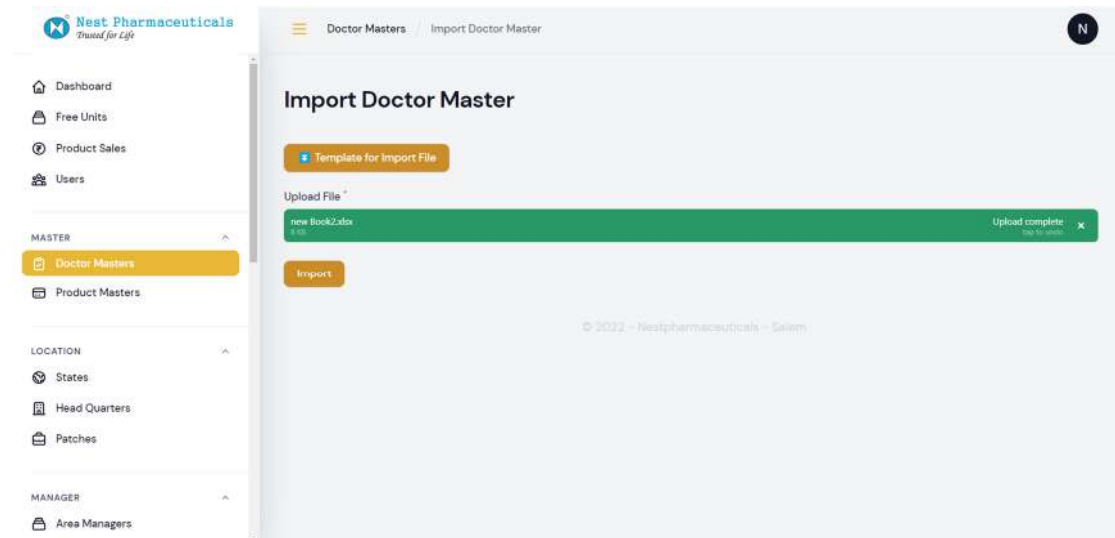
	A	B	C	D	E	F	G	H	I
1	00 Chemist	00 Doctor Name	00 HQ Location	00 Patch	00 Stockist				
2	Healthy Pharmacy	Billing	SLM1	5 Roads	S.P.Pharm				
3	Rajeshwari Medicals	Dr M.Ramachandran	SLM1	Agraharam	Akshaya				
4	Rajeshwari Medicals	Dr M.Ramachandran	SLM1	Agraharam	S.P.Pharm				
5	Shradha Medicals	Billing	SLM1	Agraharam	Akshaya				
6	Shifa Medicals	Billing	SLM1	Agraharam	S.P.Pharm				
7	Sri Thirumalai Pharmacy	Billing	SLM1	Agraharam	S.P.Pharm				
8	Jaya Medicals	Billing	SLM1	Allikuttai	S.P.Pharm				
9	Dr N.K.Kannan	Billing	SLM1	Ammamet	S.P.Pharm				
10									
11									
12									
13									
14									
15									
16									
17									
18									
19									
20									
21									
22									
23									
24									

3. The reframed data classify and format it to "Sheet 2".

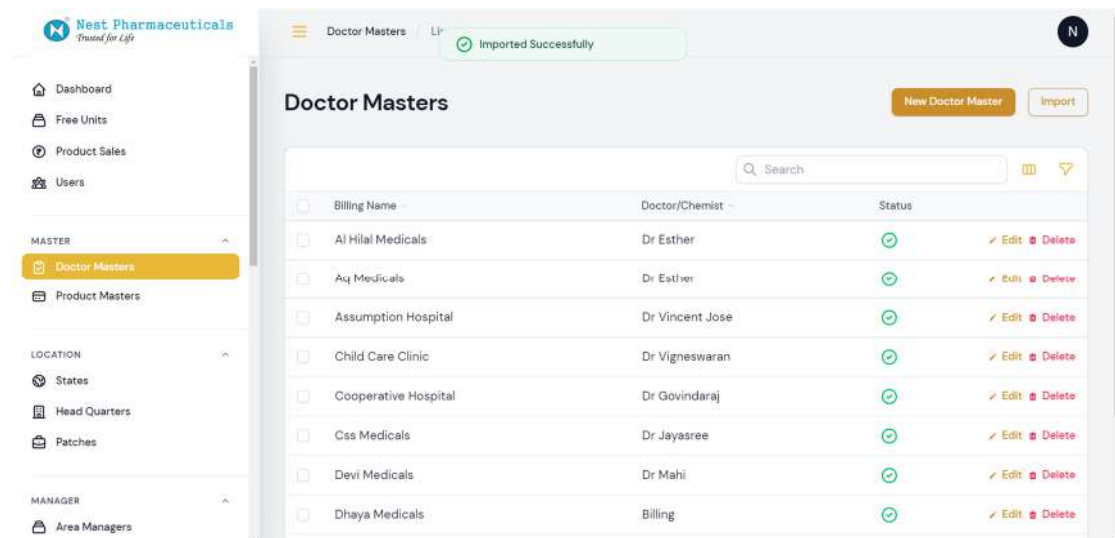
	A	B	C	D	E	F	G	H	I	J	K	L	M	N
1		Billing	Nan Doctor	Nai HQ Code	Patch	Stockist	MR	MR Email	State	Area	Man: Am Email	HQ Name	Specialist	
2	1	Healthy Ph	Billing	SLM1	5 Roads	S.P.Pharm	Jaffer	no_input	Tamilnadu	P K Ganesh	no_input	Salem1	no_input	
3	2	Rajeshwar	Dr M. Ram:	SLM1	Agraharam	Akshaya	Jaffer	no_input	Tamilnadu	P K Ganesh	no_input	Salem1	no_input	
4	3	Rajeshwar	Dr M. Ram:	SLM1	Agraharam	S.P.Pharm	Jaffer	no_input	Tamilnadu	P K Ganesh	no_input	Salem1	no_input	
5	4	Shradha	Billing	SLM1	Agraharam	Akshaya	Jaffer	no_input	Tamilnadu	P K Ganesh	no_input	Salem1	no_input	
6	5	Shifa Medi	Billing	SLM1	Agraharam	S.P.Pharm	Jaffer	no_input	Tamilnadu	P K Ganesh	no_input	Salem1	no_input	
7	6	Sri Thirum:	Billing	SLM1	Agraharam	S.P.Pharm	Jaffer	no_input	Tamilnadu	P K Ganesh	no_input	Salem1	no_input	
8	7	Jaya Medic	Billing	SLM1	Allikuttai	S.P.Pharm	Jaffer	no_input	Tamilnadu	P K Ganesh	no_input	Salem1	no_input	
9	8	Dr N.K. Kar	Billing	SLM1	Ammamet	S.P.Pharm	Jaffer	no_input	Tamilnadu	P K Ganesh	no_input	Salem1	no_input	
10	9	0	0	0	0	0	Jaffer	no_input	Tamilnadu	P K Ganesh	no_input	Salem1	no_input	
11	10	0	0	0	0	0	Jaffer	no_input	Tamilnadu	P K Ganesh	no_input	Salem1	no_input	
12	11	0	0	0	0	0	Jaffer	no_input	Tamilnadu	P K Ganesh	no_input	Salem1	no_input	
13	12	0	0	0	0	0	Jaffer	no_input	Tamilnadu	P K Ganesh	no_input	Salem1	no_input	
14	13	0	0	0	0	0	Jaffer	no_input	Tamilnadu	P K Ganesh	no_input	Salem1	no_input	
15	14	0	0	0	0	0	Jaffer	no_input	Tamilnadu	P K Ganesh	no_input	Salem1	no_input	
16	15	0	0	0	0	0	Jaffer	no_input	Tamilnadu	P K Ganesh	no_input	Salem1	no_input	
17														
18														
19														
20														
21														
22														
23														
24														

(Note: Please don't consider "0" it's an excel formula)

5. Save the Excel and Upload to the Product Sales import

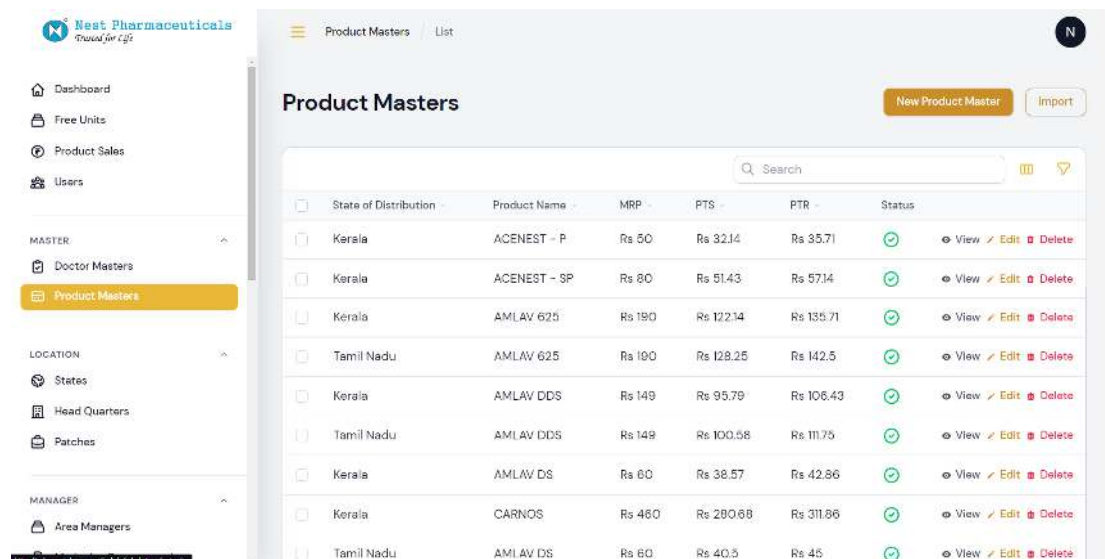


6. Click “import” button. It response with “Imported Successfully” message.



2.2.6 Product Master

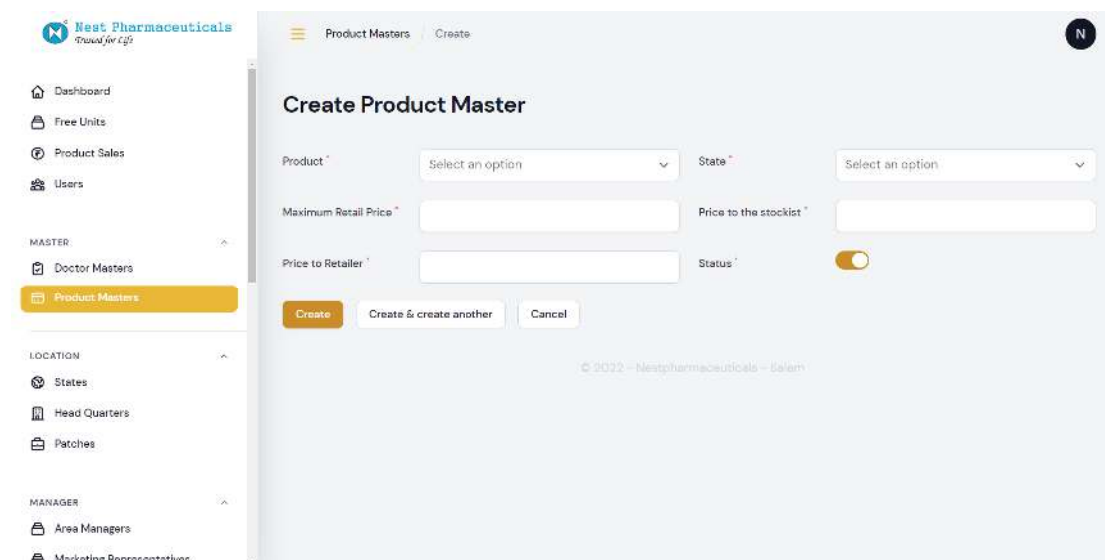
2.2.6.1 List Product Master



<input type="checkbox"/>	State of Distribution	Product Name	MRP	PTS	PTR	Status	
<input type="checkbox"/>	Kerala	ACENEST - P	Rs 50	Rs 32.14	Rs 35.71		View Edit Delete
<input type="checkbox"/>	Kerala	ACENEST - SP	Rs 80	Rs 51.43	Rs 57.14		View Edit Delete
<input type="checkbox"/>	Kerala	AMLAV 625	Rs 190	Rs 122.14	Rs 135.71		View Edit Delete
<input type="checkbox"/>	Tamil Nadu	AMLAV 625	Rs 190	Rs 128.25	Rs 142.5		View Edit Delete
<input type="checkbox"/>	Kerala	AMLAV DDS	Rs 149	Rs 95.79	Rs 106.43		View Edit Delete
<input type="checkbox"/>	Tamil Nadu	AMLAV DDS	Rs 149	Rs 100.58	Rs 111.75		View Edit Delete
<input type="checkbox"/>	Kerala	AMLAV DS	Rs 60	Rs 38.57	Rs 42.86		View Edit Delete
<input type="checkbox"/>	Kerala	CARNOS	Rs 460	Rs 280.68	Rs 311.86		View Edit Delete
<input type="checkbox"/>	Tamil Nadu	AMLAV DS	Rs 60	Rs 40.5	Rs 45		View Edit Delete

This panel indicates the Product Master along with State of Distribution, Product Name, MRP Value, PTS Value, PTR Value, Status will be displayed.

2.2.6.2 Create Product Master



Create Product Master

Product * State *

Maximum Retail Price * Price to the stockist *

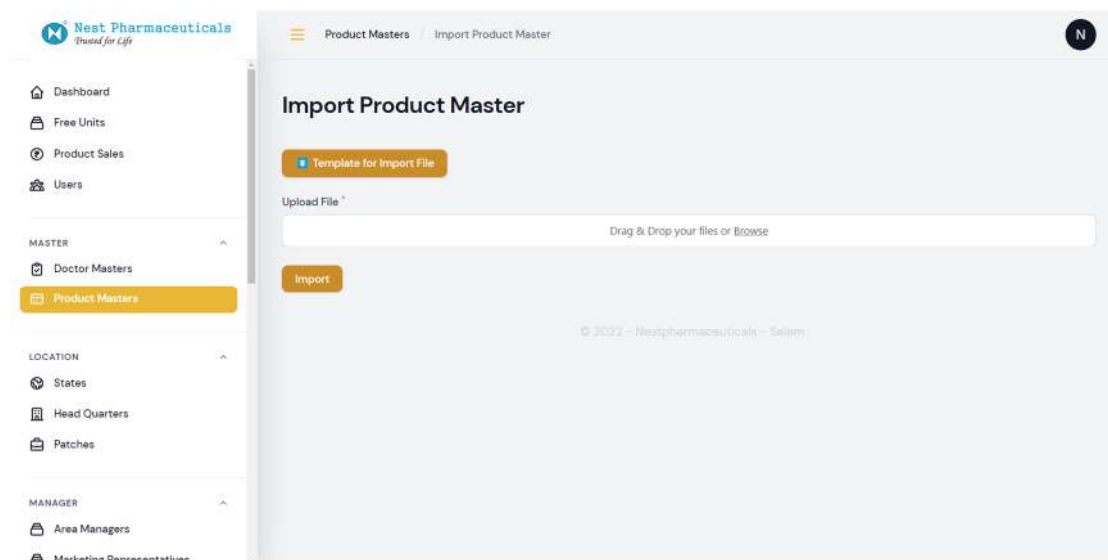
Price to Retailer * Status * ☒

[Create](#) [Create & create another](#) [Cancel](#)

© 2022 - Nestpharmaceuticals - Salem

Once the information for the necessary field is filled in. The Product Master will be created when the "Create" button is pressed.

2.2.6.3 Import Product Master



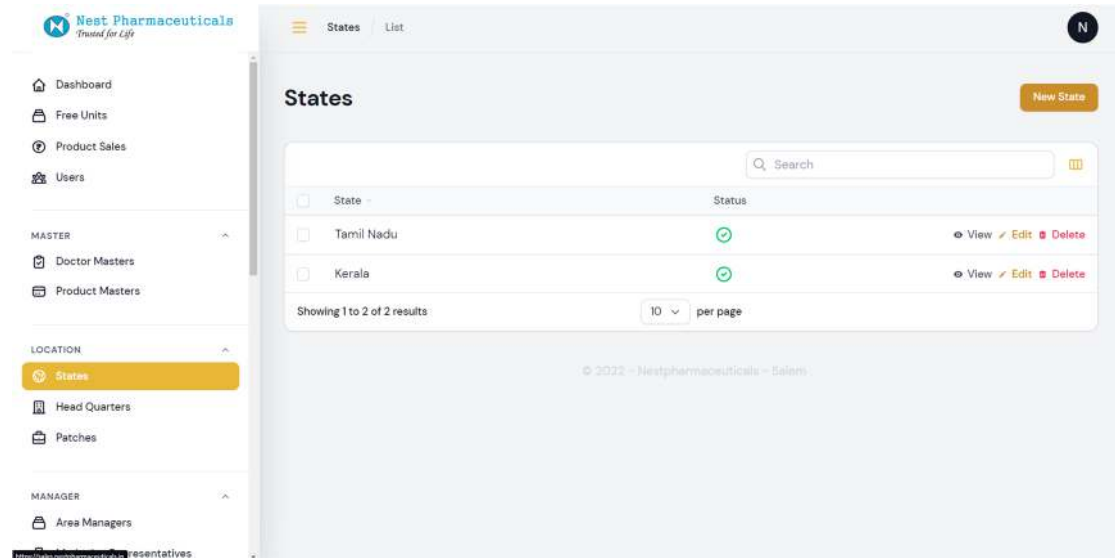
The import format for the free unit will be downloaded when you click the "Template for Import File" button.

	A	B	C	D	E	F	G	H	I
1	Brand Name	Item Type	Category	MRP	PTS	PTR	State	Prescribed For	
2	Acenest - P	TAB	Drug	50	32.14	35.71	Kerala	Pain Management	
3	Acenest - SP	TAB	Drug	80	51.43	57.14	Kerala	Pain Management	
4	Amlav 625	TAB	Drug	190	122.14	135.71	Kerala	Antibiotics	
5	Amlav 625	TAB	Drug	190	128.25	142.5	Tamil Nadu	Antibiotics	
6									
7									
8									
9									
10									
11									
12									
13									
14									
15									
16									
17									
18									
19									
20									

✓ Make sure the given data of all constraints are accurate. Confirm with the Brand Name, MRP, PTS, PTR. Then import the file to "Product Master Import". The Product will be created.

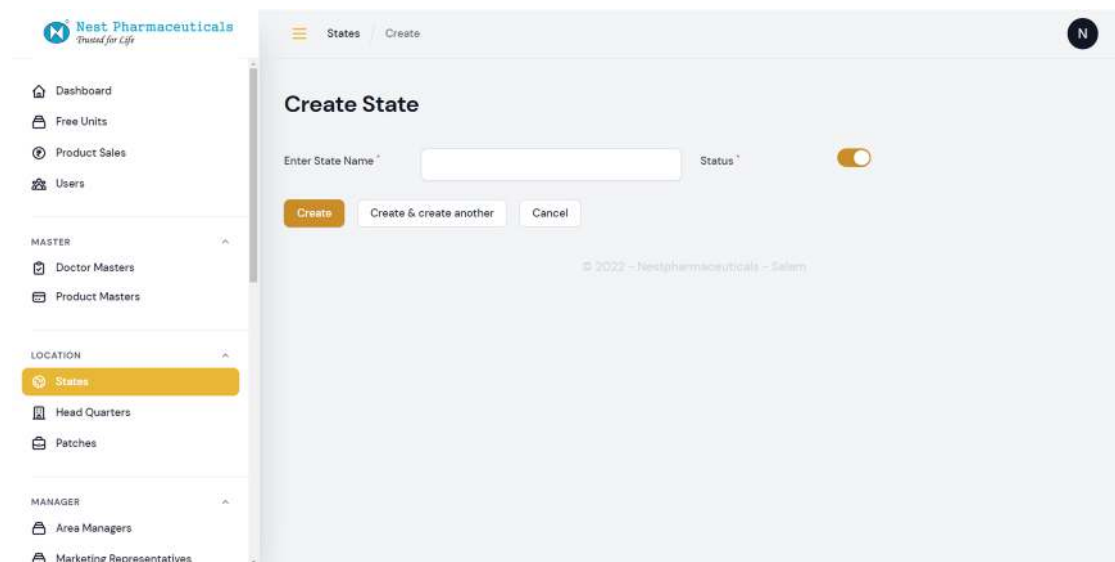
2.2.7 State

2.2.7.1 List State



This panel indicates the States along with State Name, Status will be displayed.

2.2.7.2 Create State



Once the information for the necessary field is filled in. The State will be created when the "Create" button is pressed.

2.2.8 Head Quarters

2.2.8.1 List Head Quarters

HQ Location	HQ Code	Located at	Status	Actions
Floating	FLO	Tamil Nadu	Active	View Edit Delete
Salem 1	SLM1	Tamil Nadu	Active	View Edit Delete
DIRECT	DIRECT	Tamil Nadu	Active	View Edit Delete
Coimbatore	CBE	Tamil Nadu	Active	View Edit Delete
Salem 2	SLM2	Tamil Nadu	Active	View Edit Delete
Erode	ERD	Tamil Nadu	Active	View Edit Delete
Palakkad	PKD	Kerala	Active	View Edit Delete
Trissur	TRI	Kerala	Active	View Edit Delete
Perinthalamanna	PNA	Kerala	Active	View Edit Delete

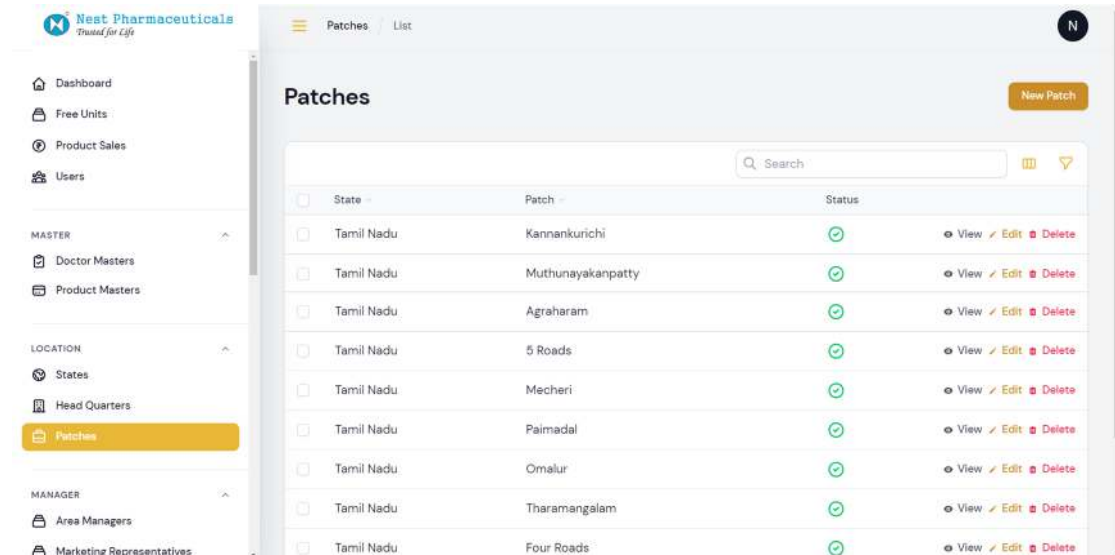
This panel indicates the States along with HQ Location, HQ Code, located at, Status will be displayed.

2.2.9.2 Create Head Quarters

Once the information for the necessary field is filled in. The Head Quarters will be created when the "Create" button is pressed.

2.2.9 Patches

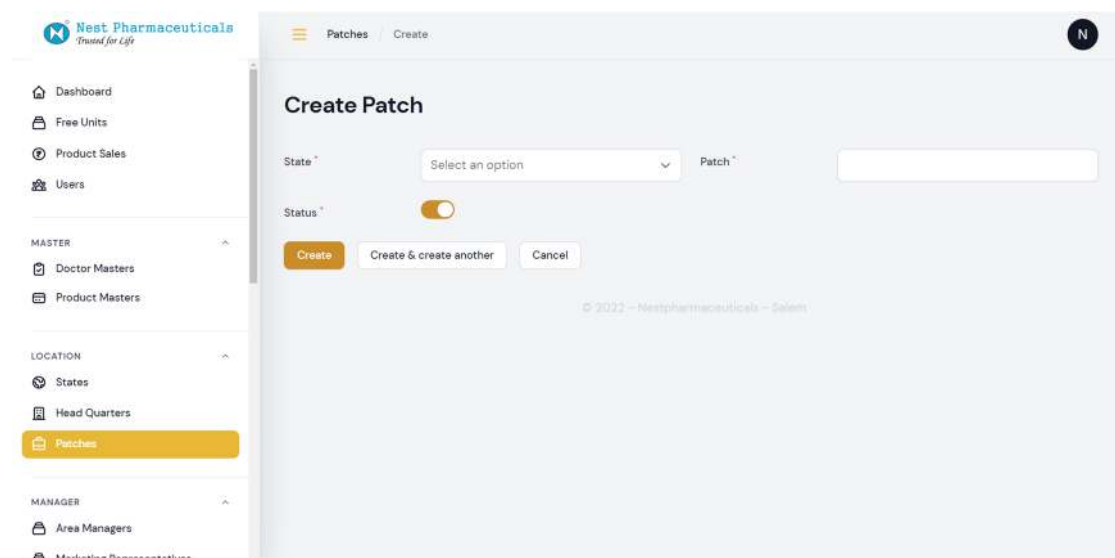
2.2.9.1 Create Patch



State	Patch	Status	View	Edit	Delete
Tamil Nadu	Kannankurichi	Active	View	Edit	Delete
Tamil Nadu	Muthunayakanpatty	Active	View	Edit	Delete
Tamil Nadu	Agraharam	Active	View	Edit	Delete
Tamil Nadu	5 Roads	Active	View	Edit	Delete
Tamil Nadu	Mecheri	Active	View	Edit	Delete
Tamil Nadu	Paimadal	Active	View	Edit	Delete
Tamil Nadu	Omalur	Active	View	Edit	Delete
Tamil Nadu	Tharamangalam	Active	View	Edit	Delete
Tamil Nadu	Four Roads	Active	View	Edit	Delete

This panel indicates the Patches along with State name, Patch name and Status will be displayed.

2.2.9.2 Create Patch



Create Patch

State * Patch *

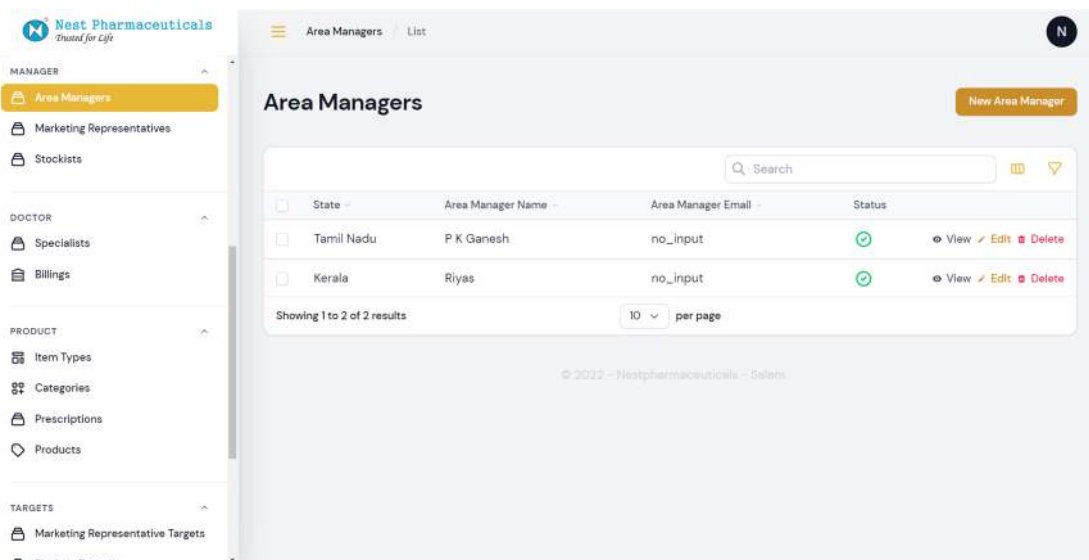
Status * ☒

© 2022 - Nestpharmaceuticals - Salem

Once the information for the necessary field is filled in. The Patch will be created when the "Create" button is pressed.

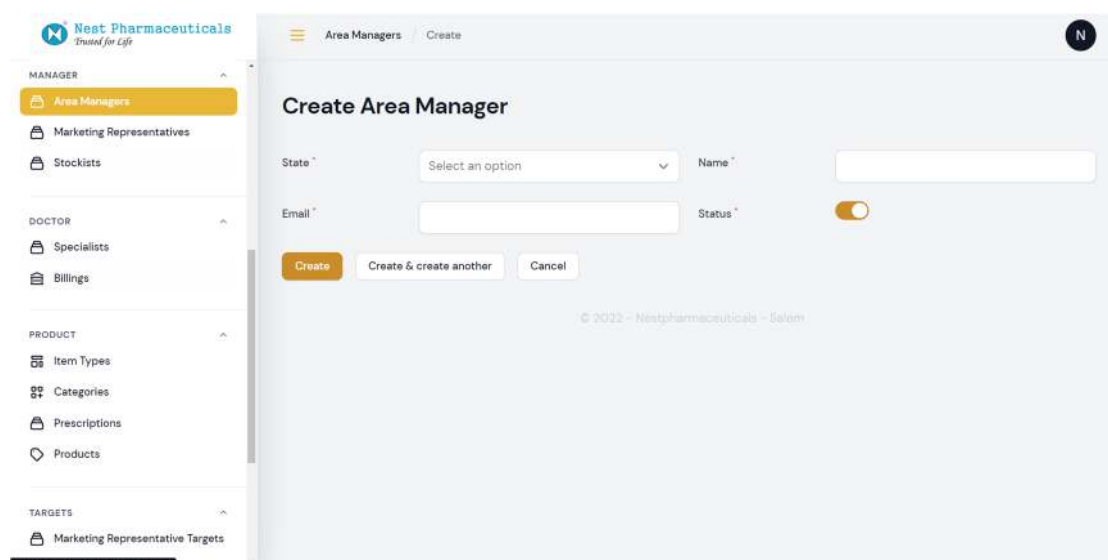
2.2.10 Area Manager

2.2.10.1 List Area Manager



This panel indicates the Area Managers along with State, Email Address and Status will be displayed.

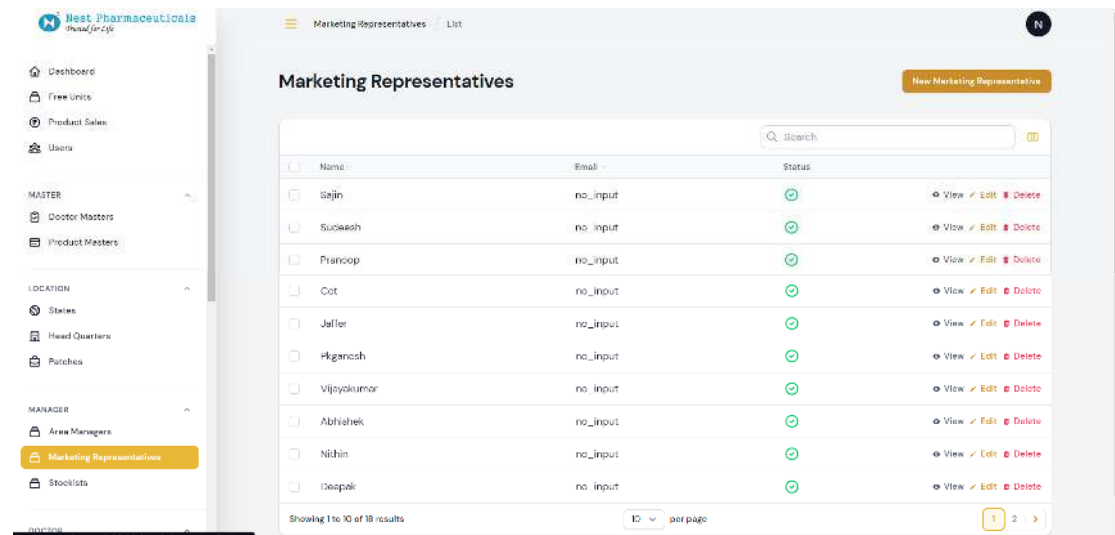
2.2.10.2 Create Area Manager



Once the information for the necessary field is filled in. The Area Manager will be created when the "Create" button is pressed.

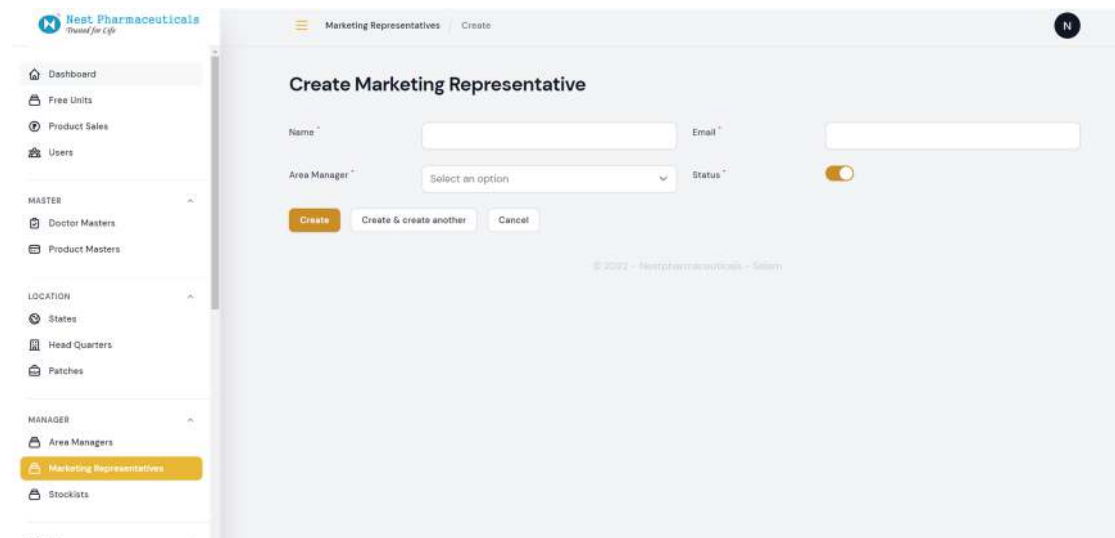
2.2.11 Marketing Representatives

2.2.11.1 List Marketing Representatives



This panel indicates the Marketing Representatives along with Name, Email, Status will be displayed.

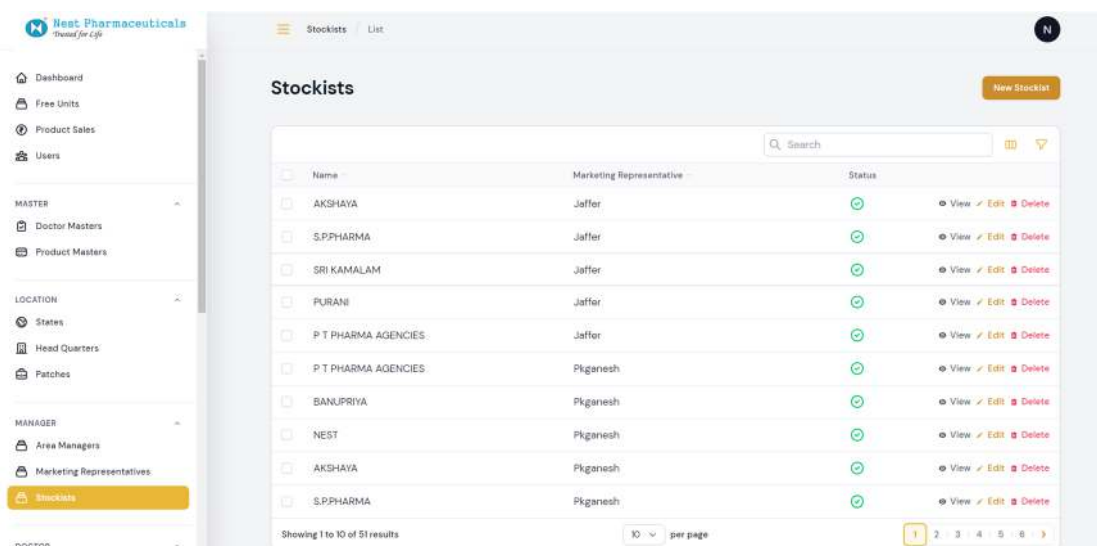
2.2.11.2 Create Marketing Representative



Once the information for the necessary field is filled in. The Marketing Representatives will be created when the "Create" button is pressed.

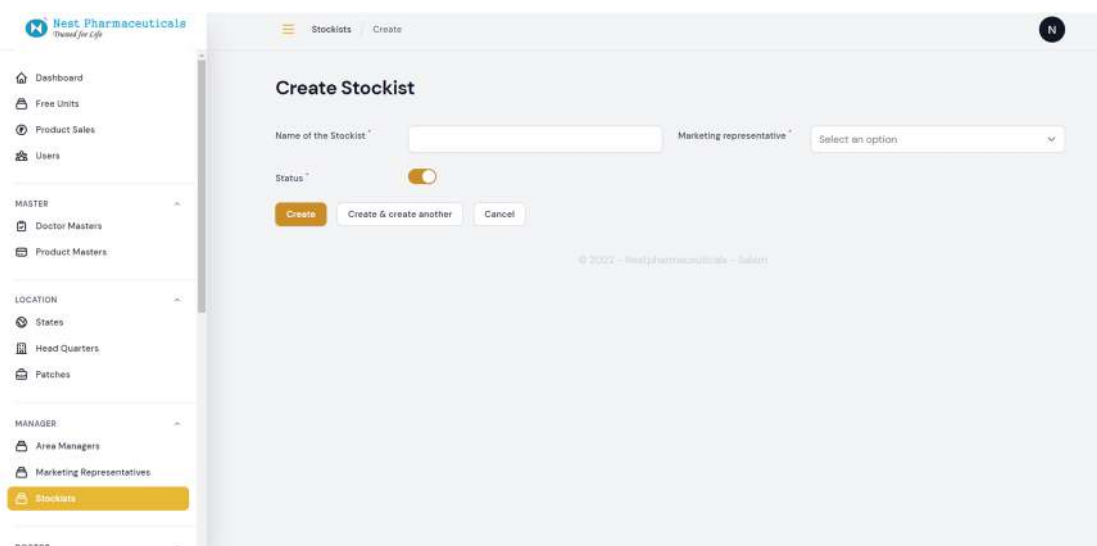
2.2.12 Stockists

2.2.12.1 List Stockist



This panel indicates the Stockists along with Name, Marketing Representatives, Status will be displayed.

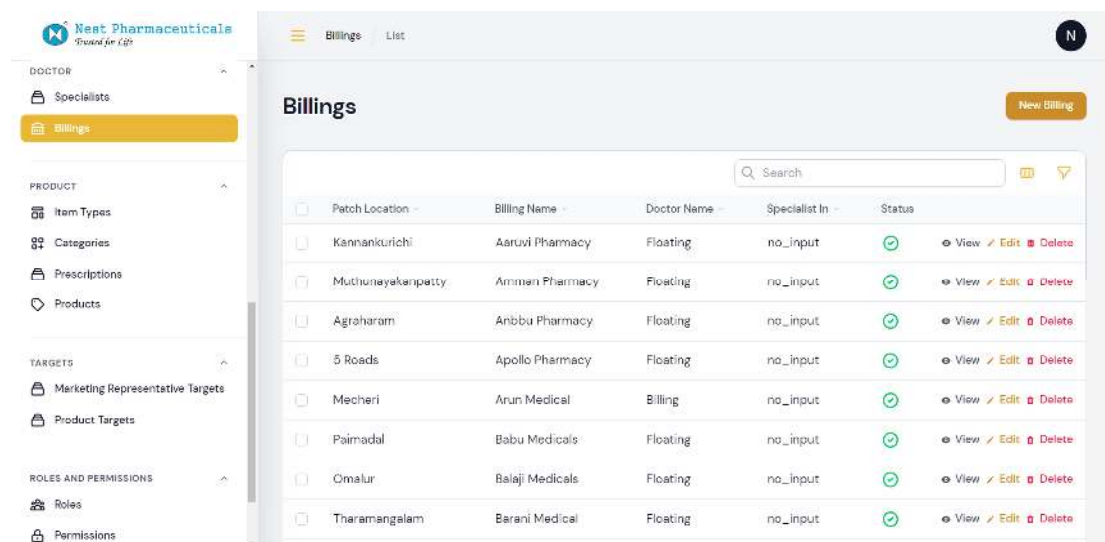
2.2.12.1 Create Stockist



Once the information for the necessary field is filled in. The Stockist will be created when the "Create" button is pressed.

2.2.13 Billings

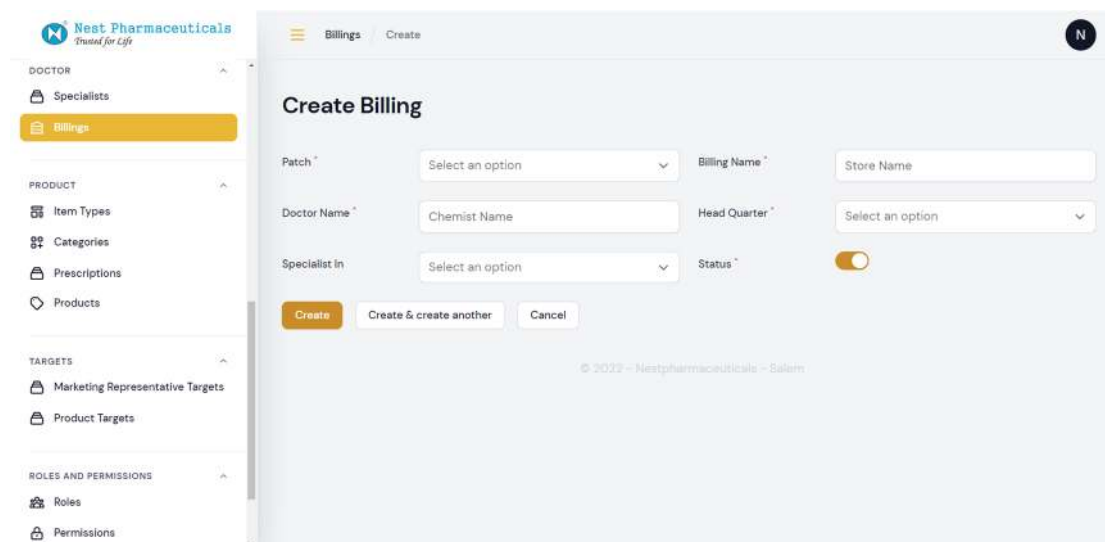
2.2.13.1 List Billings



<input type="checkbox"/>	Patch Location	Billing Name	Doctor Name	Specialist In	Status	
<input type="checkbox"/>	Kannankurichi	Aaravi Pharmacy	Floating	no_input	✔	View Edit Delete
<input type="checkbox"/>	Muthunayakanpetty	Amman Pharmacy	Floating	no_input	✔	View Edit Delete
<input type="checkbox"/>	Agraharam	Anbu Pharmacy	Floating	no_input	✔	View Edit Delete
<input type="checkbox"/>	5 Roads	Apollo Pharmacy	Floating	no_input	✔	View Edit Delete
<input type="checkbox"/>	Mecheri	Arun Medical	Billing	no_input	✔	View Edit Delete
<input type="checkbox"/>	Paimadal	Babu Medicals	Floating	no_input	✔	View Edit Delete
<input type="checkbox"/>	Omalur	Balaji Medicals	Floating	no_input	✔	View Edit Delete
<input type="checkbox"/>	Tharamangalam	Barani Medical	Floating	no_input	✔	View Edit Delete

This panel indicates the Billings along with Patch Location, Billing name, Doctor name, Specialist In and Status will be displayed.

2.2.13.2 Create Billings



Create Billing

Patch * Billing Name *

Doctor Name * Head Quarter *

Specialist In Status * ☒

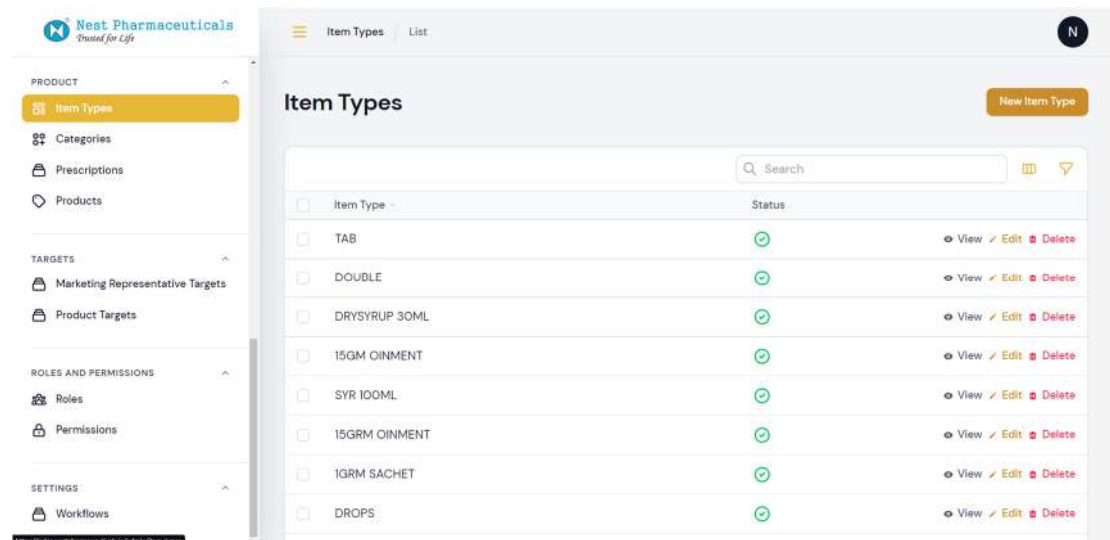
[Create](#) [Create & create another](#) [Cancel](#)

© 2022 - Nestpharmaceuticals - Salem

Once the information for the necessary field is filled in. The Billing will be created when the "Create" button is pressed.

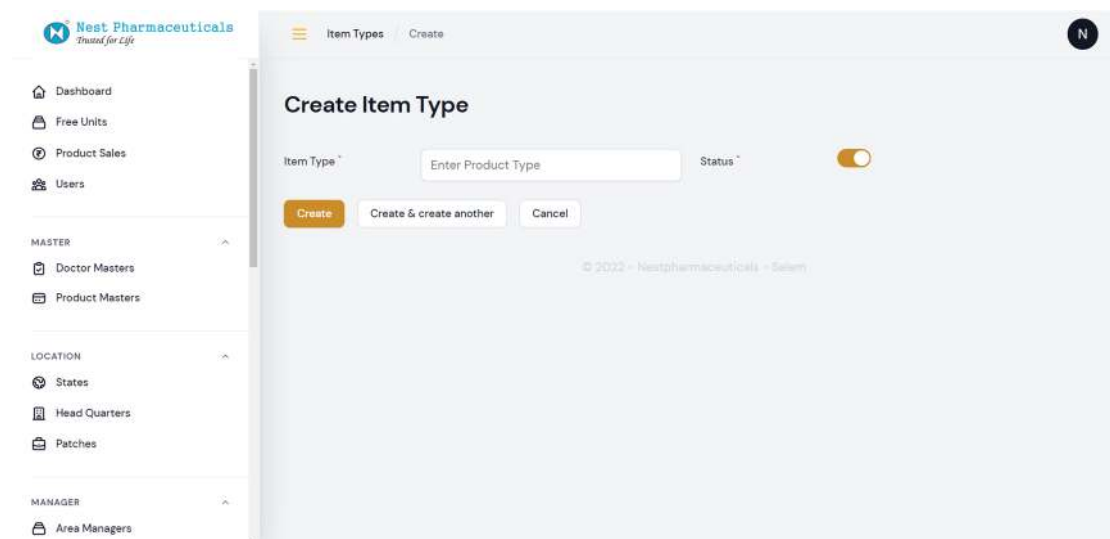
2.2.14 Item Types

2.2.14.1 List Item Types



This panel indicates the Item Type along with Item Type name and Status will be displayed.

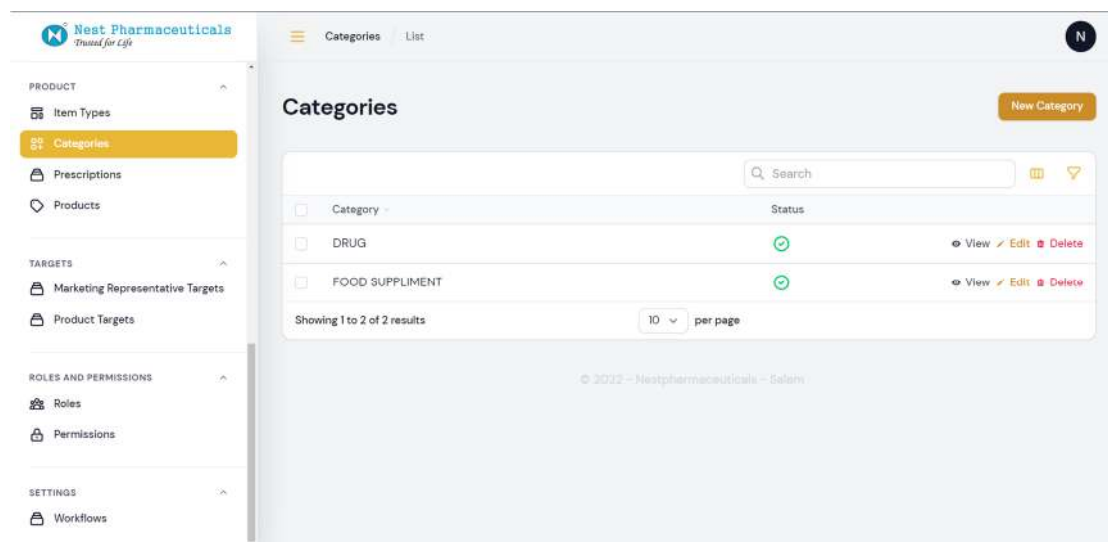
2.2.14.2 Create Item Type



Once the information for the necessary field is filled in. The Item Type will be created when the "Create" button is pressed.

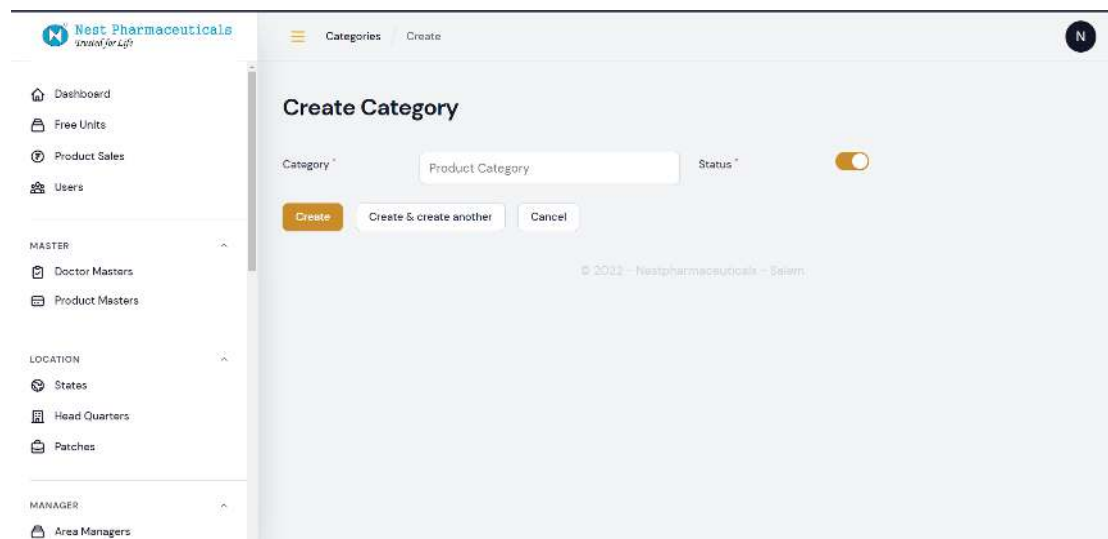
2.2.15 Categories

2.2.15.1 List Categories



This panel indicates the Categories along with Category name and Status will be displayed.

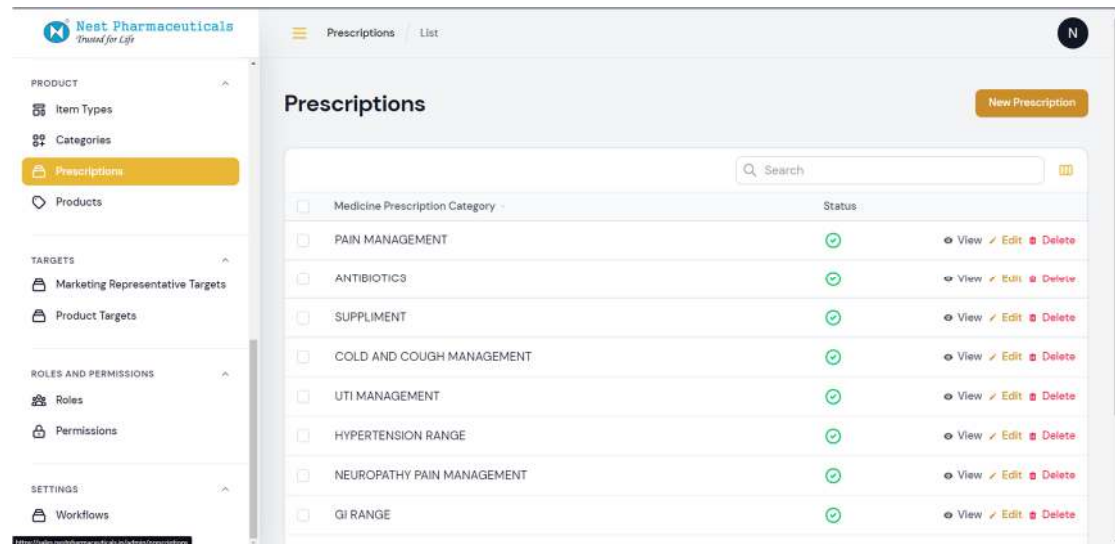
2.2.15.2 Create Category



Once the information for the necessary field is filled in. The Category will be created when the "Create" button is pressed.

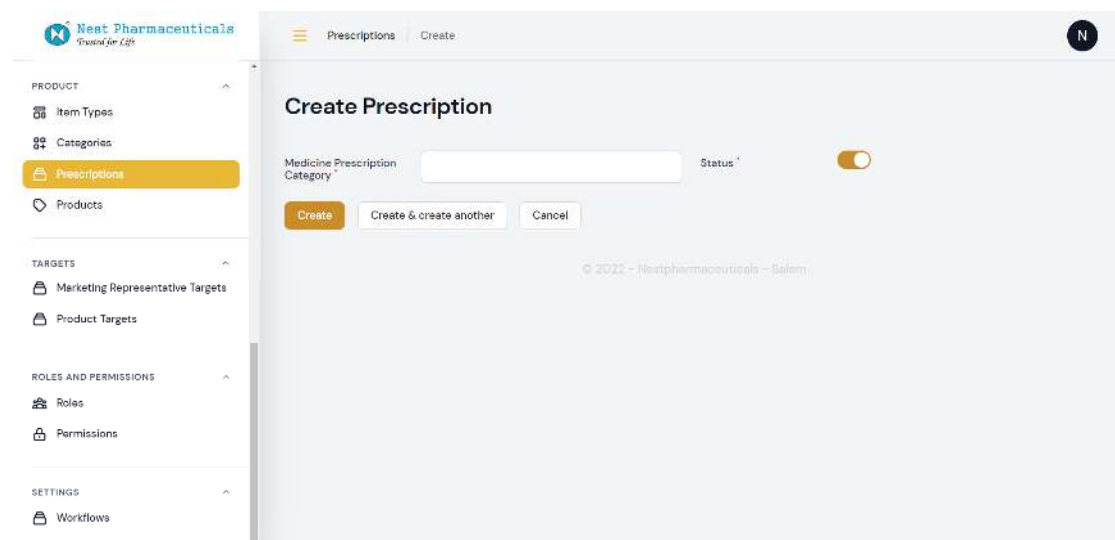
2.2.16 Prescriptions

2.2.16.1 List Prescriptions



This panel indicates the Prescriptions along with Medicine Prescription Category name and Status will be displayed.

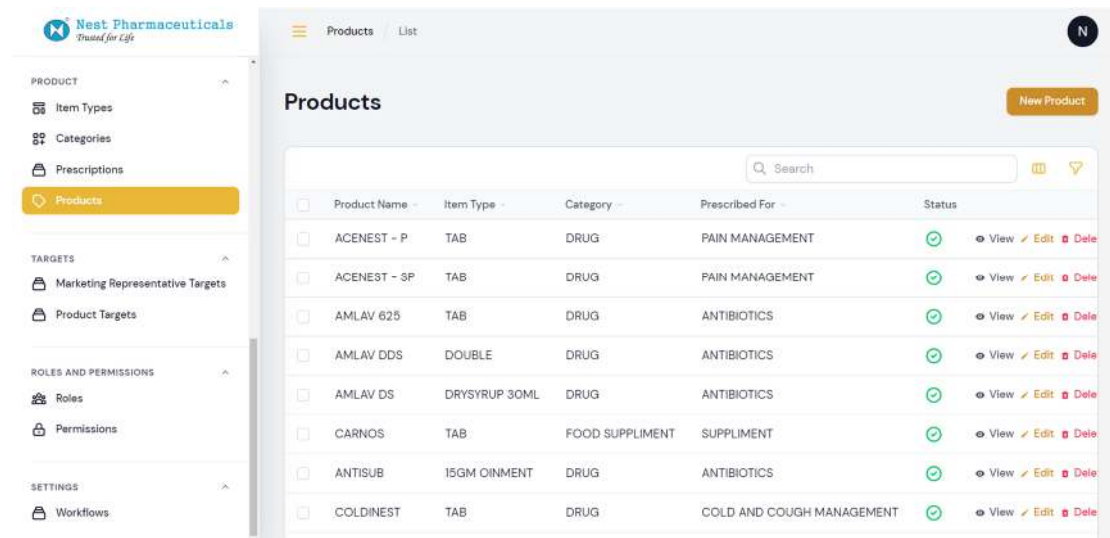
2.2.16.2 Create Prescriptions



Once the information for the necessary field is filled in. The Prescription will be created when the "Create" button is pressed.

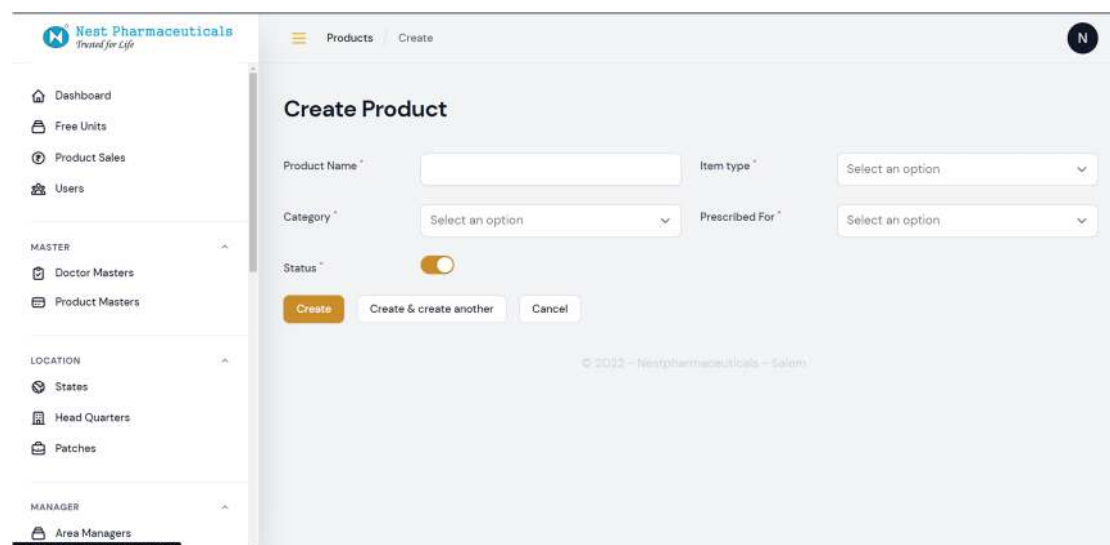
2.2.17 Product

2.2.17.1 List Product



This panel indicates the products along with Product name, Item Type, Category, prescribed for and Status will be displayed.

2.2.17.2 Create Product



Once the information for the necessary field is filled in. The product will be created when the "Create" button is pressed.

2.2.18 Marketing Representative Targets

2.2.18.1 List Marketing Representative Targets

The screenshot displays the 'Marketing Representative Targets' list. The table contains the following data:

Marketing Representative	Target	Month	Status
Jaffer	50,000	November 2022	On Track

Additional details visible in the screenshot include a search bar, a '10 per page' pagination indicator, and a 'View Edit Delete' action menu for the listed entry.

This panel indicates the Marketing Representative Targets along with Marketing Representative name, Target value, Month and Status will be displayed.

2.2.18.2 Create Marketing Representative Targets

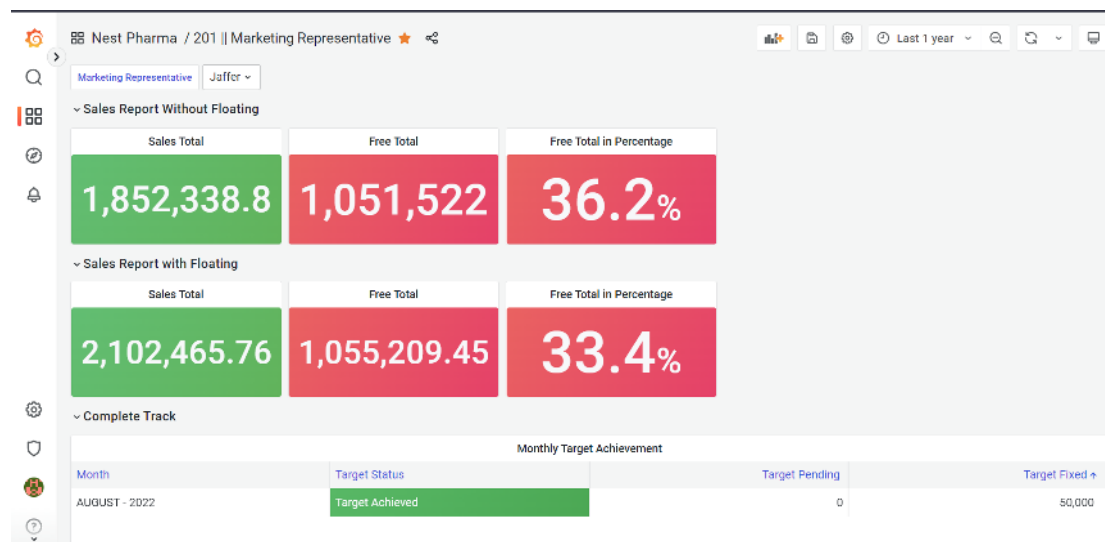
The screenshot shows the 'Create Marketing Representative Target' form. The fields are populated as follows:

- Marketing Representative: Jaffer
- Target Need To Achieve: 50000
- Month of Achievement: Nov 1, 2022
- Status: On Track

The form includes 'Create', 'Create & create another', and 'Cancel' buttons at the bottom.

Once the information for the necessary field is filled in. The Marketing Representative Targets will be created when the "Create" button is pressed.

To view the Marketing Representative Targets, Achieved or not visit <https://dashboard.nestpharmaceuticals.in/>.



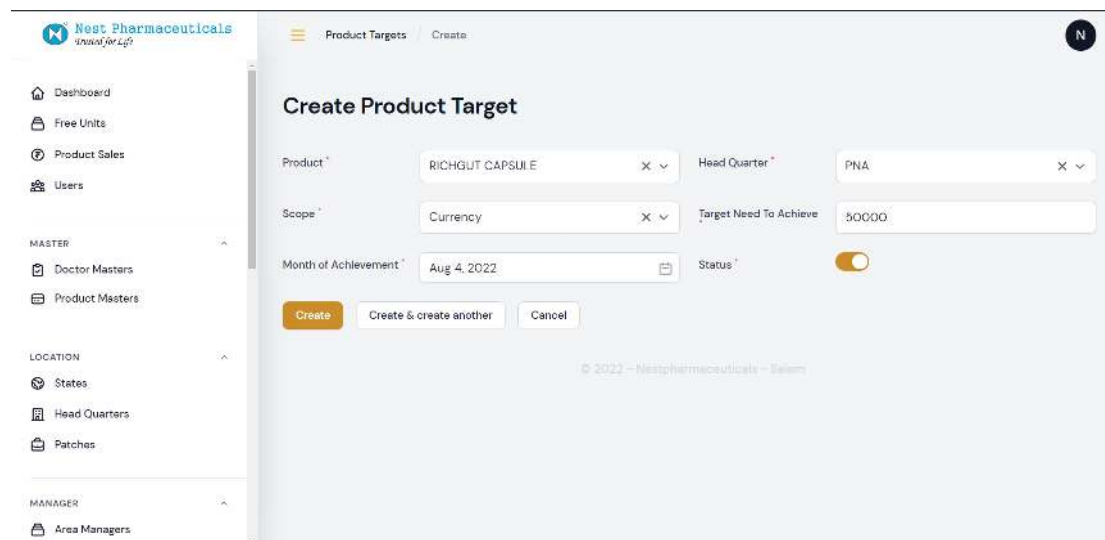
2.2.19 Product Target

2.2.19.1 List Product Target

Product Name	Head Quarters	Target	Month	Status
RICHGUT CAPSULE	Perinthalamanna	50,000	August 2022	View

This panel indicates the Product Targets along with Product Name, Head Quarters, Target, Month and Status will be displayed.

2.2.19.2 Create Product Target



The screenshot shows the 'Create Product Target' form within the Nest Pharmaceuticals application. The left sidebar contains a navigation menu with categories: Dashboard, Free Units, Product Sales, Users, MASTER (Doctor Masters, Product Masters), LOCATION (States, Head Quarters, Patches), and MANAGER (Area Managers). The main form area is titled 'Create Product Target' and includes the following fields:

- Product ***: Dropdown menu with 'RICHGUT CAPSULE' selected.
- Head Quarter ***: Dropdown menu with 'PNA' selected.
- Scope ***: Dropdown menu with 'Currency' selected.
- Target Need To Achieve**: Text input field containing '50000'.
- Month of Achievement ***: Date picker showing 'Aug 4, 2022'.
- Status ***: Toggle switch currently turned on.

At the bottom of the form are three buttons: 'Create' (highlighted in orange), 'Create & create another', and 'Cancel'. A copyright notice '© 2022 - Nestpharmaceuticals - Salem' is visible at the bottom center of the form area.

Once the information for the necessary field is filled in. The product Target will be created when the "Create" button is pressed.

2.2.20 Developers Handling Panels

Roles, Permissions and Workflows

These panels are handled by developers.

The image displays three screenshots of the Nest Pharmaceuticals web application, each showing a different panel under the 'ROLES AND PERMISSIONS' section. The left sidebar contains a navigation menu with categories: PRODUCT (Item Types, Categories, Prescriptions, Products), TARGETS (Marketing Representative Targets, Product Targets), ROLES AND PERMISSIONS (Roles, Permissions), and SETTINGS (Workflows). The main content area shows the selected panel.

Roles Panel

The Roles panel displays a table of roles with columns: ID, Name, and Guard Name. A search bar is at the top right. A 'New Role' button is in the top right corner.

ID	Name	Guard Name	View	Edit
1	User User	web	View	Edit
2	User Manager	web	View	Edit
3	User Admin	web	View	Edit
4	Student User	web	View	Edit
5	Student Manager	web	View	Edit
6	Student Admin	web	View	Edit
7	Role User	web	View	Edit
8	Role Manager	web	View	Edit

Permissions Panel

The Permissions panel displays a table of permissions with columns: ID, Name, and Guard Name. A search bar is at the top right. A 'New Permission' button is in the top right corner.

ID	Name	Guard Name	View	Edit
1	view permissions	web	View	Edit
2	viewAny permissions	web	View	Edit
3	create permissions	web	View	Edit
4	edit permissions	web	View	Edit
5	delete permissions	web	View	Edit
6	view roles	web	View	Edit
7	viewAny roles	web	View	Edit
8	create roles	web	View	Edit

Workflows Panel

The Workflows panel displays a table of workflows with columns: Name and Model. A search bar is at the top right. A 'New workflow' button is in the top right corner.

Name	Model	Edit
Sale	ProductSale	Edit

© 2023 - NestPharmaceuticals - Salem

2.3 *User Classes and Characteristics*

To the fullest extent possible, this software features administrator rights. This will experience the effects of the 2Auth security feature's high level of security. they bought for and having the following product they were going to buy. the main frame of the software to categorize to the admin to manage the resources

2.4 *Design and Implementation Constraints*

As long as the permissions are allowed, the administrator of this software can access and modify the data. Although the developers have the super admin privilege, which allows them to interface the software's backdoor, developers must handle severe crashes to enable the debugger and address the issue correctly. Maintaining the specified required standards is a constraint that the system may be subject to.

2.5 *User Documentation*

An ultimate guide is included in the user manuals and is available at the link below.
<https://sales.nestpharmaceuticals.in/admin>.

2.6 *Assumptions and Dependencies*

Two Oracle Autonomous Databases with potent tools like Oracle APEX and Oracle SQL Developer are used in this software as part of the Oracle Cloud Free Tier. Oracle may alter its free tier infrastructure due to any constraint, which could result in a server going down or becoming unstable. If business rules are changed in some cases without informing the developer, the software may lead to functionality fail.

3 **System Features**

Both mobile and web responsiveness are present on this website. The job flow, which is most necessary, is added. where the managing director will update the information regarding the quantity of goods sold to the dealers. And the Administrator looks into the query regarding the sold product and either approves or rejects it with remarks. If the Administrator rejects the request, the Managing Director with earlier comments will take responsibility. Until the administrator approves the specific query, this flow will loop.

3.1 *Workflow and Dashboard*

Nest-Dash is a dashboard that helps you monitor and analyze your business. It's the only dashboard you'll ever need, with everything from your sales to your marketing. With Nest-Dash, you'll have a clear view of what's happening in your business and how to make it better.

3.1.1 **Description and Priority**

The Managing Director uses this software dashboard for data updating as well as the extensive business analytics made in it. Then, Garfana, a multi-platform open source analytics and visual analytics web application, displayed the data analyses. The primary concern feature will be the company's workflow.

3.1.2 **Stimulus/Response Sequences**

Data entering and making out updating will be done first in the software. Then, the data visualization is carried out on the Grafana dashboard, which supports various authentication techniques like LDAP and OAuth and enables user-to-organization mapping. Garfana user are given view-only mode rights as a condition in order to access databases.

3.1.3 **Functional Requirements**

The product sales fields are included in the summary of each head office's managing directors. They update the stockist name, billing name, name of the drug or product they sold, number of sales, number of free units given, and date of distribution. which each constraint has its own uniqueness. This must first be updated in the database before the data in the fields, Stockist, and Billing address can be updated. The information of the product's name, type, category, MRP, PTS, and PTR should be determined.

4 External Interface Requirements

4.1 *User Interfaces*

4.2 *Hardware Interfaces*

This software operates entirely on cloud servers, with some assistance from hardware interfaces. Interfaces with Arm-based Ampere A1 cores and 24 GB of memory that may be used for 1 VM or up to 4 VMs, each with 3,000 OCPU hours and 18,000 GB, are also included.

4.3 *Software Interfaces*

The dashboard initially displays the sales analytics. The software displays a list of billing fields in a portion of Billings. The billing fields are contained in Doctor Masters along with the headquarters address under stockist and sales manager. The list of products has been displayed in the Product Masters. The Managing Director is allowed to enter sales figures in addition to the mandatory areas as part of product sales. The data for the Head Quarters, States, and Patches is ready to be created and used. Additionally, it includes stockists and sales manager data in the sales manager section. The associated items for the various item types and categories are kept in the Production Environment.