

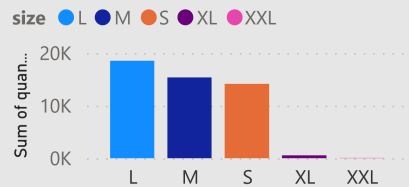


Pizza Sales Report

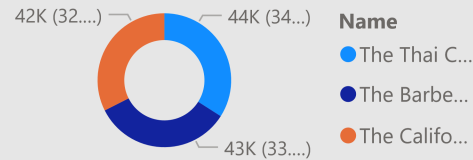
21K

Total orders

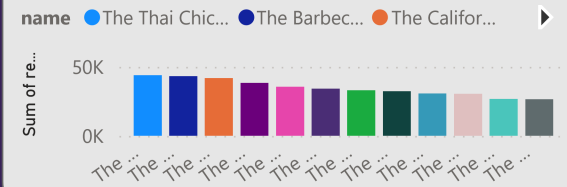
Most common pizza size ordered



Top 3 most ordered pizza types based on revenue



Sum of revenue by name and name



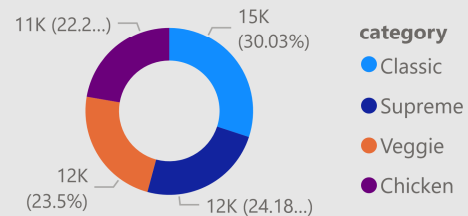
827K

Total Pizza Sales

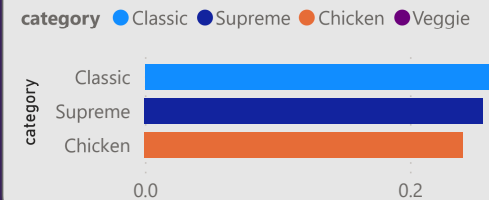
Top 5 most ordered pizza types along with their quantities

Pizza	Quantity
The Barbecue Chicken Pizza	2432
The Classic Deluxe Pizza	2453
The Hawaiian Pizza	2422
The Pepperoni Pizza	2418
The Thai Chicken Pizza	2371

Find the total quantity of each pizza category ordered



Percentage contribution of each pizza type to total revenue



Highest-priced pizza

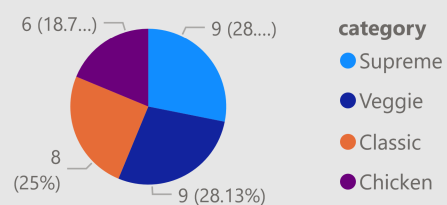
36

The Greek Pizza

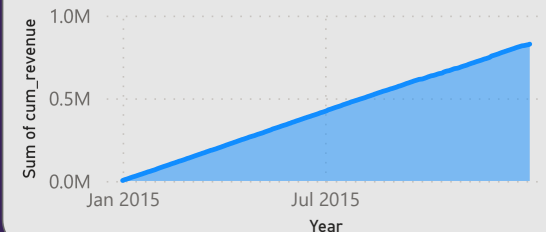
Determine the distribution of orders by hour of the day

Hour	count
9	1
10	8
11	1231
12	2520
13	2455

Find the category-wise distribution of pizzas



Cumulative revenue generated over time



138

Average Per Day Order