



Healthcare Analysis Dashboard

A-

AB-

B-

O-

A+

AB+

B+

O+

Patients

5971

Revenue

173M

Avg Billing

25K

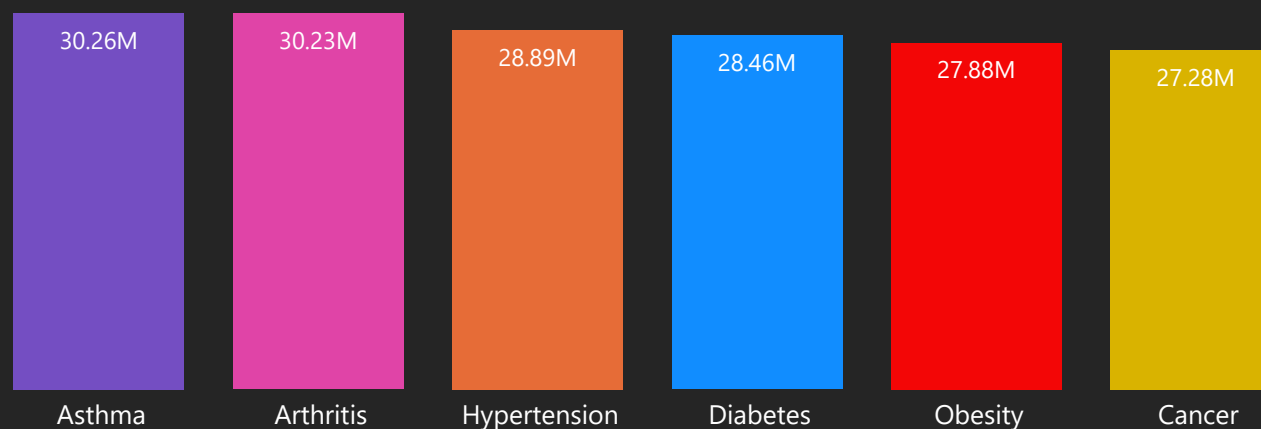
Avg Stay

15.25

Avg Age


51.57

Condition Wise Revenue

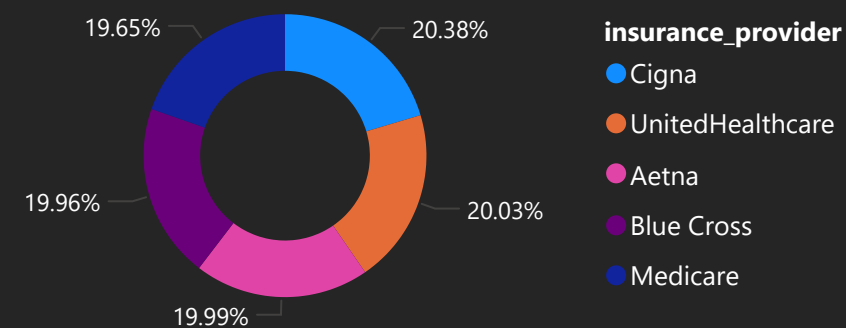


doctor	Total_Revenue
Joe Rivera	1,02,863.96
Robert Smith	1,03,486.11
Mary Anderson	1,05,306.21
David Flores	1,05,347.84
Michelle Torres	1,06,352.32
Nicole Brown	1,09,764.16
Joseph Harris	1,12,866.12
Michael Martin	1,15,437.91
Jennifer Martin	1,25,990.51
Jonathan Cabrera	1,33,722.47
Total	11,21,137.61

Revenue by hospital



Insurance Shares




Revenue Trend

Abnormal

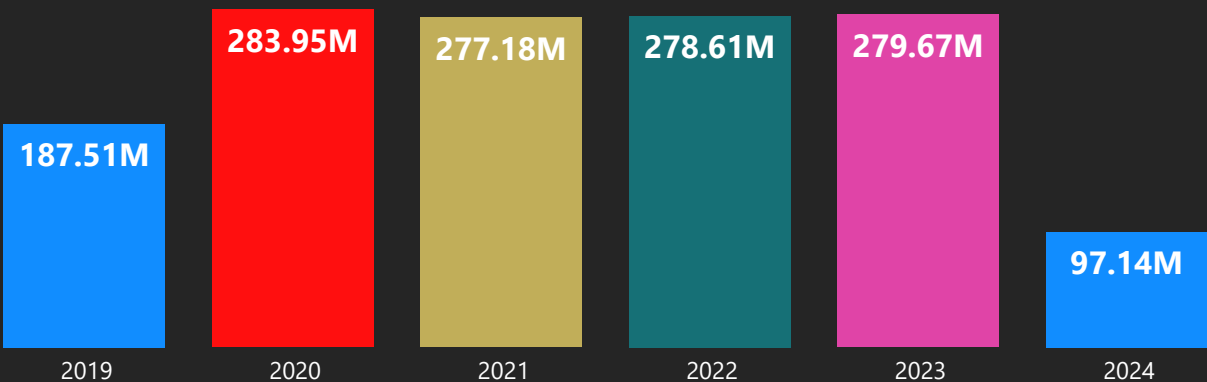
Inconclusive

Normal

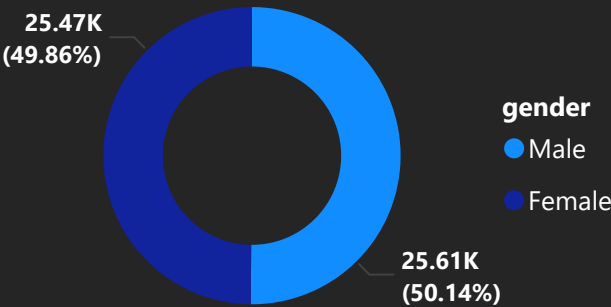
Revenue by Admission



Revenue By Year



Gender VS Average Billing



Revenue Per Patient

