

List View Control

List View Example: Report

| Name | Breed | Gender | Price |
|--------------------|----------------|--------|----------|
| C Oscar | Siamese | Male | \$175.00 |
| D Caesar | Poodle | Male | \$300.00 |
| C Molly | Tabbie | Female | \$50.00 |
| C Brutus | Manx | Male | \$250.00 |
| D Portia | Mastiff | Female | \$500.00 |
| D Pompey | Mixed | Male | \$80.00 |
| D Calpurnia | Boston terrier | Female | \$700.00 |

View
Report

OK

List View Example: ICON VIEW

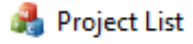
View
Icon

OK

List View Example: LIST VIEW

View
List

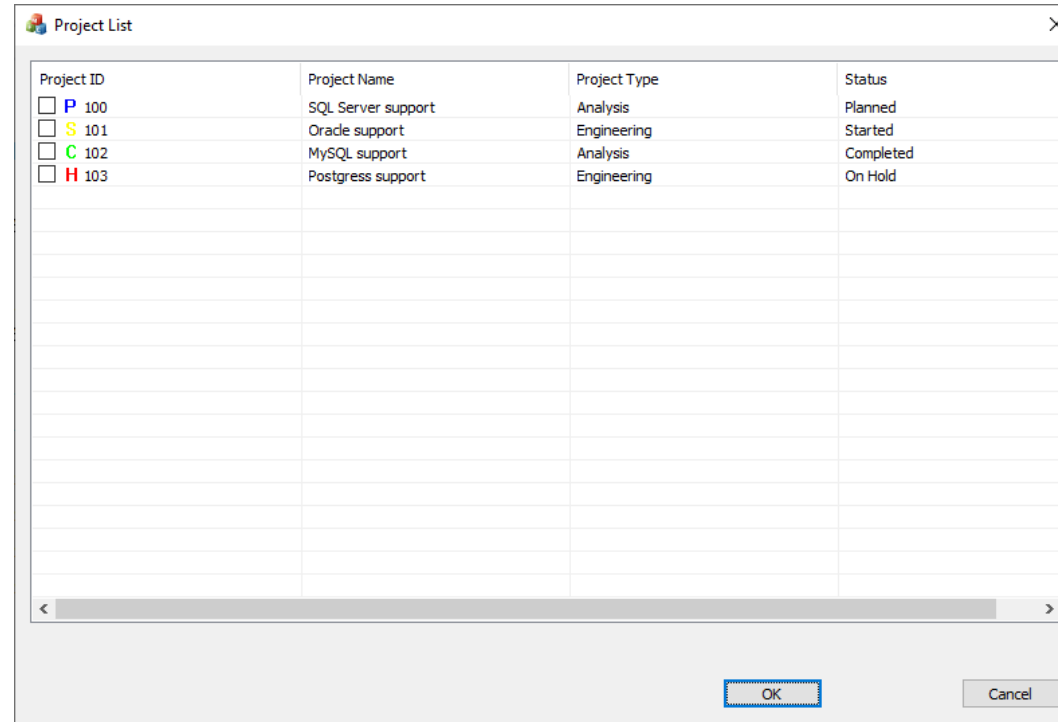
OK

[illegible]

OK

Cancel

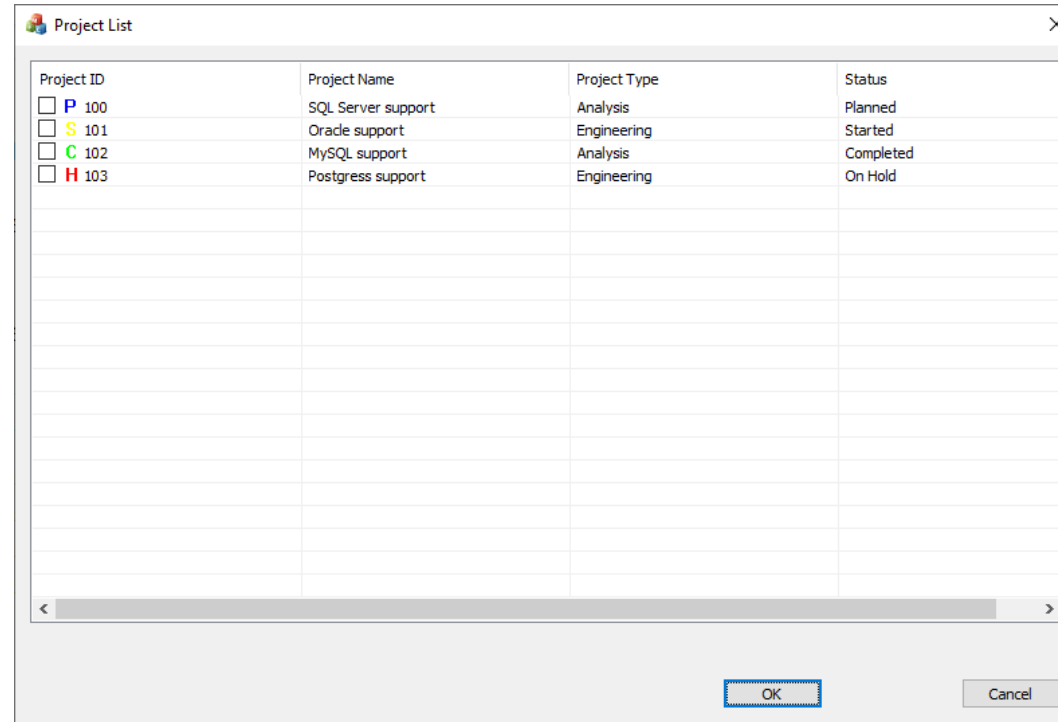
Configure the Style



```
ClistCtrl::ModifyStyle(0, LVS_REPORT, LVS_SMALLICON);
```

```
CListCtrl:: SetExtendedStyle(LVS_EX_GRIDLINES | LVS_EX_FULLROWSELECT  
                             | LVS_EX_CHECKBOXES);
```

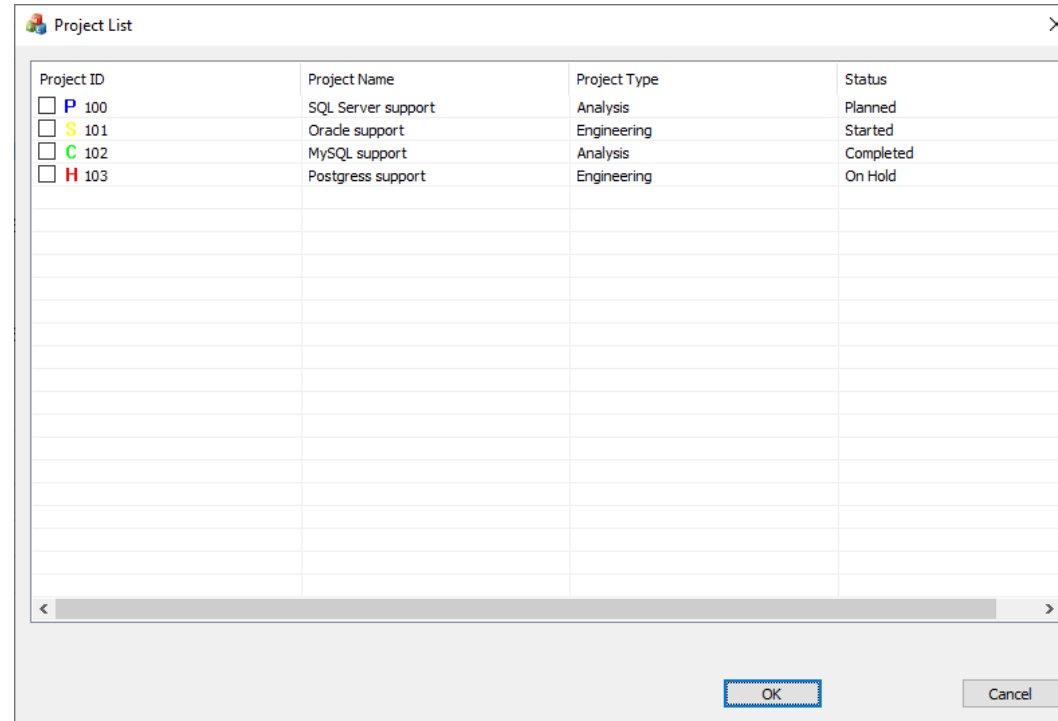
Add Columns



```
//insert columns
```

```
CListCtrl::InsertColumn(0, _T("Project ID"), LVCFMT_LEFT, 200);
CListCtrl::InsertColumn(1, _T("Project Name"), LVCFMT_LEFT, 200);
CListCtrl::InsertColumn(2, _T("Project Type"), LVCFMT_LEFT, 200);
CListCtrl::InsertColumn(3, _T("Status"), LVCFMT_LEFT, 200);
```

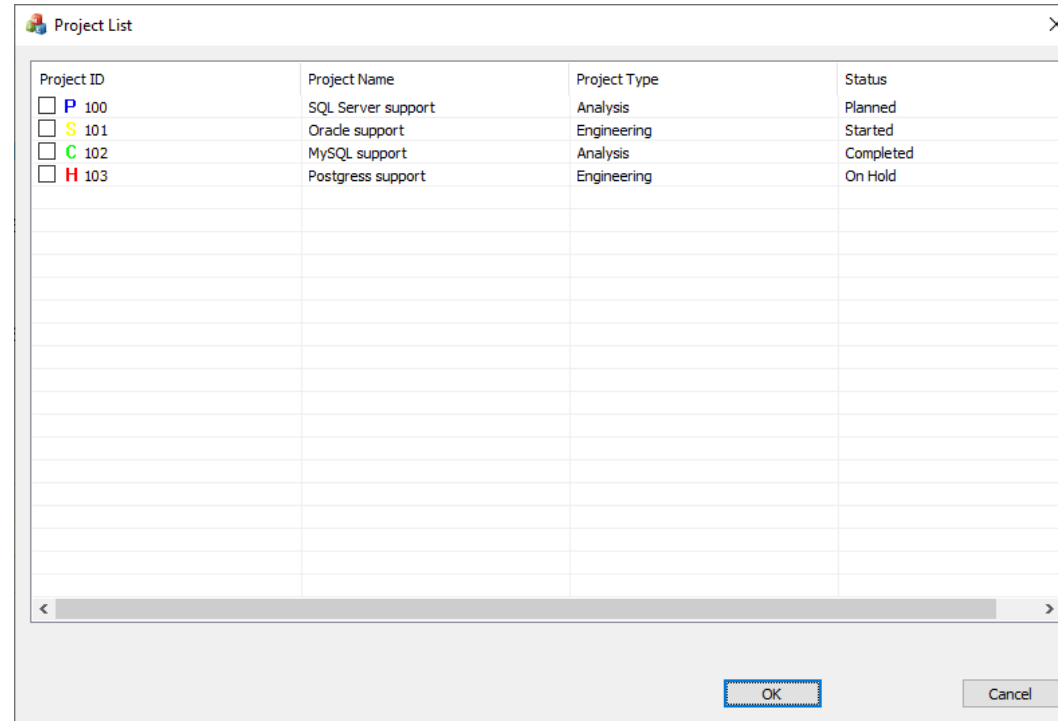
Add Rows



```
int nIndex = CListCtrl::InsertItem(GetItemCount(), _T(""), nIndex);
```

```
LVITEM item = {0};
item.iItem = nIndex;
item.iSubItem = 0;
item.mask = LVIF_TEXT;
item.pszText = szProjectId.GetBuffer();
CListCtrl::SetItem(&item);
```

Use Icon Images



```
CImageList::Create(IDB_BITMAP_ID, 16, 16, RGB(255, 255, 255));
CListCtrl::SetImageList(&m_images, LVSIL_SMALL);
```