

**Industrial Internship Report on
Library Management System**

**Prepared by
VIKASH KUMAR SINGH**

Executive Summary

This report provides details of the Industrial Internship provided by upskill Campus and The IoT Academy in collaboration with Industrial Partner UniConverge Technologies Pvt Ltd (UCT).

This internship was focused on a project/problem statement . We had to finish the project including the report in 6 weeks' time.

My project was Helps in maintaining an organized inventory of all the books, journals, and other materials available in the library. It includes details like titles, authors, genres, and availability status.

This internship gave me a very good opportunity to get exposure to Industrial problems and design/implement solution for that. It was an overall great experience to have this internship.

TABLE OF CONTENTS

1	Preface	3
2	Introduction	8
2.1	About Library Management System	Error! Bookmark not defined.
2.2	About Library Management System	Error! Bookmark not defined.
2.3	Objective	Error! Bookmark not defined.
2.4	Reference	10
2.5	Glossary	Error! Bookmark not defined.
3	Problem Statement	11
4	Existing and Proposed solution	Error! Bookmark not defined.
5	Proposed Design/ Model	12
5.1	High Level Diagram (if applicable)	Error! Bookmark not defined.
5.2	Low Level Diagram (if applicable)	Error! Bookmark not defined.
5.3	Interfaces (if applicable)	Error! Bookmark not defined.
6	Performance Test	Error! Bookmark not defined.
6.1	Test Plan/ Test Cases	Error! Bookmark not defined.
6.2	Test Procedure	Error! Bookmark not defined.
6.3	Performance Outcome	Error! Bookmark not defined.
7	My learnings	15
8	Future work scope	Error! Bookmark not defined.

1 Preface

The development and implementation of a Library Management System (LMS) are crucial in transforming the traditional operations of a library into a more streamlined, efficient, and user-friendly experience. This project report outlines the conceptualization, design, and realization of an LMS tailored to meet the diverse needs of modern libraries.

Career Development

Internships are pivotal in bridging the gap between academic knowledge and real-world application. They provide students and early career professionals with the opportunity to gain hands-on experience, develop practical skills, and understand industry dynamics. Internships play a crucial role in career development for several reasons:

1. **Practical Experience:** Internships offer a chance to apply theoretical knowledge in real-world scenarios, enhancing understanding and competence in specific fields.
2. **Skill Development:** They help in developing essential professional skills such as problem-solving, project management, and technical expertise.
3. **Networking:** Internships enable individuals to build professional relationships and networks, which can be beneficial for future career opportunities.
4. **Career Exploration:** They provide insights into various roles and industries, helping individuals make informed career choices.
5. **Employability:** Relevant internships on a resume can significantly improve job prospects by showcasing practical experience and a proactive approach to learning.

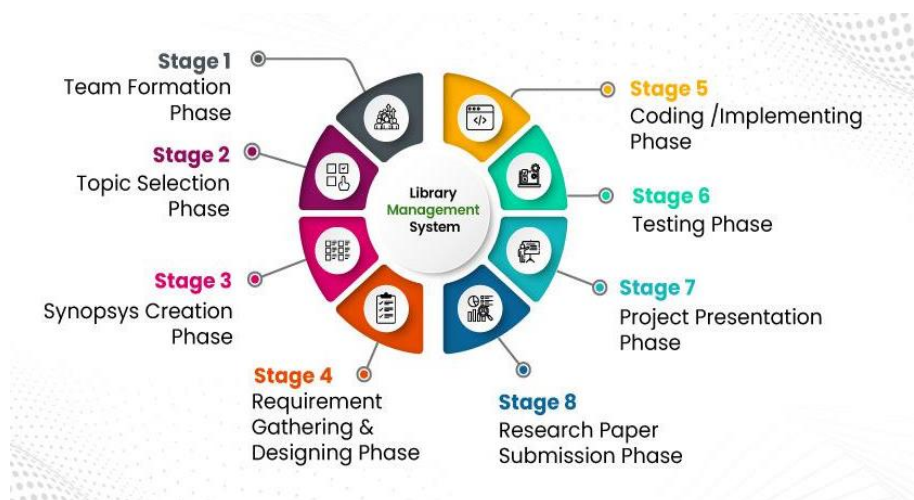
Brief about Your project/problem statement.

The Library Management System (LMS) project is designed to create a comprehensive, user-friendly solution that automates and streamlines the various functions of a library. The primary goals of this project are to enhance the efficiency of library operations, improve user experience, and facilitate better resource management.

For the purpose of this answer, let's focus on a specific module in the Library Management System project: the "Book Checkout and Return Module." This module aims to provide library staff and patrons with a simple and efficient way to borrow and return books. The main objectives here are:

1. **User Authentication:** Allow library staff and registered patrons to log in securely to access the checkout and return features.
2. **Book Checkout:** Enable library staff to check out books to registered patrons. This involves verifying the availability of the book, recording the due date, and associating the borrowed book with the patron's account.
3. **Book Return:** Allow patrons to return borrowed books easily. The system should verify the book's condition and update the patron's record to indicate the return.
4. **Overdue Management:** Implement a system for tracking overdue books and generating overdue notices for patrons.
5. **Fine Calculation:** Calculate fines for late returns, if applicable, based on predefined rules and notify patrons of fines incurred.
6. **Reservation Handling:** Allow patrons to reserve books that are currently checked out. When the reserved book is returned, notify the patron who made the reservation.
7. **Inventory Update:** Ensure that the system updates the inventory count of books in real-time as books are checked out and returned.
8. **Reporting:** Provide reporting capabilities to library administrators to track usage statistics, identify popular books, and monitor overdue items.

Program was planned



Your Learnings and overall experience

- **Project Management:**
 - Requirement Gathering: Understanding the importance of clear and detailed requirement analysis to ensure the project meets the needs of the library and its users.
 - Planning and Scheduling: Learning to create realistic timelines and manage project phases effectively, from design to deployment.
- **Technical Skills:**
 - Database Management: Gaining expertise in designing and managing databases using systems like MySQL or PostgreSQL.
 - Programming: Enhancing coding skills in languages such as Python, Java, or PHP, essential for backend development.
 - Web Development: Improving proficiency in HTML, CSS, and JavaScript for creating user-friendly interfaces.
 - System Integration: Learning to integrate third-party library management software like Koha or Evergreen, if necessary.
- **Software Development Lifecycle (SDLC):**
 - Design and Architecture: Understanding the principles of software design and architecture, crucial for creating scalable and maintainable systems.
 - Implementation: Gaining hands-on experience in developing the LMS, focusing on both functionality and usability.
 - Testing and Debugging: Learning the importance of thorough testing to identify and fix bugs, ensuring the system's reliability and performance.
- **User Experience (UX) Design:**
 - User-centred Design: Realizing the significance of designing interfaces that are intuitive and easy to use for both library staff and patrons.
 - Feedback Incorporation: Learning to gather and incorporate user feedback to continuously improve the system.
 - Data Management and Reporting:
 - Data Accuracy: Understanding the importance of maintaining accurate and up-to-date data for effective library management.
 - Analytics and Reporting: Developing skills in generating reports and analyzing data to support decision-making processes.

➤ **Collaboration and Communication:**

- Teamwork: Experiencing the benefits of collaborative efforts, sharing knowledge, and working towards a common goal.
- Stakeholder Communication: Learning to communicate effectively with stakeholders, including library staff and users, to understand their needs and gather feedback.

➤ **Overall Experience:**

Working on the Library Management System project has been a rewarding and enriching experience. It provided a comprehensive learning platform, combining theoretical knowledge with practical application

Message to Juniors and Peers

Dear Juniors and Peers,

As I reflect on my journey with the Library Management System (LMS) project, I am filled with gratitude and pride for the learnings and experiences it has afforded me. I want to share some insights and advice that I hope will inspire and guide you in your academic and professional endeavors.

Focus on Skills Development:

➤ **Technical Proficiency:**

Build strong foundations in database management, programming languages, and web development. These skills are crucial for any software development project.

➤ **User-Centered Design:**

Always prioritize the end-users. A system is only as good as its usability. Engage with users, gather feedback, and iterate based on their needs and challenges.

➤ **Data Management:**

Learn to manage and analyze data effectively. Accurate data is the backbone of any system, enabling informed decision-making and efficient operations.

The Library Management System project has been a remarkable journey, and I am confident that with dedication, curiosity, and hard work, you too can achieve great things. Embrace the challenges, cherish the learning experiences, and always strive for excellence.

Best of luck in your endeavours!

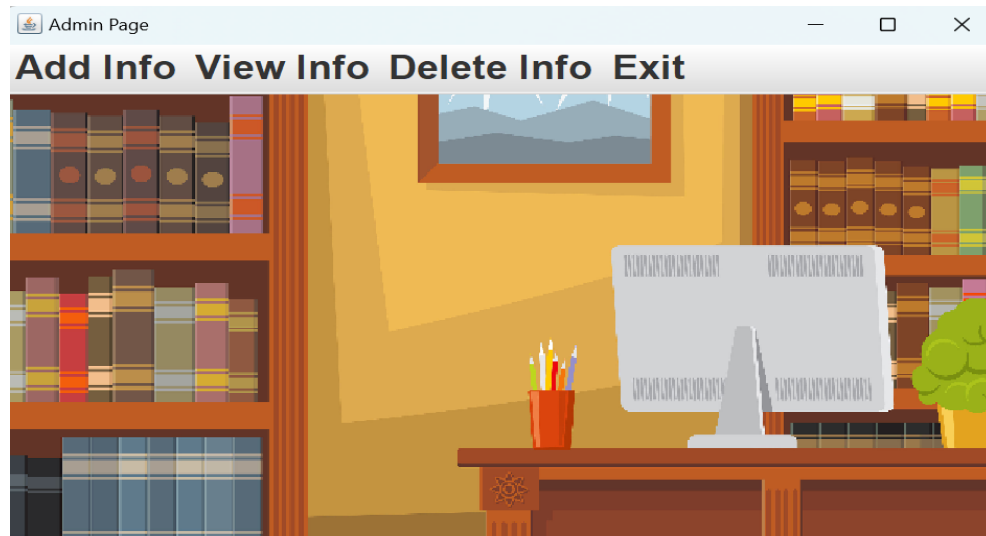
Warm regards,

VIKASH KUMAR SINGH

1. Introduction

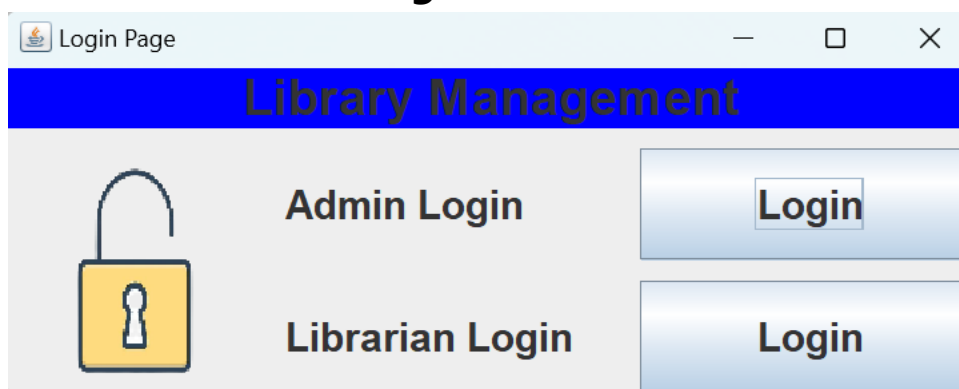
Library Management System

Libraries have always been pivotal in providing knowledge and fostering learning across communities. Traditionally, libraries managed their resources manually, a method that, while effective, was often time-consuming and prone to errors. With the advent of technology, the need for a more efficient, accurate, and user-friendly method of managing library operations became apparent. This led to the development of the Library Management System (LMS).



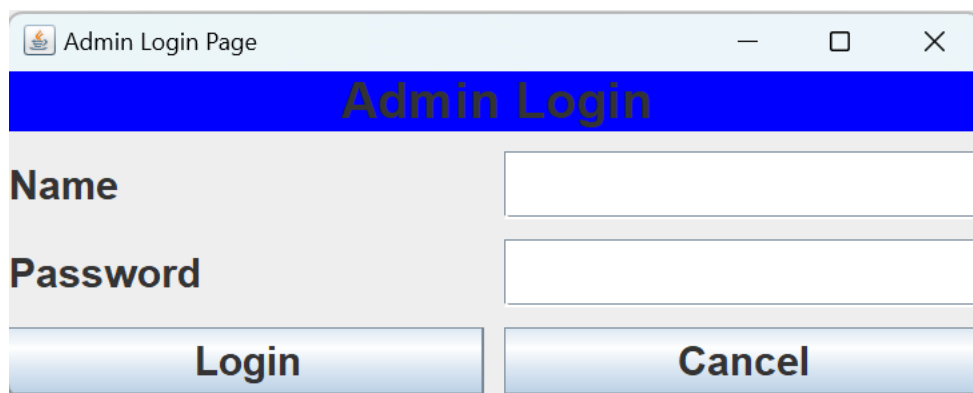
- It has features to
 - Add Info
 - View Info
 - Delete Info
 - Add student
 - Delete Student

Login Module



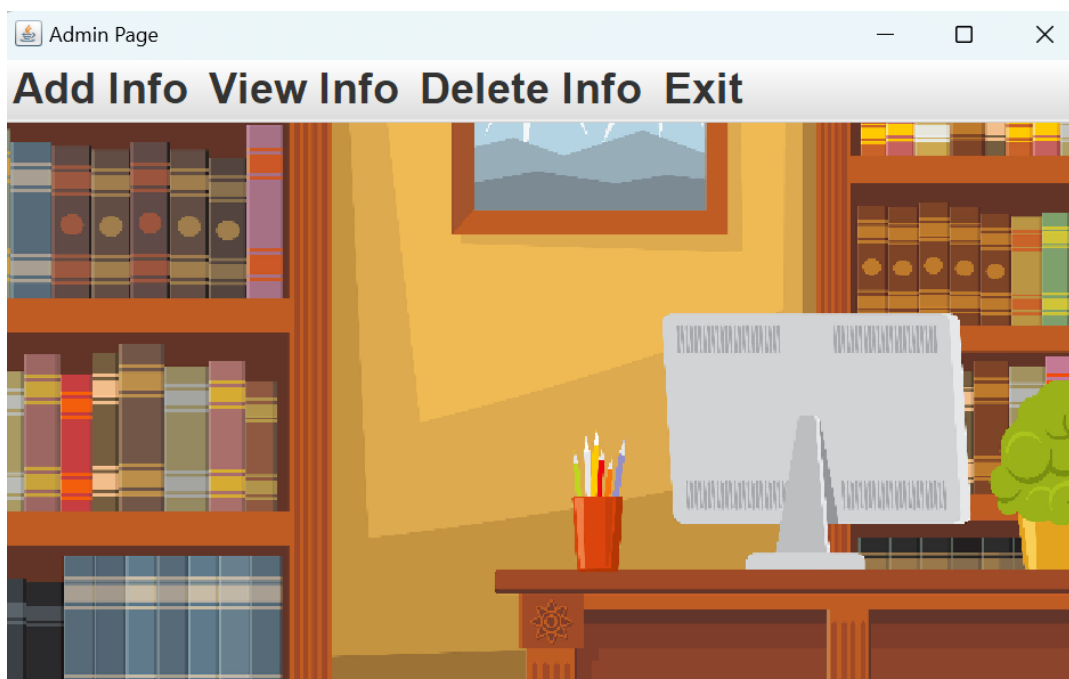
Admin Login

Admin Login

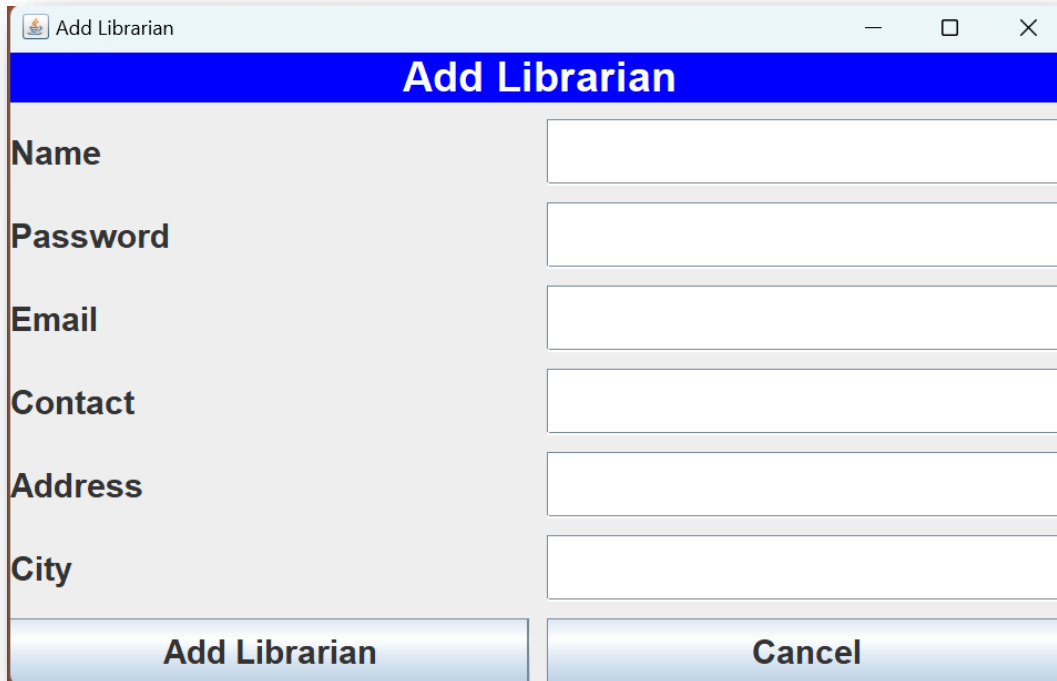


A screenshot of a web browser window titled "Admin Login Page". The page has a blue header with the text "Admin Login" in white. Below the header, there are two input fields: "Name" and "Password". At the bottom of the page, there are two buttons: "Login" and "Cancel".

Admin Page



Add Librarian



The screenshot shows a web browser window titled "Add Librarian". The form has a blue header bar with the text "Add Librarian". Below the header, there are six input fields with labels: "Name", "Password", "Email", "Contact", "Address", and "City". At the bottom of the form, there are two buttons: "Add Librarian" and "Cancel".

Reference

- www.w3school.com
- www.tutorialspoint.com
- www.youtube.com
- www.Chatgpt.com

Library Management System (LMS) Terms and Acronyms

- **Library Management System (LMS):**
 - A software application used to manage and automate library operations such as cataloging, circulation, and user management.
- **Catalog Management:**
 - The process of organizing and maintaining the library's inventory of materials, including books, journals, and other resources.
- **Member Management:**

- The function of managing library members' information, including their personal details, borrowing history, and membership status.
- **Circulation Management:**
 - The management of the borrowing, returning, and renewing of library materials, including handling fines and overdue items.
- **OPAC (Online Public Access Catalog):**
 - An online system that allows users to search for and access information about library materials remotely.
- **Dewey Decimal Classification (DDC):**
 - A library classification system used to organize materials based on subject matter, typically found in public and school libraries.
- **Library of Congress Classification (LCC):**
 - A classification system used primarily in academic and research libraries to organize materials by subject.
- **Self-Service Kiosk:**
 - An automated station that allows users to perform tasks such as checking out and returning materials independently.
- **Interlibrary Loan (ILL):**
 - A service that facilitates borrowing materials from other libraries when they are not available in the user's own library.
- **Usage Statistics:**
 - Data that tracks and analyzes the usage patterns of library resources, helping to understand borrowing trends and resource demand.

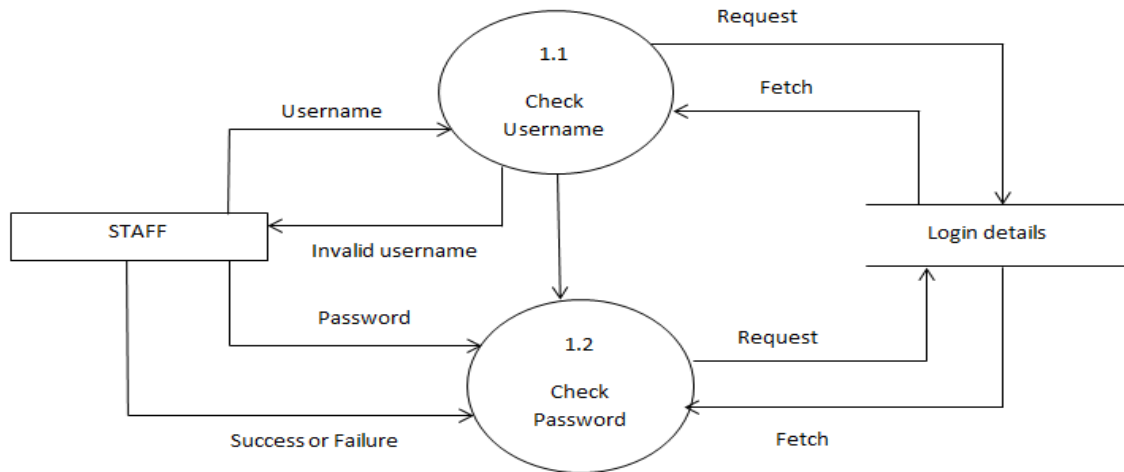
2 Problem Statement

- The problem faced is that library users require an efficient method to find a specific book or keyword(s) within a book given a continuously expanding library. Efficiency requires that the processing time should stay relatively the same even as the library contents increases.
- Libraries are used to store books, but require a system to navigate to a specific book or specific content within a book.
- Code submission (<https://github.com/vikash6299/Library-Management-System/tree/master/src/Library>)
- Report submission (Github link) : first make placeholder, copy the link.

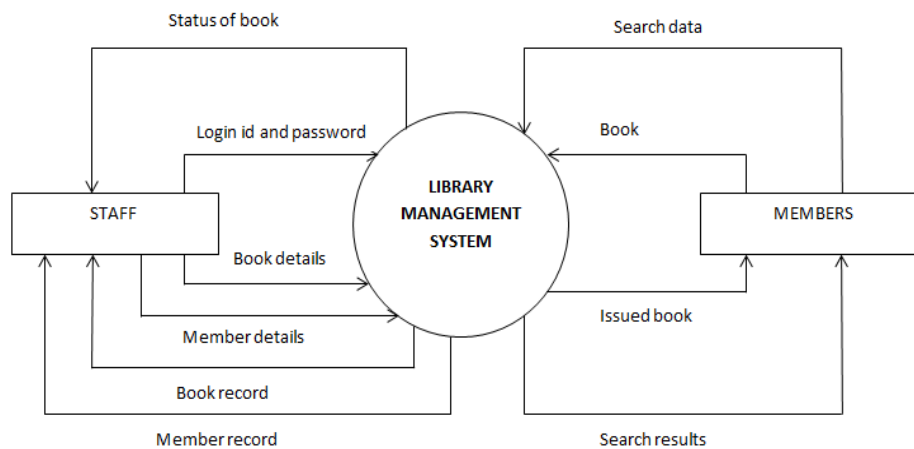
Proposed Design/ Model

CONTEXT LEVEL DIAGRAM

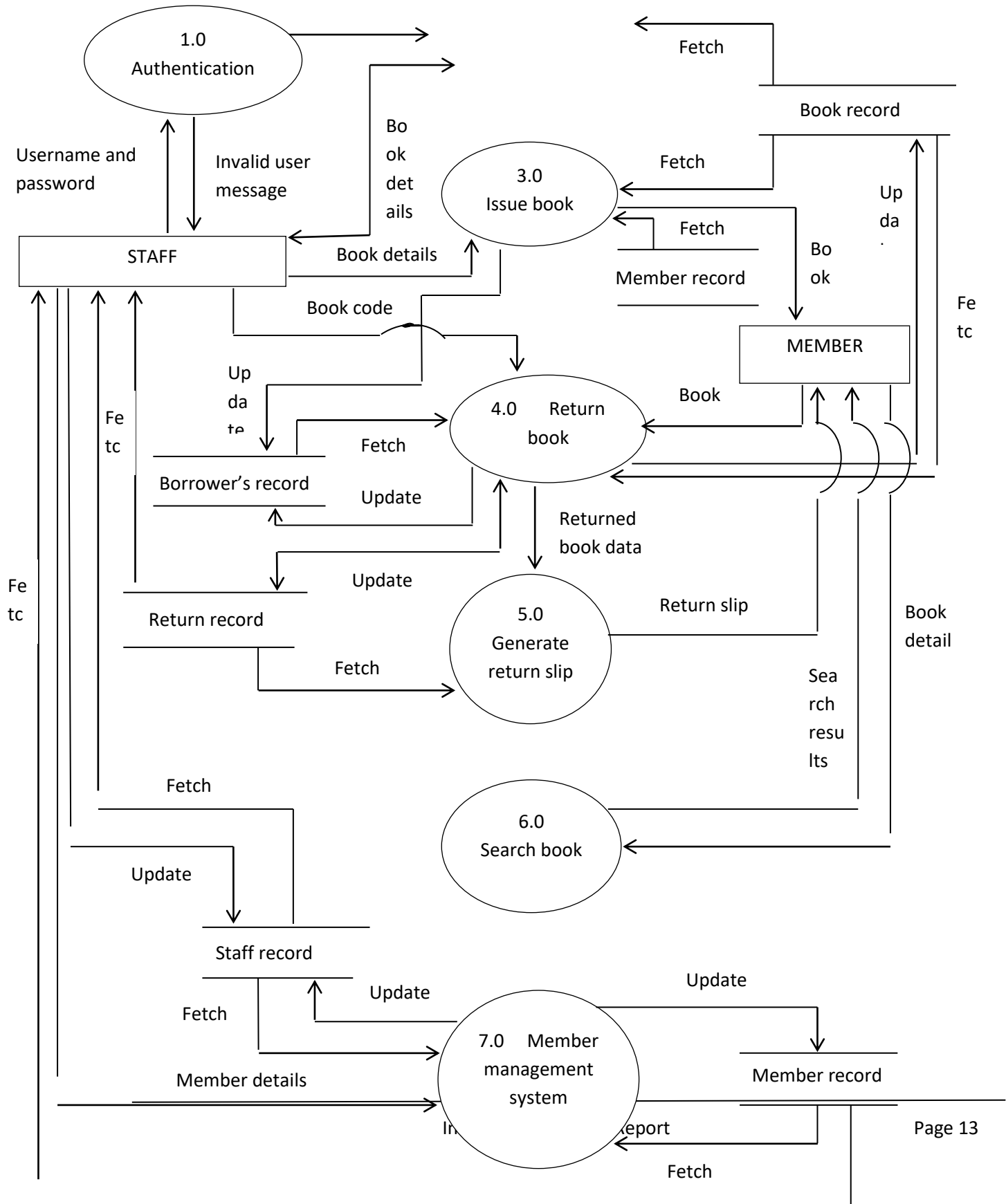
DFD LEVEL '2': AUTHENTICATION



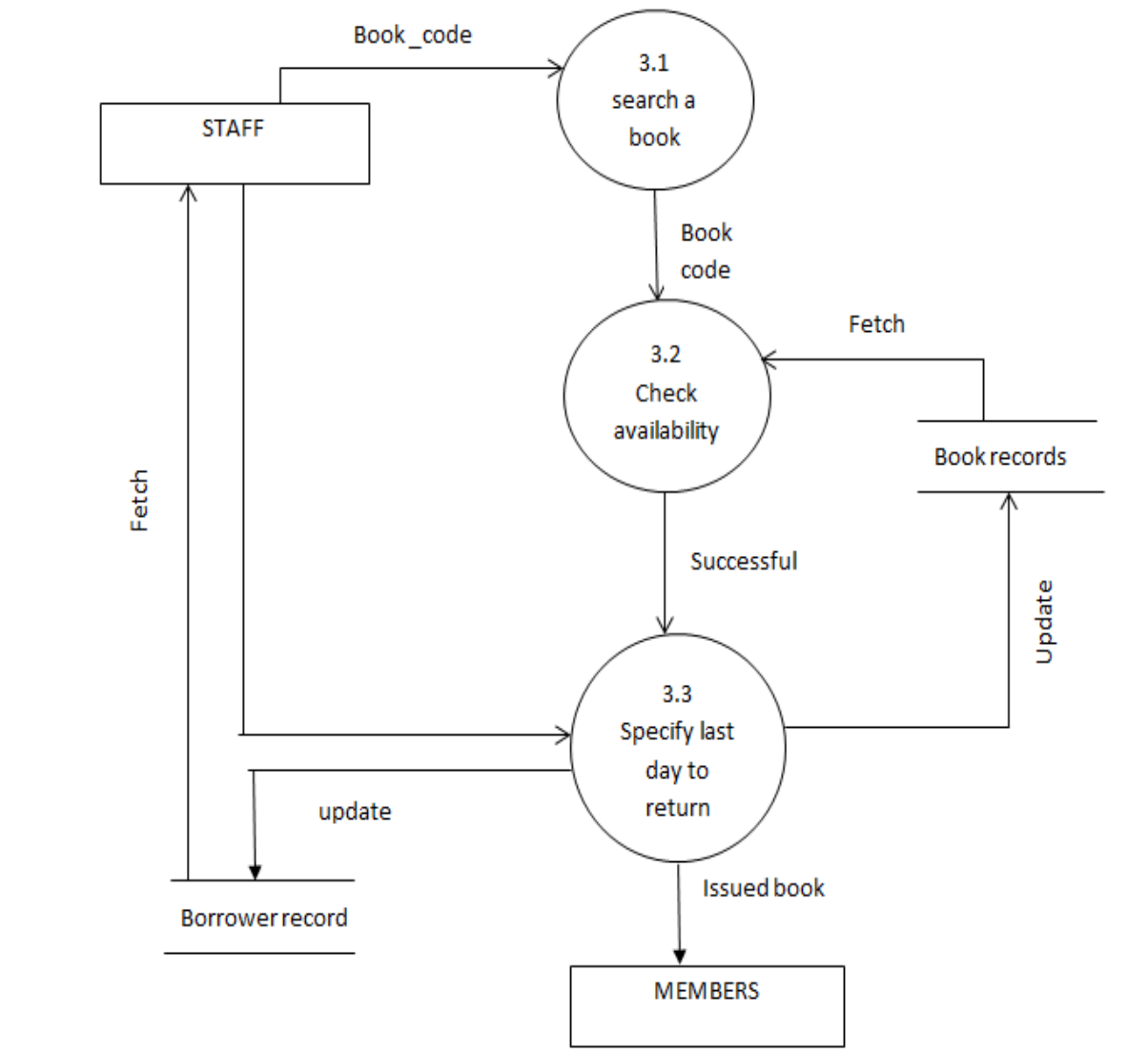
DFD LEVEL



DFD LEVEL

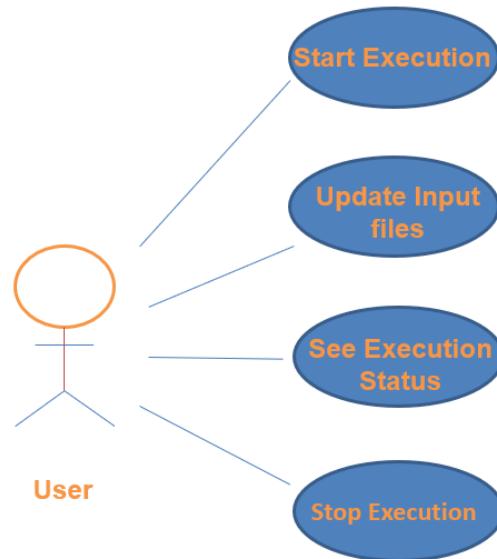


ISSUE A BOOK



Update with Block Diagrams, Data flow, protocols, FLOW Charts, State Machines, Memory Buffer Management.

Use Case Diagram



My learnings

❖ Learnings from the Library Management System

Technical Skills:

- Enhanced proficiency in database design, programming, and system integration.

User Experience:

- Gained insights into designing intuitive interfaces and incorporating user feedback.

Project Management:

- Developed skills in requirement analysis, planning, execution, and time management.

Reporting and Analytics:

- Learned to generate and interpret reports for data-driven decision-making.

Collaboration:

- Improved teamwork and communication skills through interaction with stakeholders.

Problem-Solving:

- Gained experience in troubleshooting and implementing innovative solutions.

- **Future Work Scope for Library Management System**

Advanced Data Analytics:

- Integrate tools for predictive analysis to optimize resource management and enhance decision-making.

AI and Machine Learning:

- Use AI for automated cataloging, personalized recommendations, and smarter search functions.

Mobile and Web Enhancements:

- Improve mobile and web apps to offer seamless access to library services and resources.

Digital Resource Integration:

- Expand access to e-books, online journals, and multimedia through system integration.

Enhanced Security:

- Implement advanced security measures to protect user data and system integrity.

Scalability and Cloud Solutions:

- Optimize for scalability and explore cloud-based solutions to improve performance and reduce costs.

User Experience Improvements:

- Continuously refine the interface based on user feedback to enhance usability.

Task Automation:

- Automate routine tasks like overdue notices and inventory checks to improve efficiency.

LMS Integration:

- Connect with educational institution systems to streamline access to library resources.

Community Engagement:

- Develop features to boost community interaction and engagement, such as discussion forums and event management.

Future Work Scope for Library Management System**Advanced Analytics:**

- Integrate tools for trend forecasting and resource optimization.

AI Integration:

- Implement AI for cataloging, recommendations, and search enhancement.

Mobile/Web Upgrades:

- Improve apps for better access and functionality.

Digital Resources:

- Expand integration with e-books and online media.

Enhanced Security:

- Strengthen data protection and system security.

Scalability:

- Optimize for growth and explore cloud solutions.

User Experience:

- Refine interface based on feedback for better usability.

Automation:

- Automate routine tasks like notifications and inventory checks.

LMS Integration:

- Connect with educational systems for seamless access.

Community Features:

- Develop tools for community engagement and interaction.