



# Mobile Sales Dashboard



Mobile Model

All

Payment Method

All

Brand

All

MTD Report

Same Period Last Year

January

February

March

April

May

June

July

August

Septemb...

October

November

December

Total\_Sales

769M



Total\_Quantity

19K



Transaction

4K

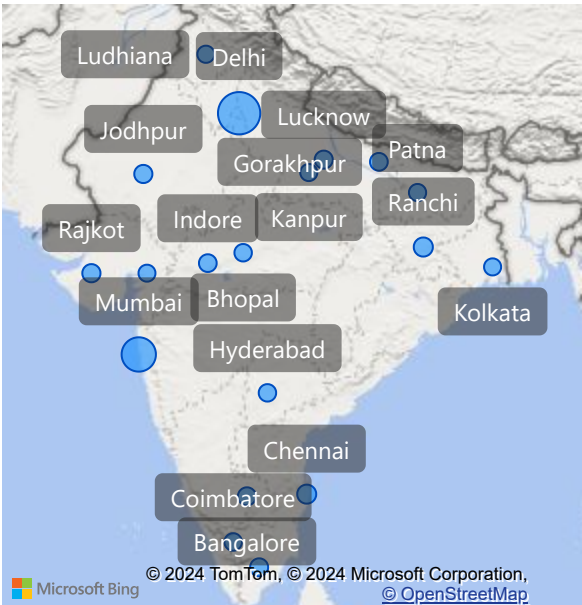


Average\_price

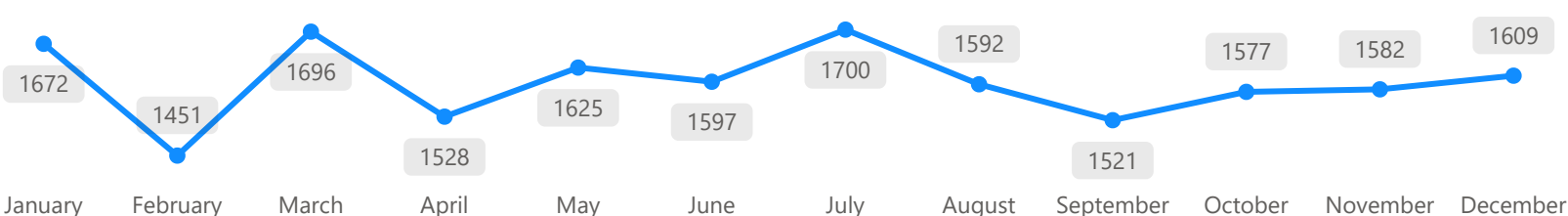
40.11K



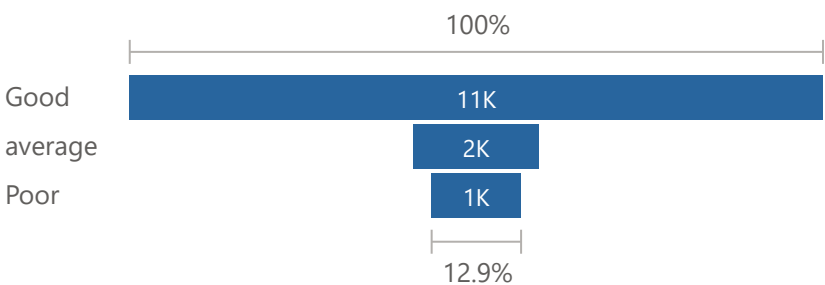
## Sales by City



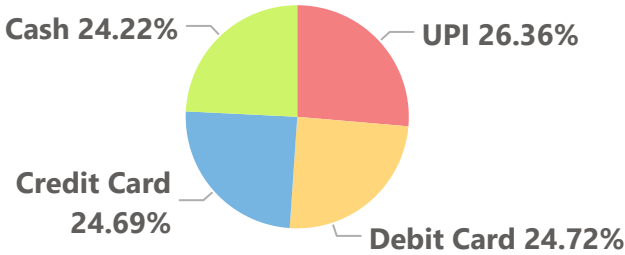
## Total\_Quantity by Month



## Customer by Rating Status



## Transaction by Payment Method



Brand	Total_Sales	Transaction
Apple	16,16,15,730	783
OnePlus	15,37,19,439	768
Samsung	16,00,38,055	775
Vivo	15,00,78,428	766
Total	76,92,04,988	3835

## Total\_Sales by Mobile Model



## Total\_Sales by Day Name

