



HARDWARE SALES DASHBOARD

Payment Mode

All

Year

2023

2024

MTD REPORT

QTD REPORT

January

February

March

April

May

June

July

August

September

October

November

December

Total_Sales
51M



Average_Sales
51K



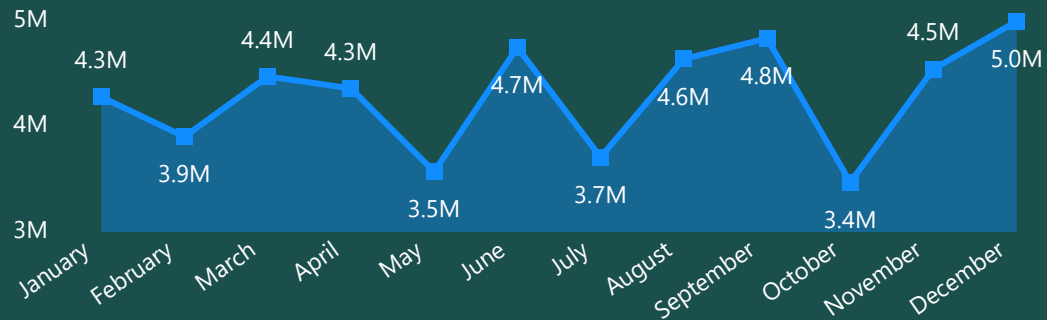
Total_Qty
1K



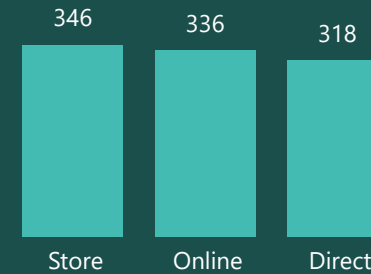
Avg_Price
10.51K



Total_Sales by Month




Total_Quantity by Sales Channel

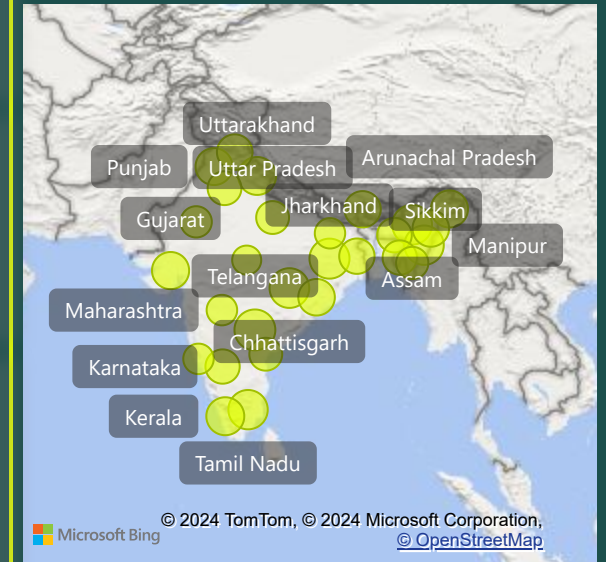


Product	Sum of Quantity	Total_Sales
Camera	557	5143077
Desktop PC	477	5217319
E-Reader	454	5139202
External Hard Drive	560	5758590
Headphones	352	4007274
Laptop	526	4782084
Printer	540	5546024
Smartphone	467	5345422
Smartwatch	495	5192638
Tablet	471	5070497
Total	4899	51202117

Total_Sales by Customer Name



Total_Sales by State



Total_Sales by Product

