

Credit Card Customer Report

Revenue

\$55M

Interest

\$8M

Income

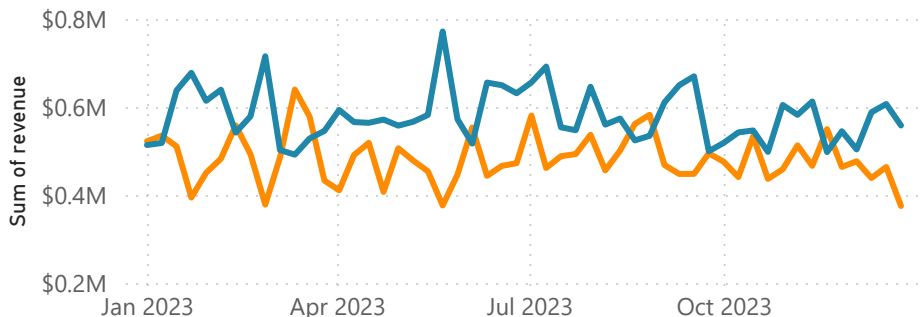
\$576M

CSS

3.2

Sum of revenue by Year, Month, Day and gender

gender ● F ● M



Q4

Q3

Q2

Q1

week_start_date

All

MID

LOW

HIGH

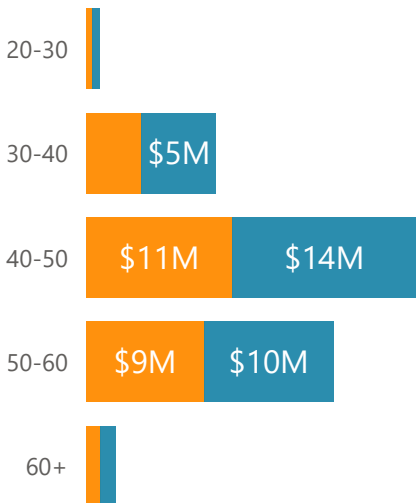
M

\$30.22M

F

\$25.09M

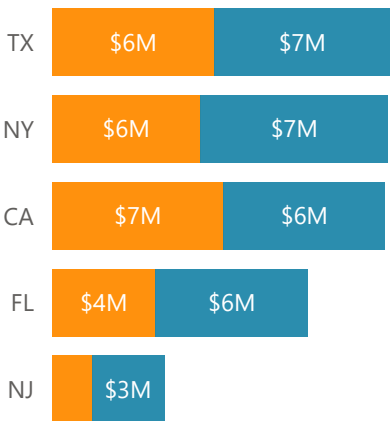
Revenue by Card Category



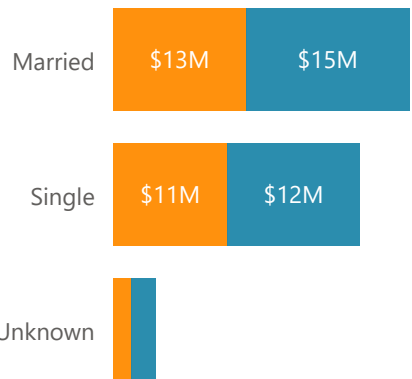
Customer Job Interest Earned Revenue Income

Blue-collar	\$0.95M	\$6.90M	\$72.26M
Businessman	\$2.54M	\$17.39M	\$186.96M
Govt	\$1.16M	\$8.11M	\$88.77M
Retirees	\$0.63M	\$4.54M	\$48.68M
Selfemployed	\$1.12M	\$8.26M	\$75.31M
White-collar	\$1.44M	\$10.11M	\$103.93M
Total	\$7.84M	\$55.32M	\$575.91M

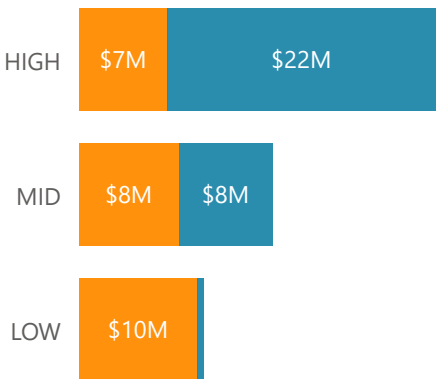
Top 5 States



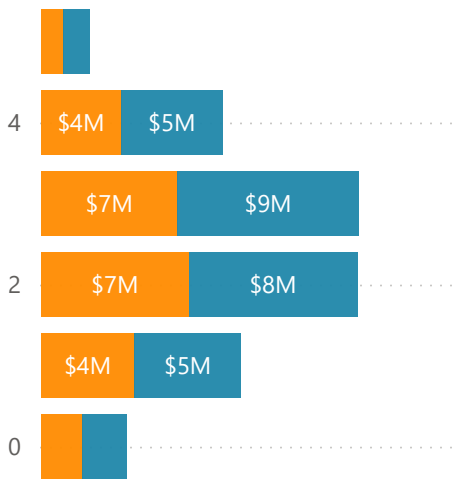
Revenue by Marital Status



Revenue by income group



Revenue by dependent



Revenue by Education

