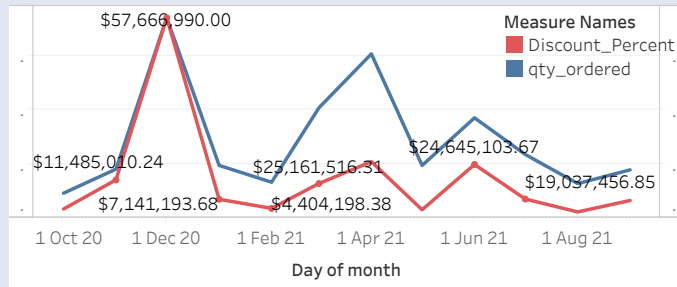


Customer Sales Analysis

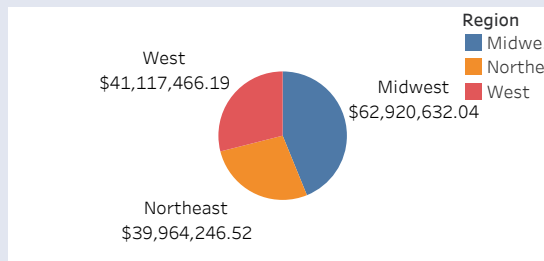
Order Qty by gender and catagories

Gender	category														
	Appliances	Beauty & Gr..	Books	Computing	Entertainm..	Health & Sp..	Home & Livi..	Kids & Baby	Men's Fashi..	Mobiles & T..	Others	School & Ed..	Soghaat	Superstore	Women's F..
F	40,158	34,364	1,009	9,704	17,373	9,601	20,919	10,422	49,532	66,970	51,241	2,000	13,963	46,420	37,557
M	42,277	36,758	1,154	10,802	17,415	19,010	20,911	10,233	52,842	68,071	58,025	2,431	14,318	55,544	41,387

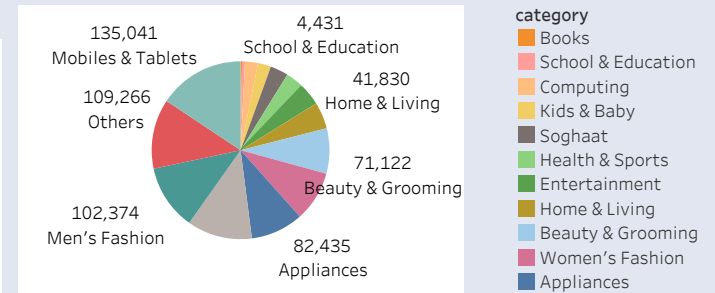
order quantity per month with discount perc



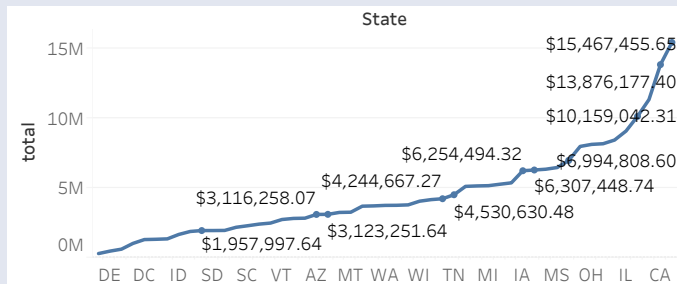
revenue as per region with discount and qty ordered



Ordered qty per catagories



Total revenue per state



Revenue per months



Revenue per age

