

# Credit Card Transaction Report

656K

Total Trans

7.84M

Interest

45M

Trans Amt

55M

Revenue

Silver

Blue

Gold

Platinum

Q4

Q3

Q2

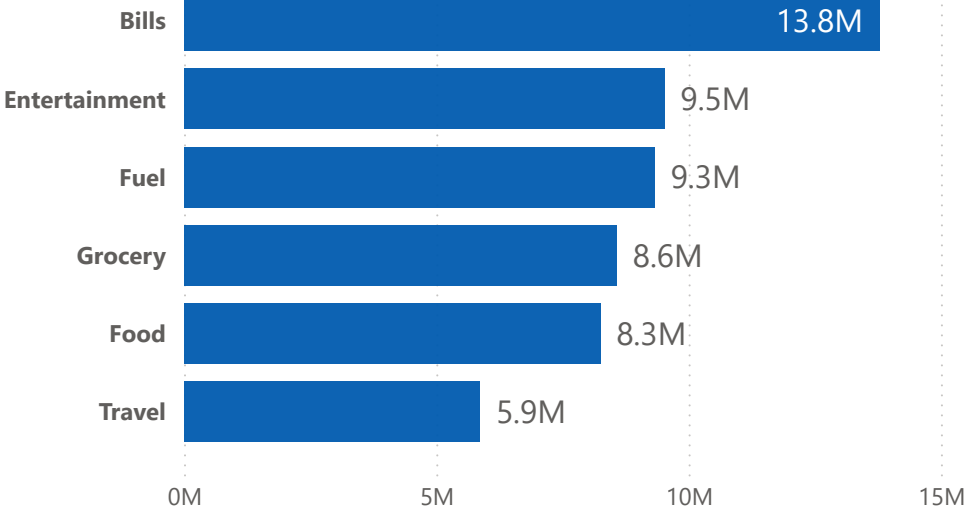
Q1

Weekly Status

All

Card_Category	Sum of Revenue	Total_Trans_Amt	Sum of Interest_Earned
Blue	46139398	36957875	6,495,887.74
Gold	2454072	2024078	373,784.16
Platinum	1135608	953314	161,629.05
Silver	5586332	4586746	812,081.28
<b>Total</b>	<b>55315410</b>	<b>44522013</b>	<b>7,843,382.23</b>

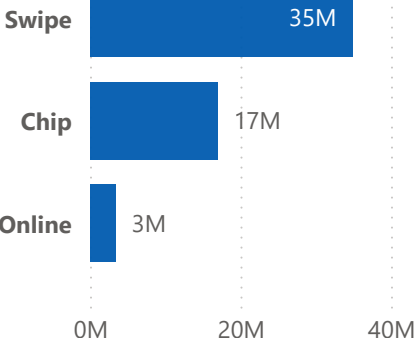
## Revenue Acc. To Expenditure



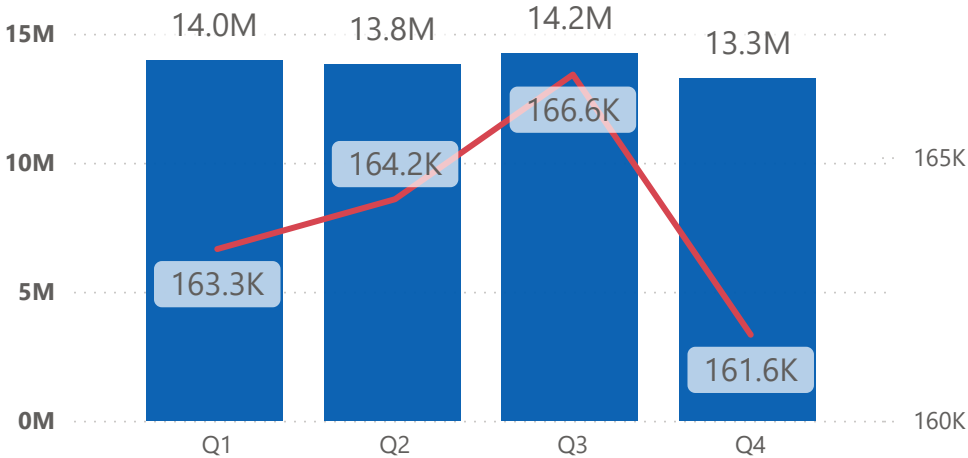
F

M

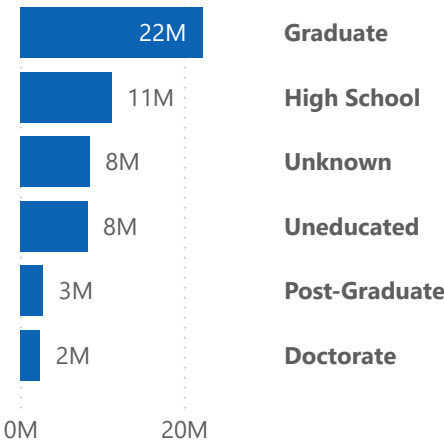
## Transaction mode



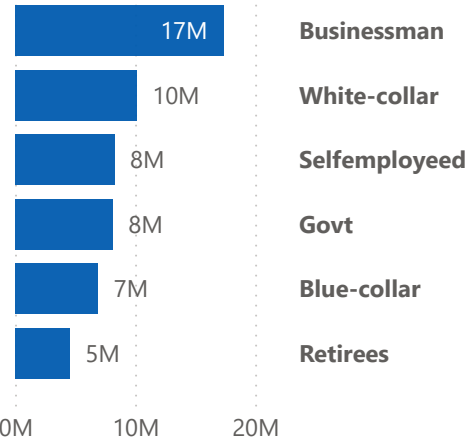
## Sum of Revenue & Sum of Total Transaction



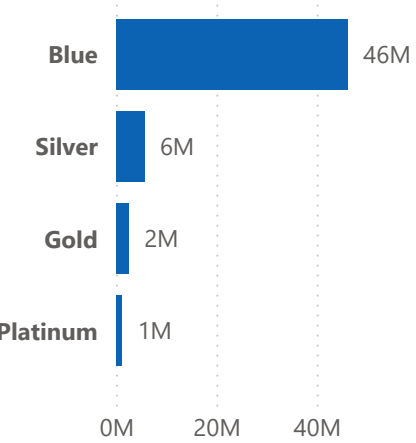
## Education level



## Customer Job



## Card Type



# Credit Card Customer Report

576M

Income

3.19

Cust. Satisfac...

45M

Transaction

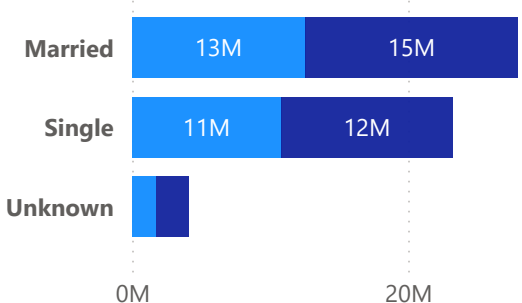
55M

Revenue

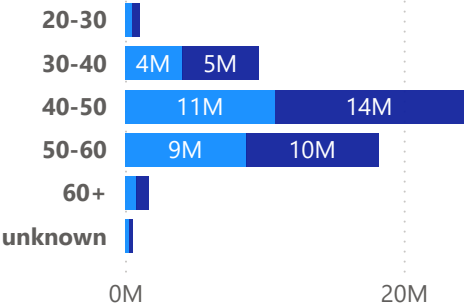
M

F

## Marital Status



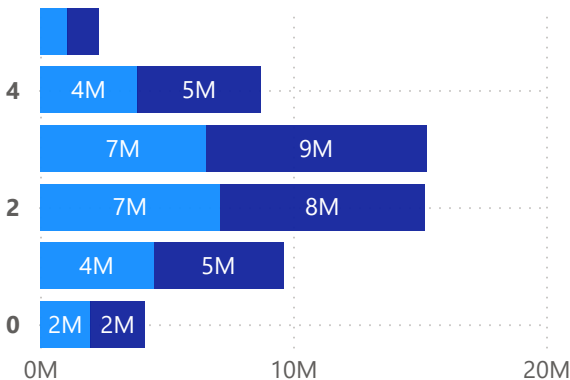
## Age Group



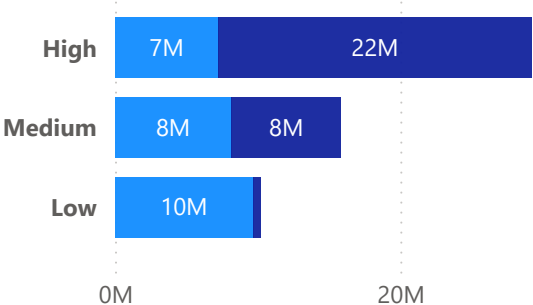
Start Date

All

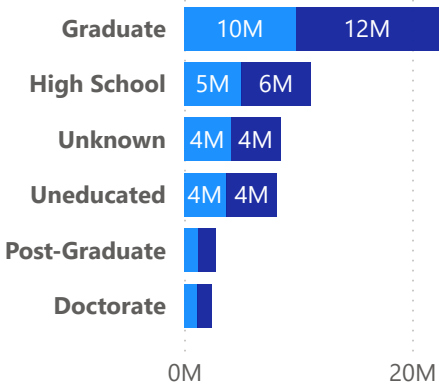
## Dependent Count



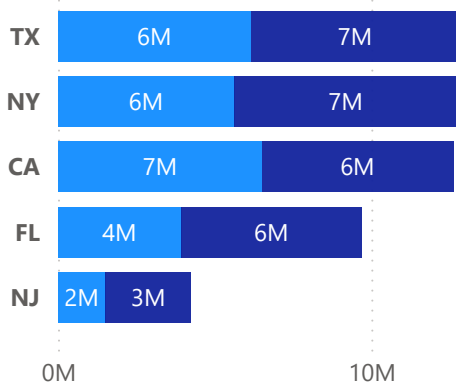
## Income Group



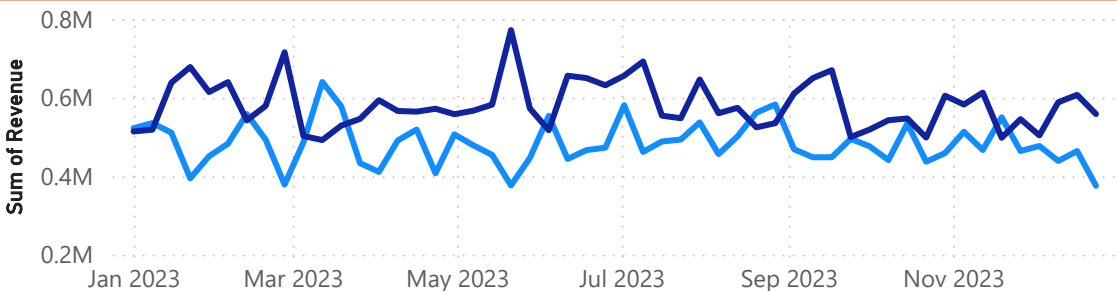
## Educational Level



## State Level



## Sum of Revenue by Year, Quarter, Month, Day with Gender



Swipe

Online

Chip

Silver

Blue

Gold

Platinum

Customer Job	Sum of Revenue	Sum of Income	Sum of Interest Earned
Blue-collar	6904279	72262158	952,800.57
Businessman	17387832	186959919	2,539,390.31
Govt	8111701	88773989	1,160,016.37
Retirees	4535184	48675030	630,359.24
Total	55315410	575914439	7,843,382.23