

Consumption and Generation Overview

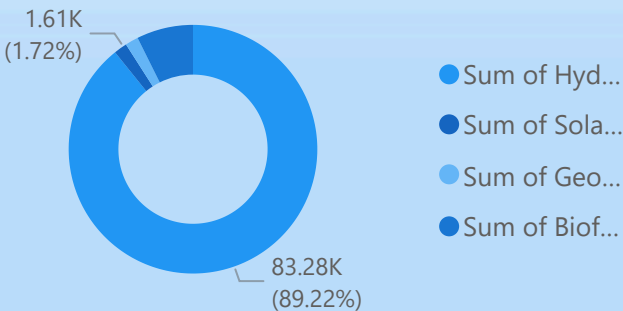
Country

All

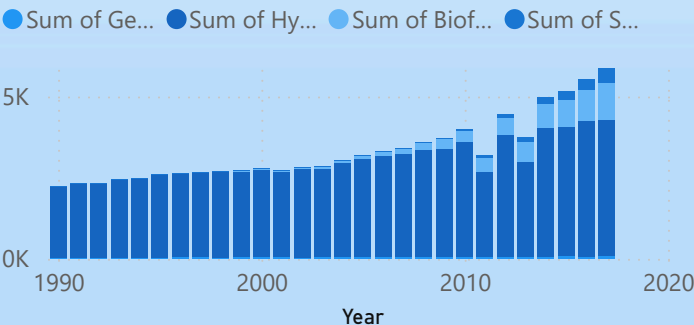
Year

All

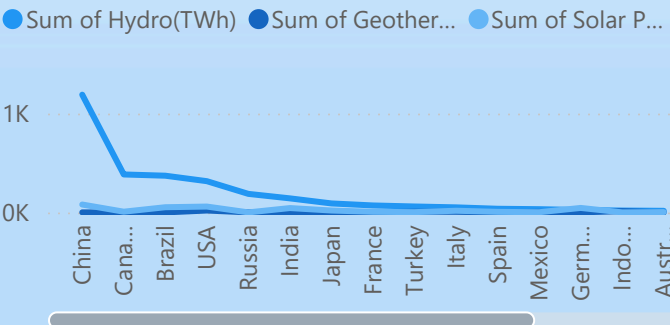
Percentage of Renewable Energy



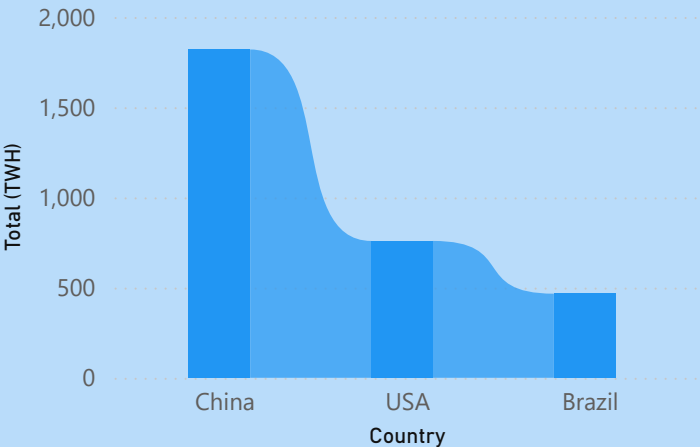
Total Renewable Power Per Year



Power Generation By Country



Top 3 countries of Power Generation



Non-Renewable Contribution Power (TWh)

Mode of Generation	Sum of Contribution (TWh)
Others	36.02
Municipal Wastes	74.05
Waste	114.04
Oil	841.87
Nuclear	2,636.03
Natural Gas	5,882.82
Coal	9,863.33

Total Energy Per Country (TWh)

