


Ralph Lauren Size Curve Forecast EDA

Upload Forecast CSV File

 Drag and drop file here
Limit 200MB per file • CSV

Browse files

 Out_Sales_Data_LRDP.csv 43.3MB

×

1. Data Summary

Shape of Data (rows, columns): (229150, 19)

Number of Columns: 19

Number of Unique Rows: 229150

Missing Values per Column:

	Column	Missing Count
0	Version.[Version Name]	
1	Time.[Planning Month]	
2	Global Plan Brand.[Global Plan Brand]	
3	Region.[Region]	
4	Channel.[Channel]	
5	Global Plan L1.[Global Plan L1]	
6	Global Plan L2.[Global Plan L2]	
7	Global Plan L3.[Global Plan L3]	
8	Global Plan L4.[Global Plan L4]	
9	Item.[PPL]	

Data Types of Columns:

	Column	Data Type
9	Item.[PPL]	object
10	Evergreen.[Evergreen]	object
11	Sales (Units)	float64
12	AIR Actual (\$)	float64
13	AUR Actual (\$)	float64
14	Store Count Actual	int64
15	Discount Rate Actual	float64
16	Sales (\$)	float64
17	ID	int64
18	Date	datetime64[ns]

Parsed Date Column Preview:

	Time.[Planning Month]	Date
0	FY2023 - OCTOBER	2023-10-01 00:00:00
1	FY2023 - JUNE	2023-06-01 00:00:00
2	FY2023 - NOVEMBER	2023-11-01 00:00:00
3	FY2025 - AUGUST	2025-08-01 00:00:00
4	FY2024 - JANUARY	2024-01-01 00:00:00

2. Sample Data Preview

	Version.[Version Name]	Time.[Planning Month]	Global Plan Brand.[Global Plan Brand]	Region.[Region]	Channel.[Channel]	Global Plan L1.[Global Plan L1]	Global Plan L2.[Global Plan L2]	Global Plan L3.[Global Plan L3]	Global Plan L4.[Global Plan L4]	Item.[PPL]	Evergreen.[Evergreen]
0	CurrentWorkingView	FY2023 - OCTOBER	GOLF	AMERICAS	PFS	MENS	WOMENS	WOMENS	WOMENS	WOMENS	WOMENS
1	CurrentWorkingView	FY2023 - JUNE	GOLF	AMERICAS	PFS	MENS	WOMENS	WOMENS	WOMENS	WOMENS	WOMENS
2	CurrentWorkingView	FY2023 - NOVEMBER	GOLF	AMERICAS	PFS	MENS	WOMENS	WOMENS	WOMENS	WOMENS	WOMENS
3	CurrentWorkingView	FY2025 - AUGUST	GOLF	AMERICAS	PFS	MENS	WOMENS	WOMENS	WOMENS	WOMENS	WOMENS
4	CurrentWorkingView	FY2024 - JANUARY	GOLF	AMERICAS	PFS	MENS	WOMENS	WOMENS	WOMENS	WOMENS	WOMENS

3. Unique Value Summary by Key Dimensions

Global Plan Brand.[Global Plan Brand]: 6 unique values

Region.[Region]: 3 unique values

Channel.[Channel]: 5 unique values

Global Plan L1.[Global Plan L1]: 6 unique values

Global Plan L2.[Global Plan L2]: 13 unique values

Global Plan L3.[Global Plan L3]: 23 unique values

Global Plan L4.[Global Plan L4]: 70 unique values

Item.[PPL]: 71 unique values

Evergreen.[Evergreen]: 2 unique values

4. Evergreen vs Non-Evergreen Distribution

EVERGREEN Rows: 24605

NON EVERGREEN Rows: 204545



EVERGRE

NON EVERGRE

5. Data Horizon Check

Min Month (Start): 2023-01-01 00:00:00

Max Month (End): 2025-12-01 00:00:00

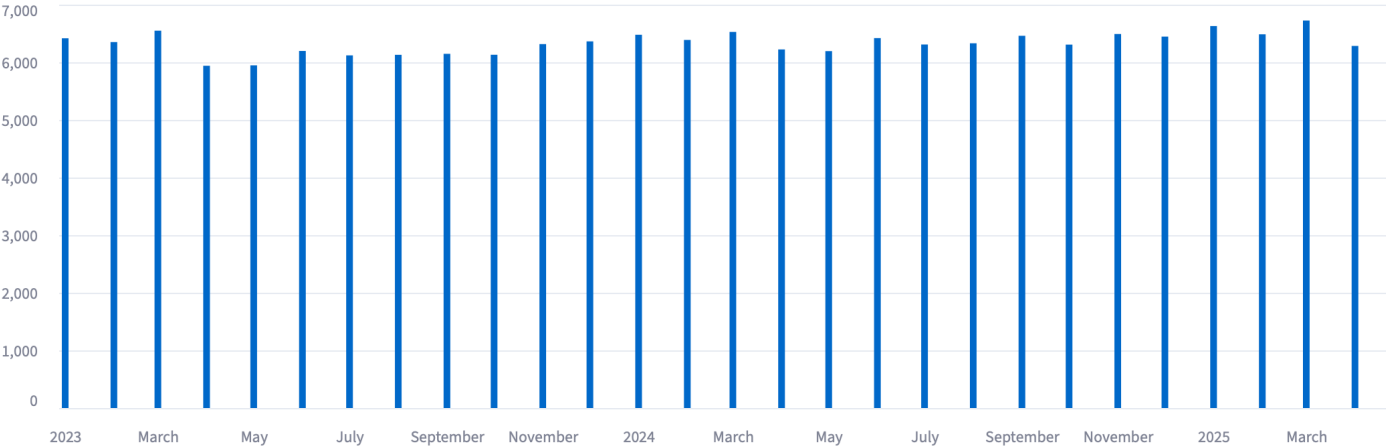
Total Unique Months Available: 36

Duration in Months: 35

6. Duplicate Row Check

Number of Duplicate Rows: 0

7. Monthly Record Distribution



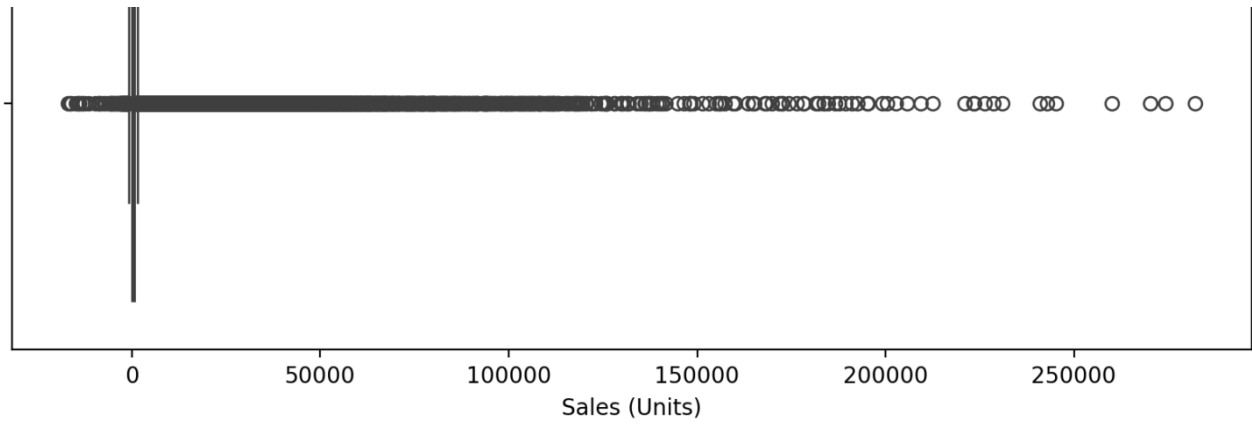
8. Zero Sales Check by Item

Top Items with Most Zero Sales:

Item.[PPL]	0
NON PPL	
LS SOLID JERSEY CN AND HOODED T-SHIRT	
SOLID BASIC FLEECE KEY MODELS	
SOLID BASIC FLEECE PANT	
SOLID QUILTED KEY MODELS	

9. Outlier Check on Sales Units





✓ Initial EDA Completed. Review insights and refine further based on modeling needs.