

Credit Card Customer Report

Revenue
55M

Total
Interest
8M

Income
576M

CSS
3.19

Q4

Q3

Q2

Q1

Week_Start_Date

All

Silver

Blue

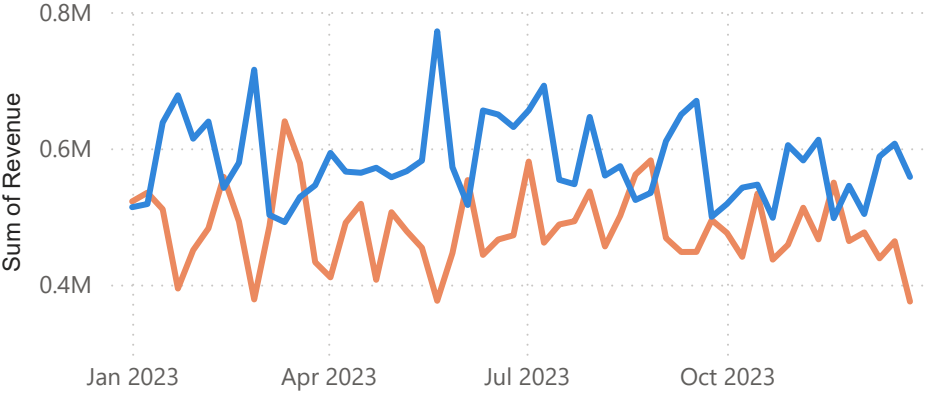
Gold

Platinum

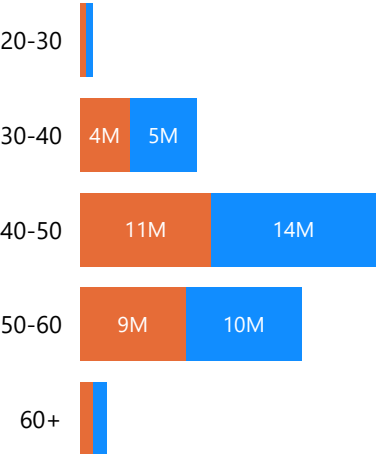
M

F

Revenue vs Gender




Age Group

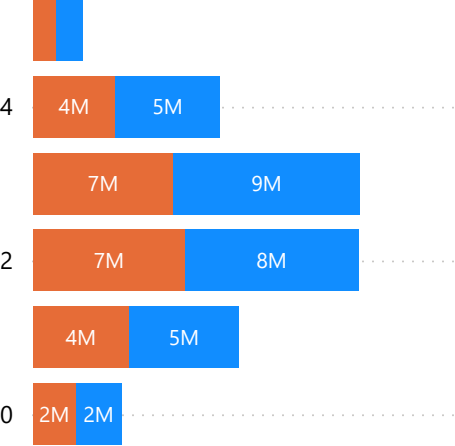


Customer_Job	Sum of Revenue	Sum of Total_Trans_Amt	Sum of Income
Businessman	1,73,87,832	14285412	18,69,59,919
White-collar	1,01,14,656	8221742	10,39,30,055
Selfemployeed	82,61,758	6395026	7,53,13,288
Govt	81,11,701	6507875	8,87,73,989
Blue-collar	69,04,279	5488838	7,22,62,158
Retirees	45,35,184	3623120	4,86,75,030
Total	5,53,15,410	44522013	57,59,14,439

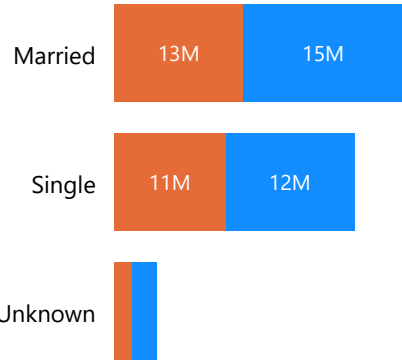
Top 5 States



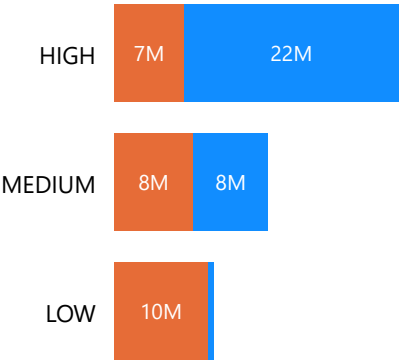
Dependant Count



Marital Status



Income Group



Education Level

