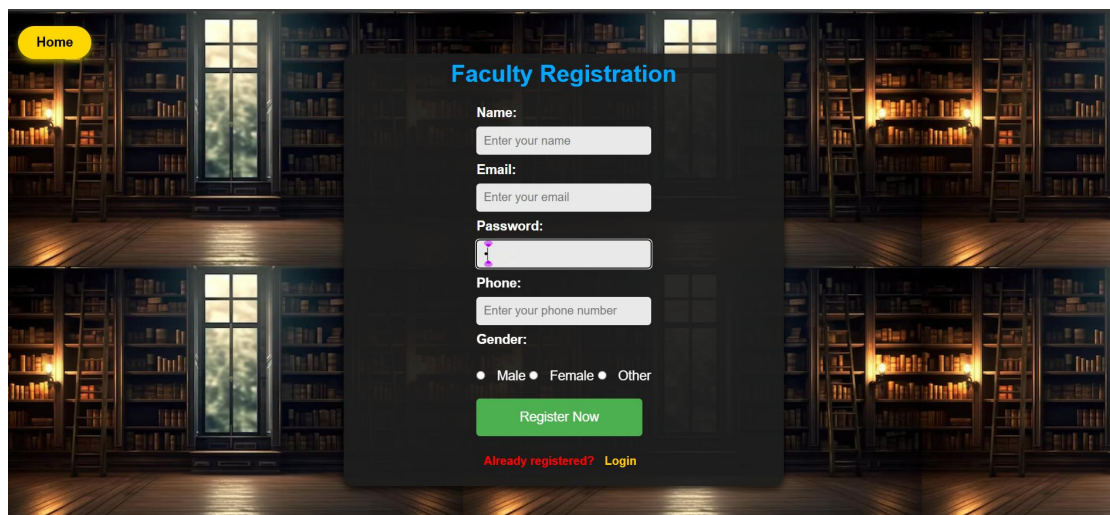
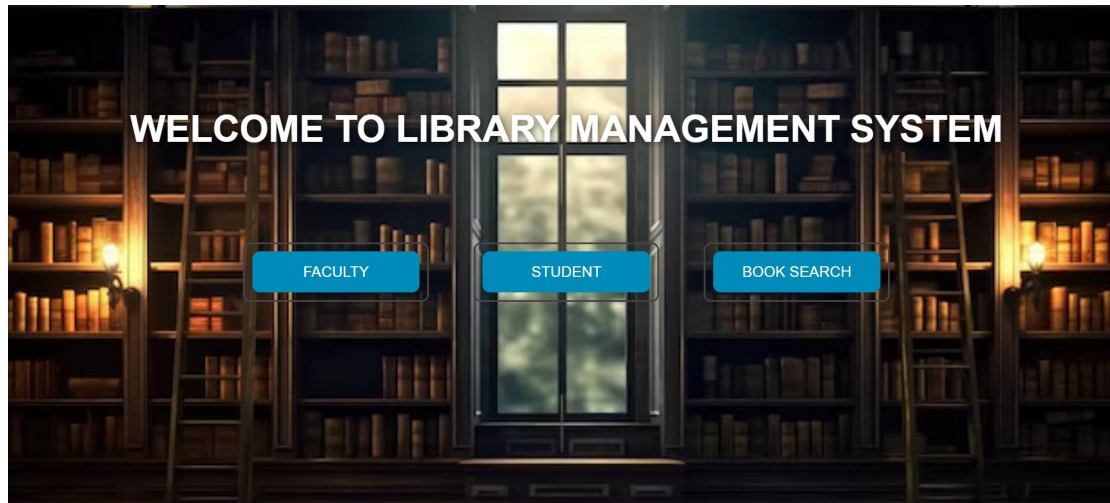


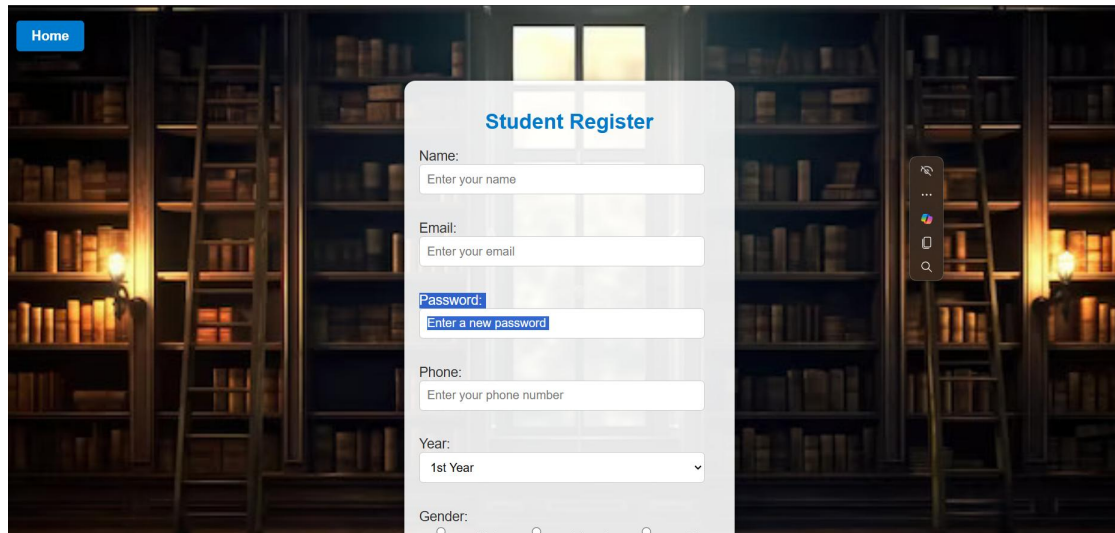
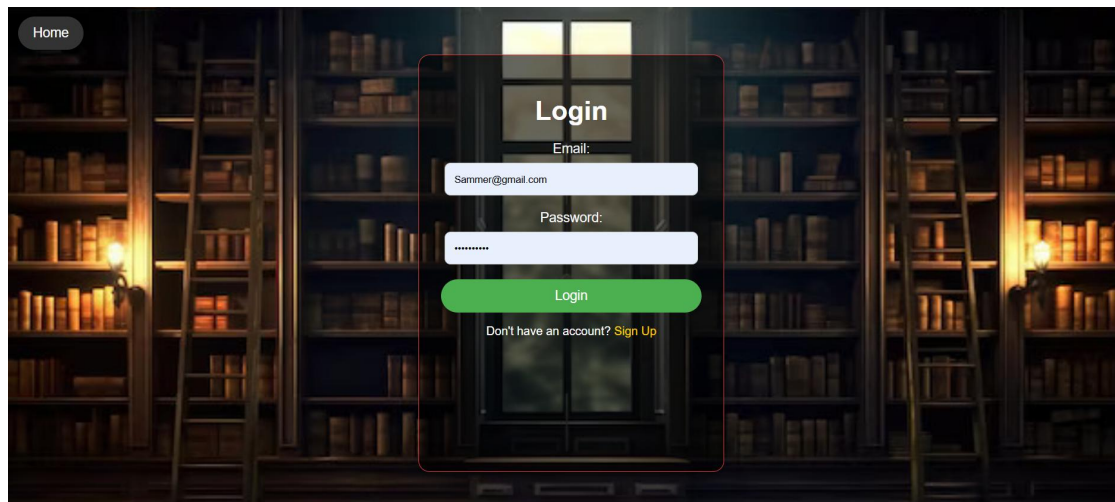
THE OUTPUT PAGES FROM LIBRARY MANAGEMENT SYSTEM



A screenshot of the Faculty Registration form. The background is the same library scene. A dark grey modal box is centered on the screen. In the top left corner of the modal, there is a yellow button labeled "Home". The title "Faculty Registration" is in blue. The form contains the following fields and options:

- Name:** Enter your name
- Email:** Enter your email
- Password:** (with a strength indicator icon)
- Phone:** Enter your phone number
- Gender:** ☐ Male ☐ Female ☐ Other

At the bottom of the form is a green "Register Now" button. Below the button, there is a link: "Already registered? [Login](#)".



[Home](#)

Faculty Registration

Name:

Email:

Password:

Phone:

Gender:
☐ Male ☐ Female ☐ Other

[Register Now](#)

[Already registered? Login](#)

[Home](#)

Faculty Login

Email

Password

[Login](#)

[Don't have an account? Register](#)

Borrower RequestBorrower List

HOME

SAMEER

Add Book

Book ID	Name	Author	Quantity	Actions	
101	JAVA	JAMES GOSLINN	4	Update	Delete
102	PYTHON	GUIDO	4	Update	Delete
105	HTML5	NIKHIL	5	Update	Delete
106	CASCASDE	NIKHIL	5	Update	Delete
107	SPRING	ROD JHONSON	1	Update	Delete