



Year Wise Sales Amzon Global Dashboard

2012	2013	2014	2015
------	------	------	------

Sales Projection

1.51K

Product Unit

7

KPI

38

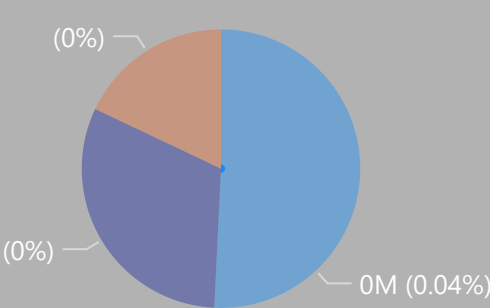
Return

1079

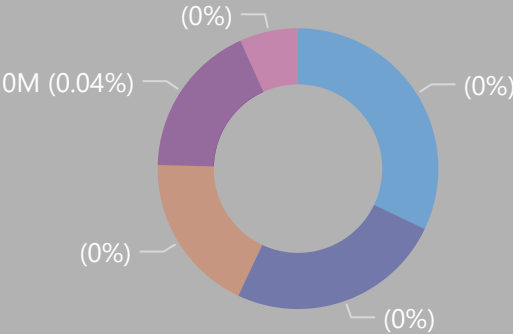
Region by Profit

Country	Region	Sum of Profit
Canada	Canada	5,129.46
Barbados	Caribbean	74.00
Cuba	Caribbean	11,920.93
Dominican Republic	Caribbean	-2,479.30
Guadeloupe	Caribbean	358.42
Haiti	Caribbean	-1,808.11
Jamaica	Caribbean	547.94
Martinique	Caribbean	241.83
Trinidad and Tobago	Caribbean	117.82
Angola	Central Africa	2,230.83
Cameroon	Central Africa	988.86
Central African Republic	Central Africa	7.95
Chad	Central Africa	90.00
Democratic Republic of the Congo	Central Africa	7,880.13
Equatorial Guinea	Central Africa	44.46
Costa Rica	Central America	187.34
El Salvador	Central America	13,165.81
Total		4,06,935.23

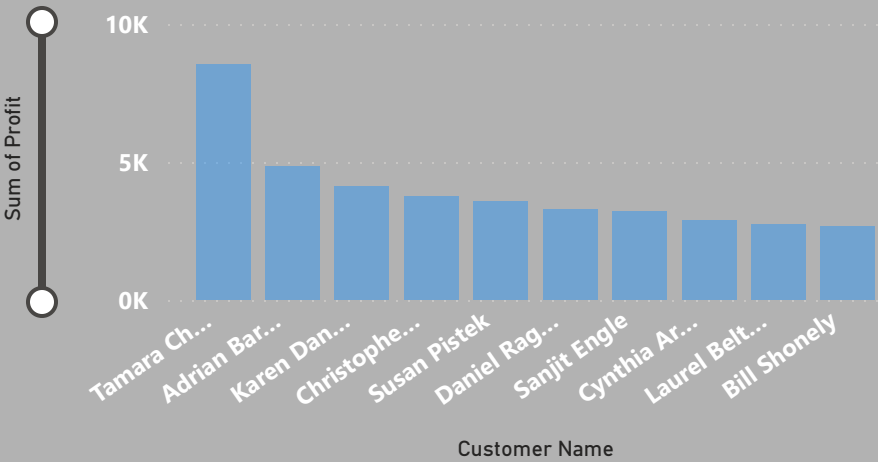
Sales By Segment



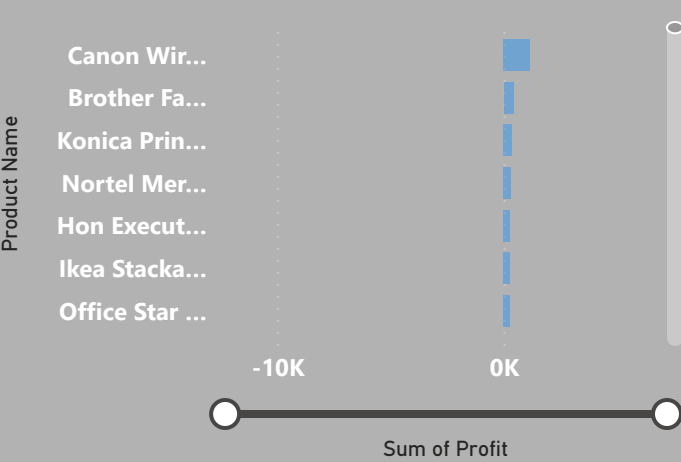
Sales By Market



Profit By Customer Name



Bottom 5 Profit By Product Name



Top 5 Profit By Product Name

