

FIND-OUT SKETCH FOR STUDENTS.

1.

HII!
WE ARE FIND-OUT,
WE ARE _____.

1. WHAT IT IS

THE SPACE IN THE SENTENCE
SHOULD CHANGE EVERY 1 to 4 SECS
WITH A RANDOM WORD THAT DEFINES
THE COMPANY. I.E:

WE ARE CONSULTANCY
WE HELP OTHER COMPANIES
REFINE THEIR PRODUCTS

WE ARE 800 A DAY OLD 🥞
WE CREATE TOOLS
WE CREATE VISUALIZATIONS.

2.

WE ARE :
100 WORKERS
40 WOMEN
45 MEN
~~12~~ 18 FAMILIES
2 BOYFRIENDS
..... 2 ...
5 ... 9
.....

2. WHO WE ARE / EMPLOYEES

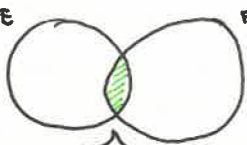
ARRAY OF DOTS, EACH ONE REPRESENTS
AN EMPLOYEE.

ON OVER/CLICK - HIGH LIGHT THE
ATTRIBUTES OF THAT EMPLOYEE

↳ TAG LIST WITH NUMBER
OF EMPLOYEES WITH THAT
ATTRIBUTE.
ON OVER/CLICK HIGHLIGHTS THE
EMPLOYEES WITH THAT ATTRIBUTE

3.

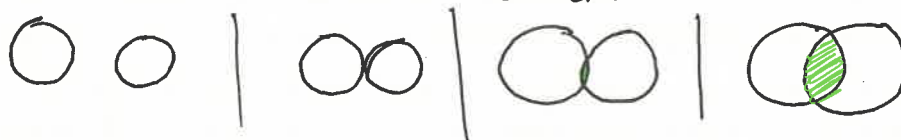
ME FIND-OUT




LIKE TECH ✓ EQUALITY ✓ VIBES ✓
MONDAYS ✗ CONSULTANCY ✓ ...

3. ME ~ FIND OUT

SMALL QUESTIONNAIRE WITH THE
ATTRIBUTES OF F-O. JUST ✓ OR ✗
↳ EACH TIME THE USER SELECT AN
EQUAL ATTRIBUTE OF F-O THE TWO
CIRCLES / VENN DIAGRAM GETS
CLOSER.




4.



4. BENEFITS

EACH SQUARE REPRESENTS A DAY IN THE YEAR, SHOWING THE ENTIRE 365 DAYS. EACH DAY IS FILLED WITH ~~THE~~ A LINE COLOUR OF THE BENEFIT. THE USER CAN SEE HOW MANY DAYS OF WORK AND VACATIONS THE HAVE, PENSION... ETC.

5.



WHAT WE DO - SUMMER JOB VIZ.

FIND-OUT SKETCH FOR CLIENTS.

1.

FIND-OUT
WE _____

1. WHO WE ARE
RANDOM PHRASES.

2.

SERVICES


2. SERVICES.
SIMPLE IMAGE WITH TEXT.

3.

WE ARE


3. WHO WE ARE
SAME COMPONENT AS FOR STUDENTS.

4.



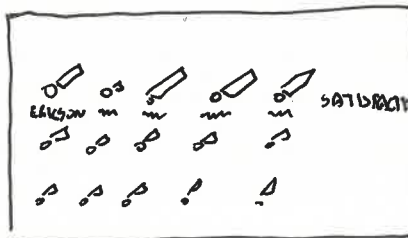
4. CLIENTS . SUMMER . VIZ.

5.



5. HOW WE SOLVE IT.
TIME LINE WORK EXAMPLES
SHOW A TYPICAL WORK TIME LINE, TO SHOWCASE
HOW F-O HANDLES THINGS, TIME AND PEOPLE
IN A PROJECT.

6.



6. CLIENT SATISFACTION
SATISFACTION
WOULD WORK WITH US
WORKED WITH US AGAIN
EACH POINT IS A CLIENT,
EACH BAR REPRESENTS
LEVEL OF SATISFACTION