

Time of Game

Attendance

MV 1 2 3 4 5

	P	IN	P	IN		AB	R	H	RBI	BB	K
1		1			1	10	19	28	37	46	
2		1			2	11	20	29	38	47	
3		1			3	12	21	30	39	48	
4		1			4	13	22	31	40	49	
5		1			5	14	23	32	41	50	
6		1			6	15	24	33	42	51	
7		1			7	16	25	34	43	52	
8		1			8	17	26	35	44	53	
9		1			9	18	27	36	45	54	

PROOF

R

PO

LOB

SUM

AB

BB

HBP

INT

GR


SUM























































extra batters

IN	Pitchers	IP	R	ER	H	K	BB
1							

IN	Pitchers	IP	R	ER	H	K	BB

Scoreboard	1	2	3	4	5	6	7	8	9	10	R	H	E	LOB



P						IN		P		IN								AB	R	H	RBI	BB	K						
1							1					1		10		19		28		37		46							
2							1					2		11		20		29		38		47							
3							1					3		12		21		30		39		48							
4							1					4		13		22		31		40		49							
5							1					5		14		23		32		41		50							
6							1					6		15		24		33		42		51							
7							1					7		16		25		34		43		52							
8							1					8		17		26		35		44		53							
9							1					9		18		27		36		45		54							



extra batters



PROOF		AB
		BB
		SAC
R		HBP
PO		INT
LOB		GR
SUM		SUM

IN	Pitchers	IP	R	ER	H	K	BB
1							

IN	Pitchers	IP	R	ER	H	K	BB

