

# AMAZON SALES DATA ANALYSIS

INDEX PAGE

sales

profit

amazon



# AMAZON SALES DATA ANALYSIS

year

2012

2013

2014

2015

TOTAL SALES

12.64M

TOTAL ORDERS

25.73K

TOTAL PROFIT

1.47M

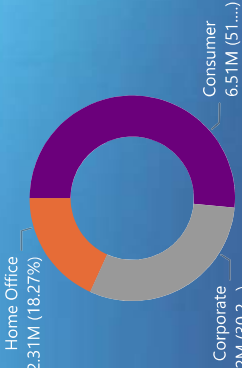
TOTAL RETURNS

1079

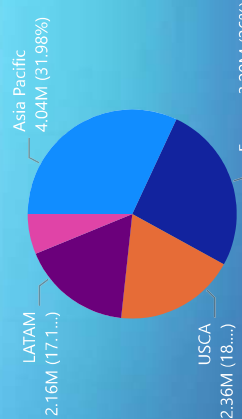
AVG Delivery days

3.97

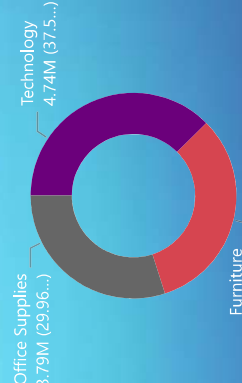
Sales by Segment



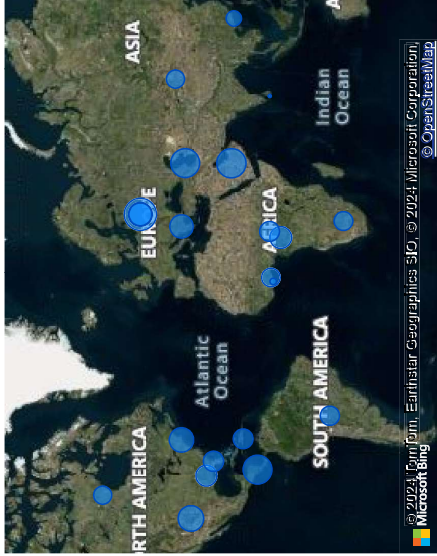
Sales by Market



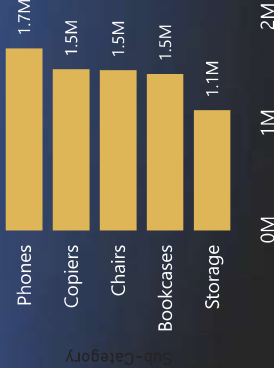
Sales by Category



Sum of Profit and Sum of Sales by Region



Sum of Sales by Sub-Category



Sales Product Name



Sales by Customer Name



Sales by Country





# AMAZON SALES DATA ANALYSIS

year

2012201320142015

TOTAL SALES

12.64M

TOTAL ORDERS

25.73K

TOTAL PROFIT

1.47M

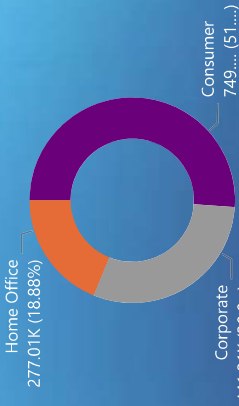
TOTAL RETURNS

1079

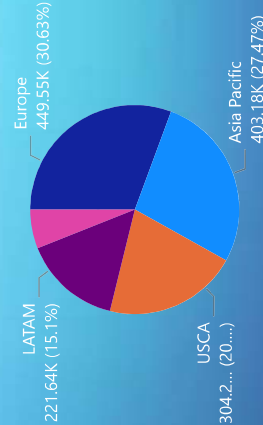
AVG Delivery days

3.97

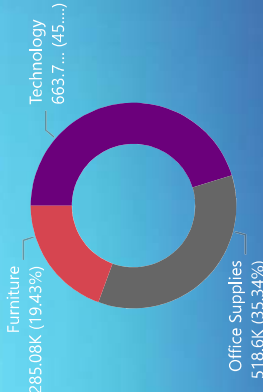
Profit by Segment



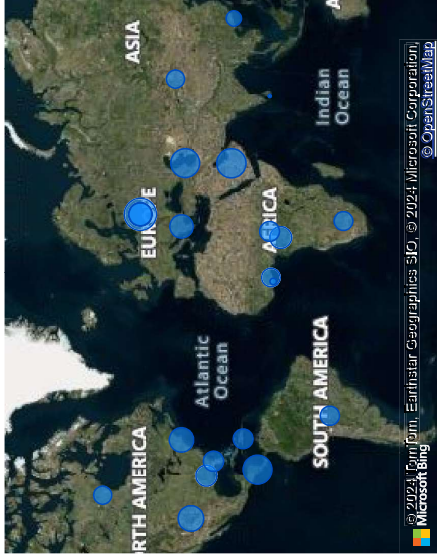
Profit by Market



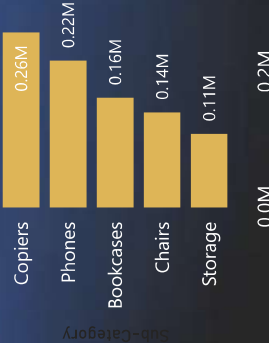
Profit by Category



Sum of Profit and Sum of Sales by Region



Profit by Sub-Category



Profit by Product Name



Profit by Customer Name



Loss giving Product

