

Credit Card Transaction Dashboard

Q4

Q3

Q2

Q1

week_start_date

All

Revenue

57M

Amount

46M

Total Interest

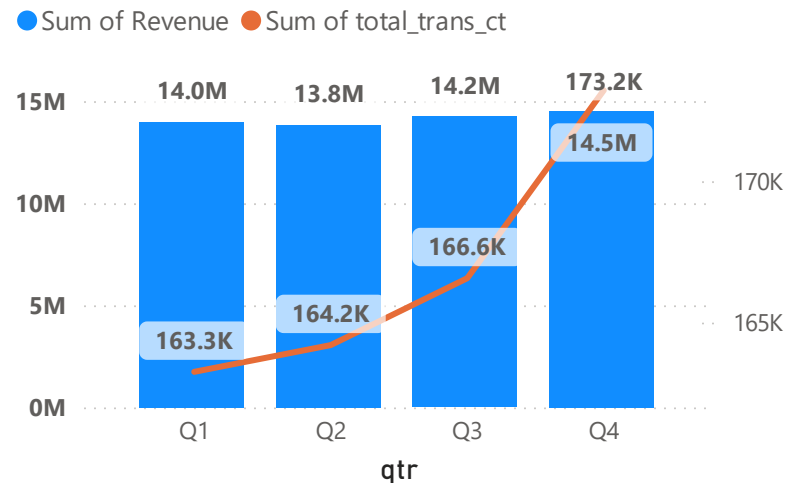
8M

Count

667K

card_category	Sum of Revenue	Sum of total_trans_amt	Sum of interest_earned
Blue	47188612	37840749	6614173
Gold	2533682	2091362	384755
Platinum	1135608	953314	161629
Silver	5659109	4647596	821923
Total	56517011	45533021	7982480

QTR Revenue and total trans count



F

M

Gold

Silver

Blue

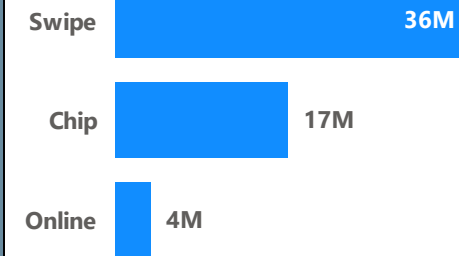
Platinum

low

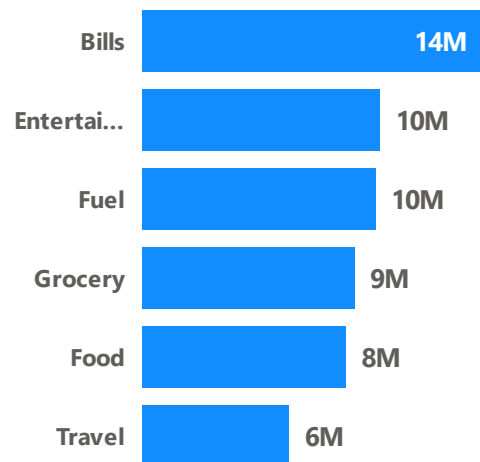
Med

High

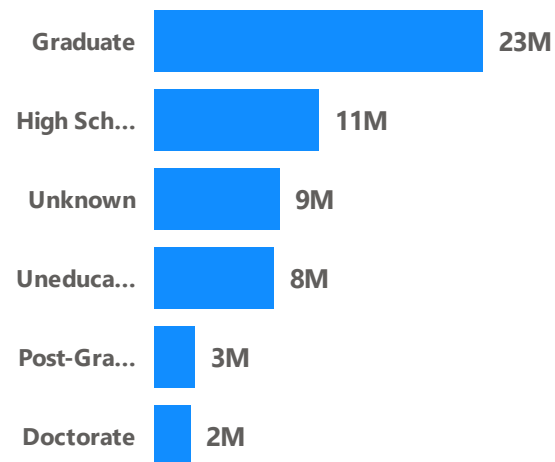
Revenue of Expenditure type



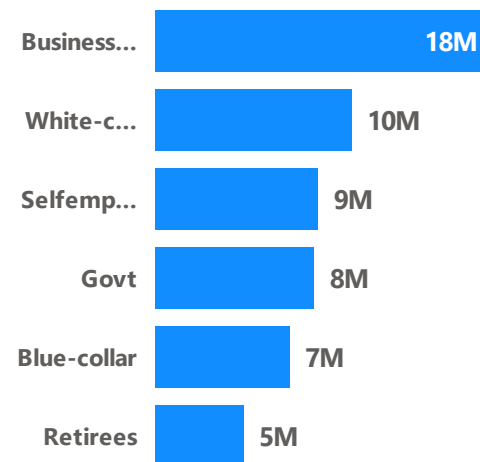
Revenue of Expenditure type



Revenue of Expenditure type



Revenue of Expenditure type



Revenue of Expenditure type

