

Specification

Series	SH-22
Wiring system	2-wire type
Sensor type	Reed switch
Operating voltage	DC/ AC 4 ~ 240V
Switching current	5~40mA max.
Internal voltage drop	2.5V max.
Indicator lamp	Green LED
Lead wire	2M
Temperature range	-10°C ~ 70°C
Enclosure classification	IP67
Output	N.O.
Delay time	ON+OFF < 1ms

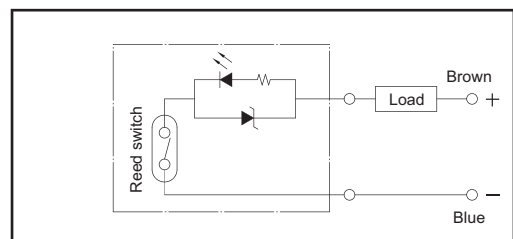


How to order

SH	22	D
Series	Type of switch	Connector
	22 Reed switch 2-wire (N.O.)	Nil Standard type D M8 male connector

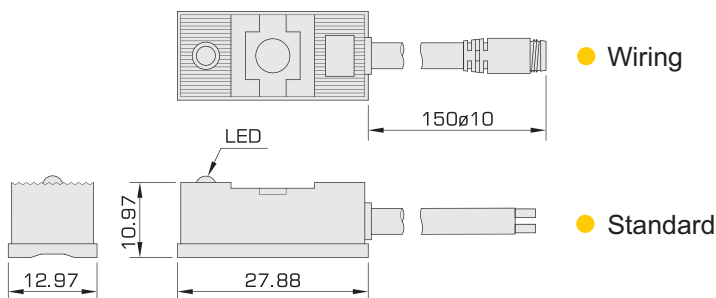
Wiring diagrams

SH-22



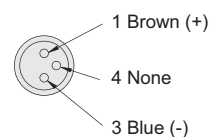
External dimensions

SH-22 / SH-22D



Connector pin

2-wire type



Application	Bore
AS	Ø40~Ø150