

Cucumber Report

15 Sep, 2021 2:00:40 PM

Start : Sep 15, 1:59:12.667 PM

End : Sep 15, 2:00:38.082 PM

Duration : 1 m 25.415 s

Features

Scenarios

Steps

PASSED - 1

FAILED - 0

SKIPPED - 0

PASSED - 1

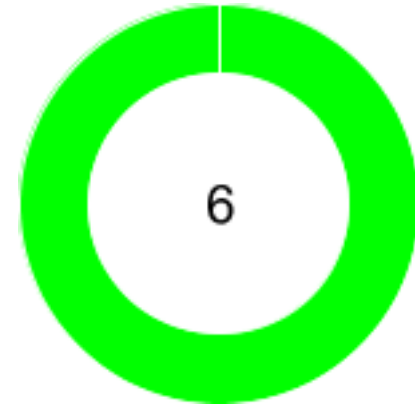
FAILED - 0

SKIPPED - 0

PASSED - 6

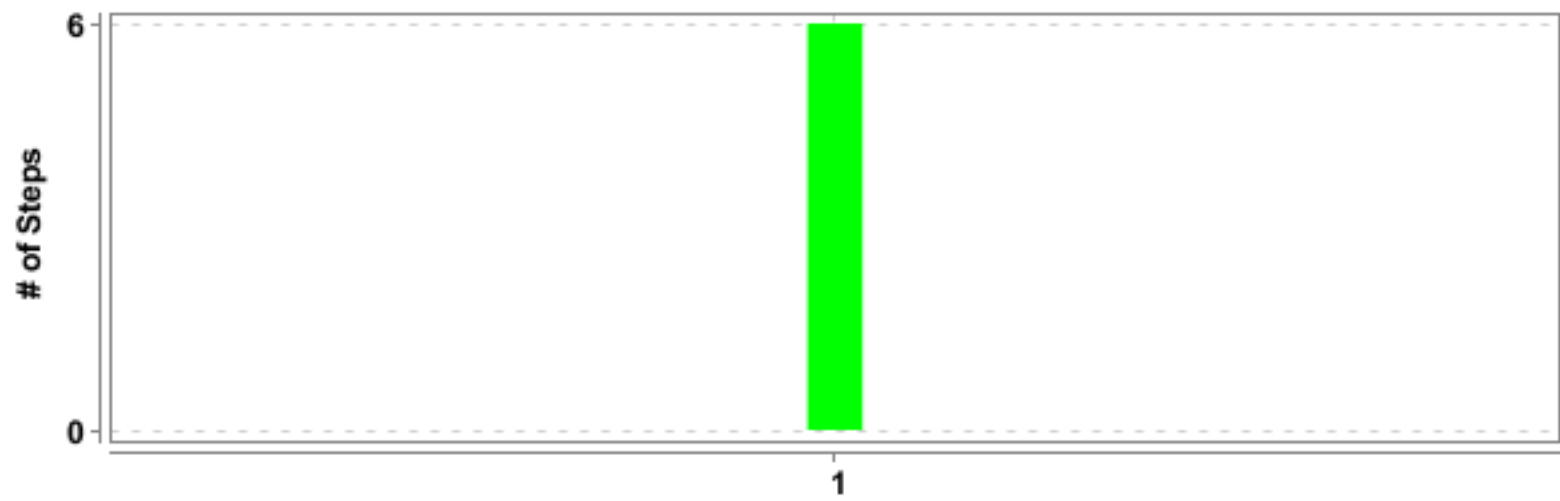
FAILED - 0

SKIPPED - 0







| # | Feature Name | T | P | F | S | Duration |
|---|---|---|---|---|---|--------------|
| 1 | <u>Transferee - Add Expense Feature</u> | 1 | 1 | 0 | 0 | 1 m 25.415 s |

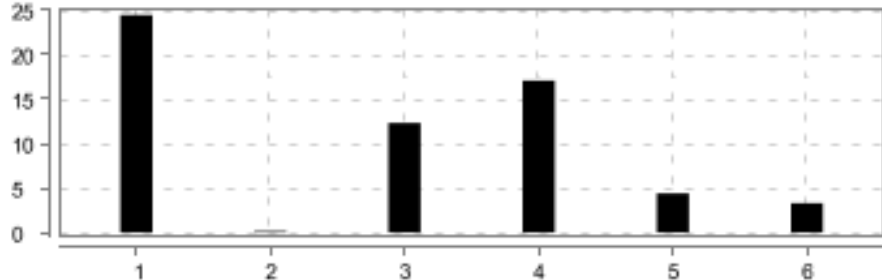



| # | Feature Name | Scenario Name | T | P | F | S | Duration |
|---|---|---|---|---|---|---|--------------|
| 1 | <u>Transferee - Add Expense Feature</u> | <u>Validating Transferee User is able to Add an Expense through MobilityX application</u> | 6 | 6 | 0 | 0 | 1 m 25.413 s |

(F)- Transferee - Add Expense Feature

| | | | | | |
|--------------------------------------|--------------------------------|-----------|---|-----------|---|
| PASSED | DURATION - 1 m 25.415 s | Scenarios |  | Steps |  |
| / 1:59:12.667 PM // 2:00:38.082 PM / | | Total - 1 | | Total - 6 | |
| | | Pass - 1 | | Pass - 6 | |
| | | Fail - 0 | | Fail - 0 | |
| | | Skip - 0 | | Skip - 0 | |

(S)- Validating Transferee User is able to Add an Expense through MobilityX application

| | | | | |
|--|--|--|---|---|
| <div>PASSED</div> <div>DURATION - 1 m 25.413 s</div> | |  | <div>Steps</div> <div>Total - 6</div> <div>Pass - 6</div> <div>Fail - 0</div> <div>Skip - 0</div> |  |
| <div>/ 1:59:12.669 PM // 2:00:38.082 PM /</div> | | | | |
| <div>Transferee - Add Expense Feature</div> | | | | |
| | | | | |

| # | Step / Hook Details | Status | Duration | | | | | | | |
|---|--|--------|----------|------------------------------|------------------|-----------------------|-----------------------------|------------------|----------------------|---|
| 1 | Given User is already logged in to MobilityX application with following credentials | PASSED | 24.461 s | | | | | | | |
| | UserLoginName | | | UserName | Password | UserAccessType | | | | |
| | Janranjan Sahoo | | | janaranjan.sahoo@intsof.com | relonetng1 | Trasnferree | | | | |
| 2 | Given I am on Mobility Journey Home page of MobilityX application, I click on add expense button | PASSED | 0.148 s | | | | | | | |
| 3 | And I enter following details on Create a new Expense Form, I click on Continue button | PASSED | 12.300 s | | | | | | | |
| | Receipt Currency | | | Reimbursement Account | | | | | | |
| | Indian Rupee | | | CHECK - USD (default) | | | | | | |
| 4 | And I enter following information in Expense Form and Click on Continue to itemization button | PASSED | 17.064 s | | | | | | | |
| | Expense Report Name | | | Check here to mail receipts* | Expense Category | Start Date | End Date | Gsa rate | NumberOfDependentTr* | * |
| | TestReport001 | | | Yes | Lump sum payment | 14 Sep 2021 | 15 Sep 2021 | 123 | 1 | |
| | * The data cell text(s) and extra column(s) have been cropped to fit in the available space. | | | | | | | | | |
| 5 | When I click on Review and Submit expense form button on Itemize expenses page | PASSED | 4.413 s | | | | | | | |
| 6 | Then I should be navigated to Review expense form having following details | PASSED | 3.311 s | | | | | | | |
| | Expense Report Name | | | Submitted amount | Requested amount | Reimbursement Account | Expense item and descripti* | Expense category | * | |
| | * The data cell text(s) and extra column(s) have been cropped to fit in the available space. | | | | | | | | | |