



GOODCABS



Executive
Dashboard



Passenger
Dashboard



City
Dashboard





GOODCABS

Distance Travelled

27

45

Fare amount

238

802

NAVIGATION



Clear all slicers

EXECUTIVE DASHBOARD

Total revenue

45.48M

Total Trips

92.8K

Total New Passengers

51K

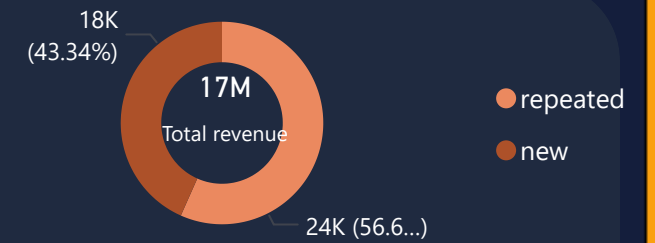
Average Passenger Rating

8.45

Monthwise Revenue



Top 5 Cities By Revenue

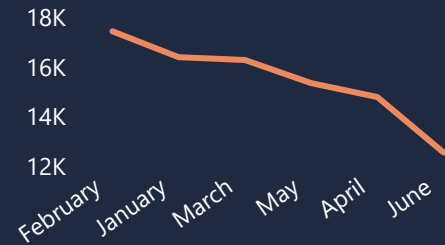


Revenue Contribution

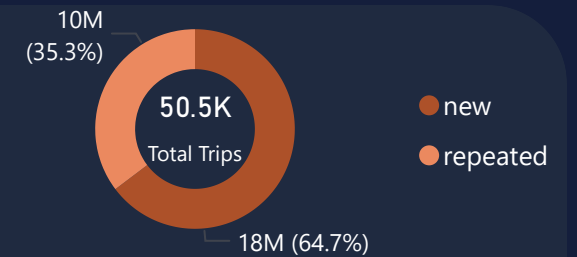
Weekday

Weekend

Monthwise Trips



Bottom 5 Cities By Revenue



Trip Contribution

Weekday

Weekend



GOODCABS

city_name

All

Passenger Rating

1

10

Month name

All

NAVIGATION



Clear all slicers

PASSENGER DASHBOARD

Total New Passengers

177K

Average Passenger Rating

7.66

AVERAGE DRIVER RATING

7.83

Total Trips

426K

Monthly total passengers



Repeat passenger analysis



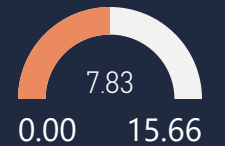
new

repeated

Average Passenger Rating




Average Driver Rating



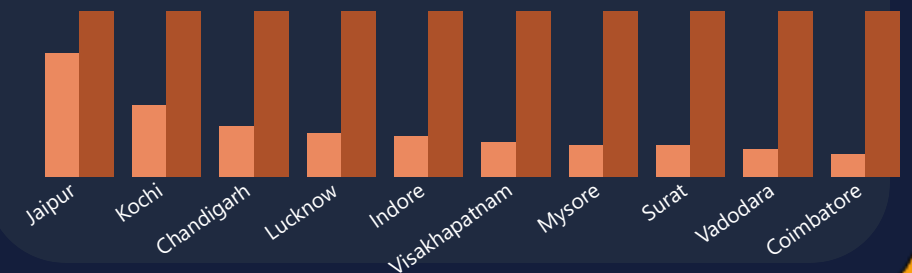
Citywise Target and New passengers

new passengers target new passengers



City-wise Total Passengers

Sum of new_passengers Sum of repeat_passenger_count





GOODCABS

city_name

All

Total Passengers

1543

12450

Month Name

All

NAVIGATION



Clear all slicers

CITY DASHBOARD

Total revenue

108.19M

Total Trips

425.9K

Total New Passengers

177K

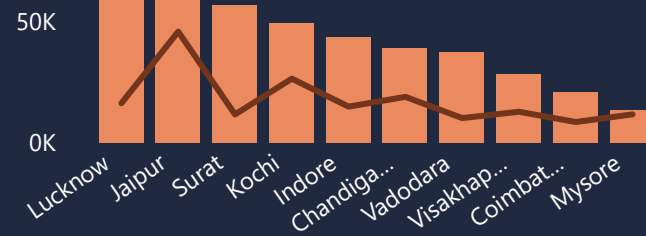
Average Passenger Rating

7.66

city_name	Sum of avg_fare_per_km	Sum of avg_fare_per_trip	Sum of total_trips	Sum of pct_contribution_of_total_trips
Chandigarh	12.06	283.69	38981	9.15
Coimbatore	11.15	166.98	21104	4.96
Indore	10.90	179.84	42456	9.97
Jaipur	16.12	483.92	76888	18.05
Kochi	13.93	335.25	50702	11.90
Lucknow	11.76	147.18	64299	15.10
Mysore	15.14	249.71	16238	3.81
Surat	10.66	117.27	54843	12.88
Vadodara	10.29	118.57	32026	7.52
Visakhapatnam	12.53	282.67	28366	6.66
Total	124.54	2,365.08	425903	100.00

Target trips vs Total trips

Sum of total_target_trips Total Trips



new

repeated

City wise distance travelled

