

BANK LOAN REPORT | SUMMARY



Summary

Overview

Report

STATE

All

PURPOSE

All

GRADE

All

Total Laon Applications

38.58K

MTD

4.3K

MOM

0.1

Total Funded Amount

\$435.8M

MTD

\$54M

MOM

13%

Total Amount Received

\$473.1M

MTD

\$58M

MOM

16%

Avg Interest Rate

12.0%

MTD

12%

MOM

3.5%

Avg DTI

13.3%

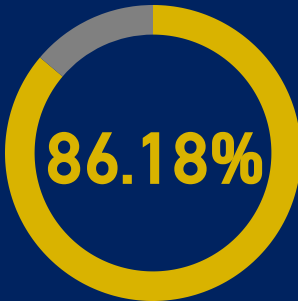
MTD

14%

MOM

2.7%

Good Loan Issued



Good Loan Applications

33K

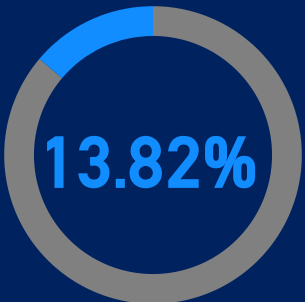
Good Loan Funded Amount

\$370.2M

Good Loan Received Amount

\$435.8M

Bad Loan Issued



Bad Loan Applications

5K

Bad Loan Funded Amount

\$65.5M

Bad Loan Received Amount

\$37.3M

loan_status	Total Loan Application	TOTAL FUNDED AMOUNT	Total Amount Received	MTD Total Amount Recieved	MTD Funded Amount	Avg Interest Rate	Avg DTI
Charged Off	5333	\$6,55,32,225	\$3,72,84,763	\$53,24,211	\$87,32,775	13.88%	14.00%
Current	1098	\$1,88,66,500	\$2,41,99,914	\$49,34,318	\$39,46,625	15.10%	14.72%
Fully Paid	32145	\$35,13,58,350	\$41,15,86,256	\$4,78,15,851	\$4,13,02,025	11.64%	13.17%
Total	38576	\$43,57,57,075	\$47,30,70,933	\$5,80,74,380	\$5,39,81,425	12.05%	13.33%

BANK LOAN REPORT | OVERVIEW



Summary

Overview

Report

SELECT MEAS...

TOTAL FUNDED AM...

STATE

AK

PURPOSE

All

GRADE

All

Total Laon Applications

78

MTD
0.0K

MOM
0.8

Total Funded Amount

\$1.0M

MTD
\$0M

MOM
116%

Total Amount Received

\$1.1M

MTD
\$0M

MOM
137%

Avg Interest Rate

12.8%

MTD
13%

MOM
9.1%

Avg DTI

15.0%

MTD
17%

MOM
24....

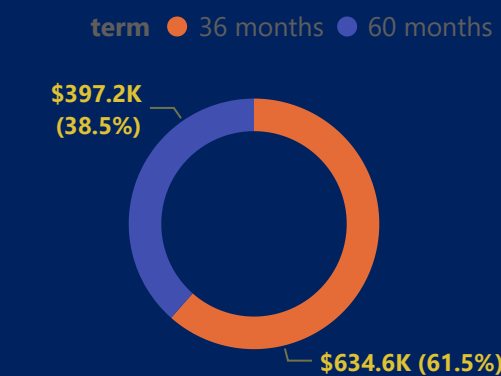
TOTAL FUNDED AMOUNT by month



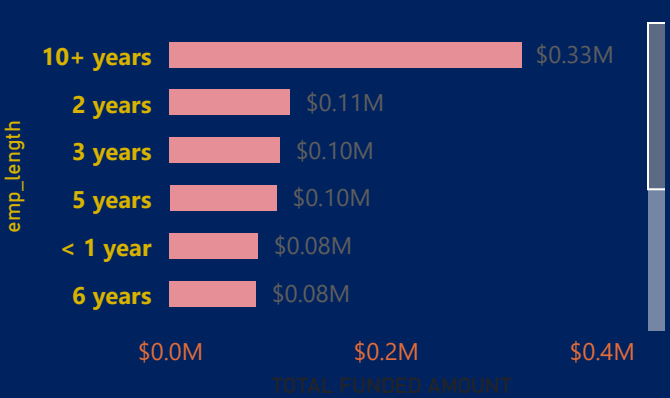
TOTAL FUNDED AMOUNT by address_state



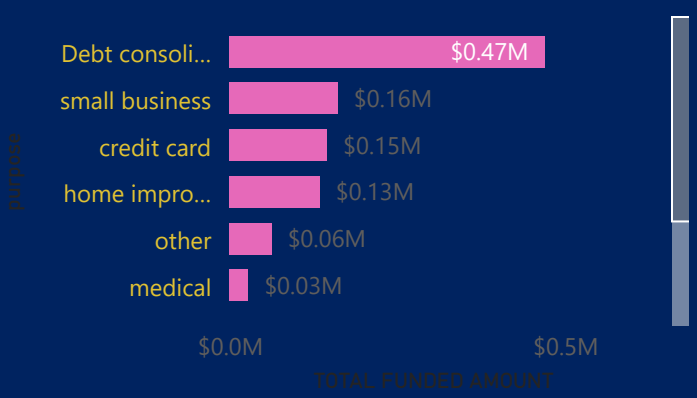
TOTAL FUNDED AMOUNT by term



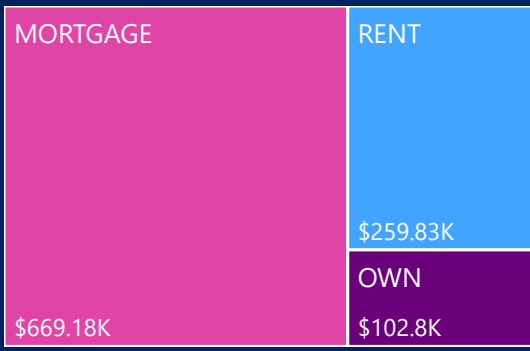
TOTAL FUNDED AMOUNT by emp_length



TOTAL FUNDED AMOUNT by purpose



TOTAL FUNDED AMOUNT by home_ownership



BANK LOAN REPORT | REPORT



Summary

Overview

Report

STATE

AK

PURPOSE

All

GRADE

All

Total Laon Applications

78

MTD
0.0K

MOM
0.8

Total Funded Amount

\$1.0M

MTD
\$0M

MOM
116%

Total Amount Received

\$1.1M

MTD
\$0M

MOM
137%

Avg Interest Rate

12.8%

MTD
13%

MOM
9.1%

Avg DTI

15.0%

MTD
17%

MOM
24....

ID	Purpose	Home Ownership	Grade	Sub Grade	Issue Date	Total Funded Amount	Sum of Int Rate	Sum of Installment	Total Amount Received
371702	small business	MORTGAGE	C	C3	09 January 2021	\$15,000	0.13	506.56	\$18,236
472454	credit card	MORTGAGE	C	C2	10 January 2021	\$10,000	0.13	338.01	\$12,157
638127	Debt consolidation	RENT	B	B3	11 January 2021	\$8,000	0.10	168.49	\$8,372
641299	credit card	MORTGAGE	A	A5	11 January 2021	\$7,000	0.07	215.86	\$7,771
645876	Debt consolidation	MORTGAGE	B	B3	11 January 2021	\$12,000	0.10	385.07	\$13,779
661137	Debt consolidation	RENT	B	B4	11 January 2021	\$12,000	0.11	391.39	\$12,907
664132	small business	MORTGAGE	A	A5	11 February 2021	\$15,000	0.08	467.70	\$16,838
664211	home improvement	MORTGAGE	A	A4	11 February 2021	\$6,500	0.07	201.57	\$7,133
273432	home improvement	OWN	C	C5	08 March 2021	\$12,200	0.12	406.91	\$14,649
382651	small business	MORTGAGE	C	C1	09 March 2021	\$9,325	0.13	312.08	\$5,546
384114	Debt consolidation	MORTGAGE	C	C4	09 March 2021	\$20,000	0.13	678.46	\$4,101
698976	Debt consolidation	RENT	A	A4	11 March 2021	\$12,000	0.07	372.12	\$13,361
704058	medical	RENT	D	D4	11 March 2021	\$8,000	0.16	193.06	\$10,737
709625	Debt consolidation	RENT	B	B5	11 March 2021	\$16,000	0.11	524.66	\$18,263
711928	Debt consolidation	MORTGAGE	B	B5	11 March 2021	\$7,200	0.11	236.10	\$7,748
712665	Debt consolidation	RENT	E	E2	11 March 2021	\$2,000	0.17	49.46	\$2,579
390660	other	MORTGAGE	B	B4	09 April 2021	\$20,000	0.12	663.28	\$22,592
500985	medical	MORTGAGE	D	D3	10 April 2021	\$16,000	0.15	557.26	\$15,316
501377	Debt consolidation	MORTGAGE	A	A5	10 April 2021	\$15,250	0.08	477.03	\$17,035
718626	home improvement	MORTGAGE	D	D3	11 April 2021	\$6,300	0.15	150.81	\$8,265
Grand Total						\$10,31,800	9.98	30,326.40	\$11,08,570