

1470

Count of EmpID

237

Sum of Attrition Count

16.1%

Attrition Rate

37

Average of Age

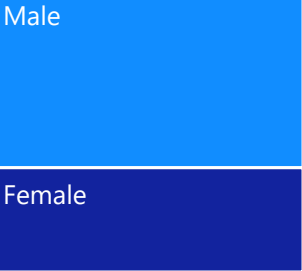
6.5K

Average of Mo...

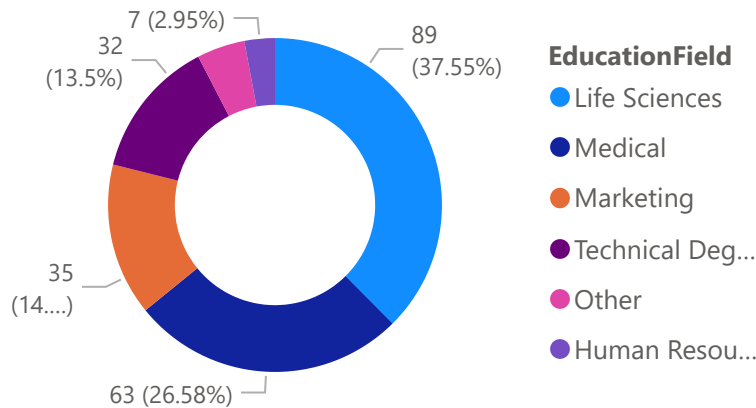
7.0

Average of Years...

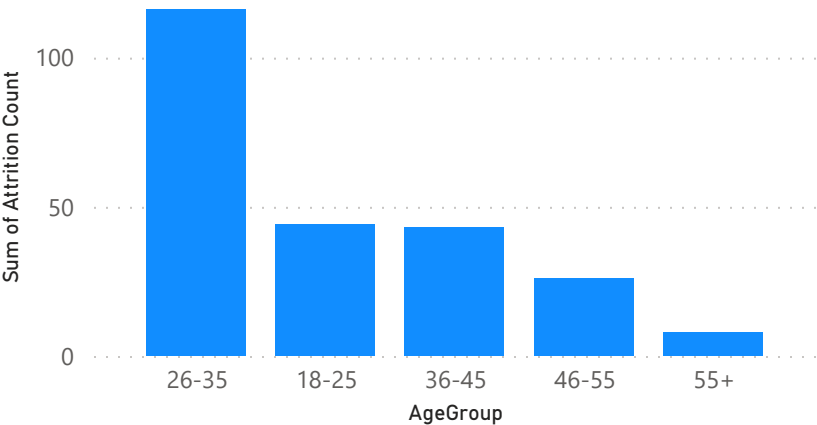
Attrition by gender



Attrition by EducationField

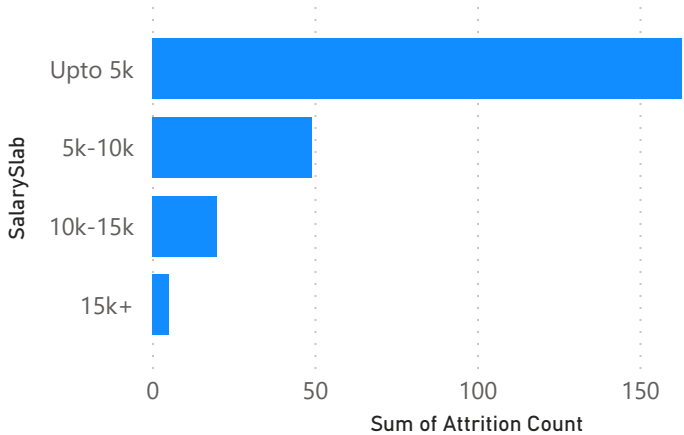


Attrition by AgeGroup

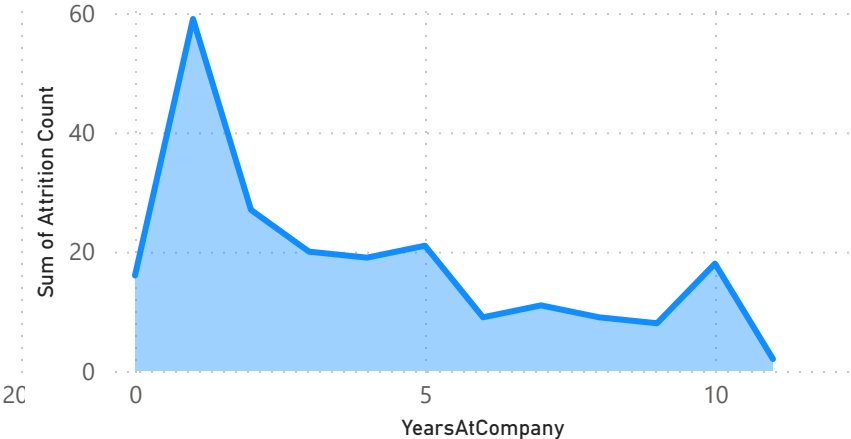


JobRole	1	2	3	4	Total
Healthcare Representative	2	2	1	4	9
Human Resources	5	2	3	2	12
Laboratory Technician	20	8	21	13	62
Manager	1	2	1	1	5
Manufacturing Director	2	2	4	2	10
Research Director	0	1	1	0	2
Research Scientist	13	10	15	9	47
Sales Executive	16	9	18	14	57
Sales Representative	7	10	9	7	33
Total	66	46	73	52	237

Attrition by SalarySlab



Attrition by year



Attrition by JobRole

