

FINANCE  
ANALYSIS  
DASHBOARD

Years

2019

2020

127.41M  
Total Revenue

39.04K  
Average Revenue

3264  
Total Countries

3264  
Total Transaction

Quarter

QTR 1

QTR 2

QTR 3

QTR 4

Stores

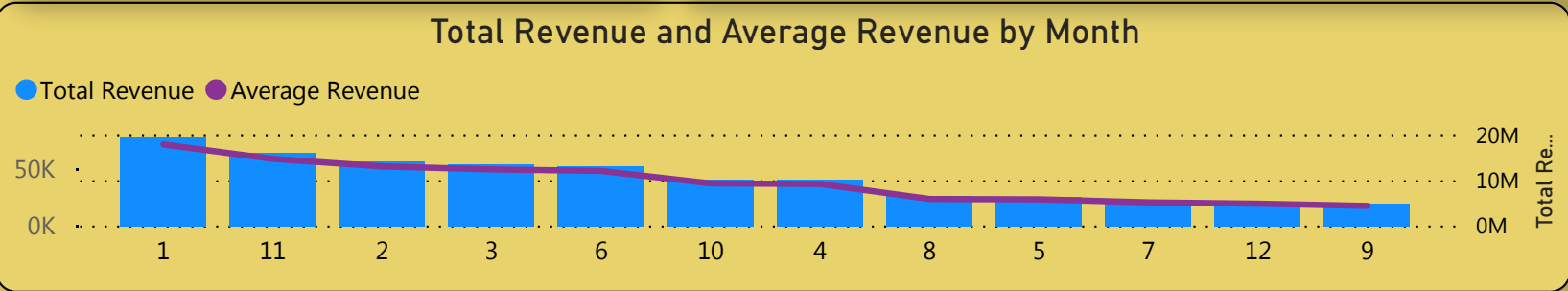
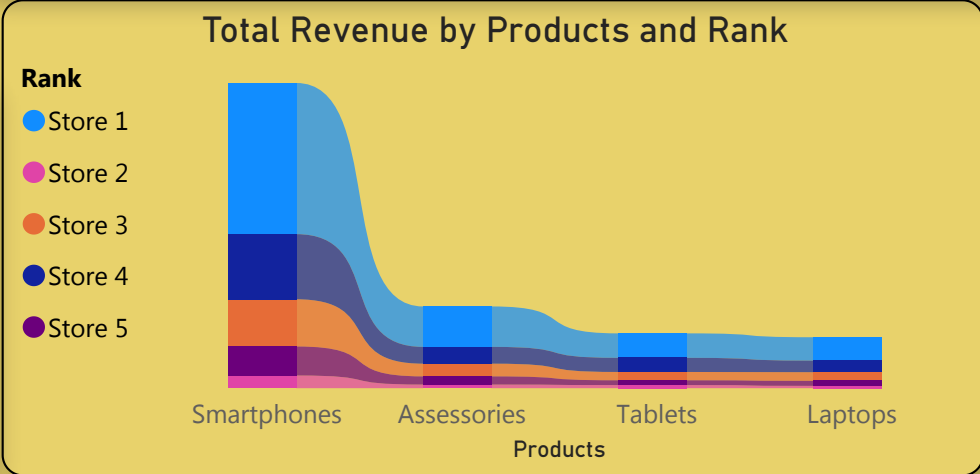
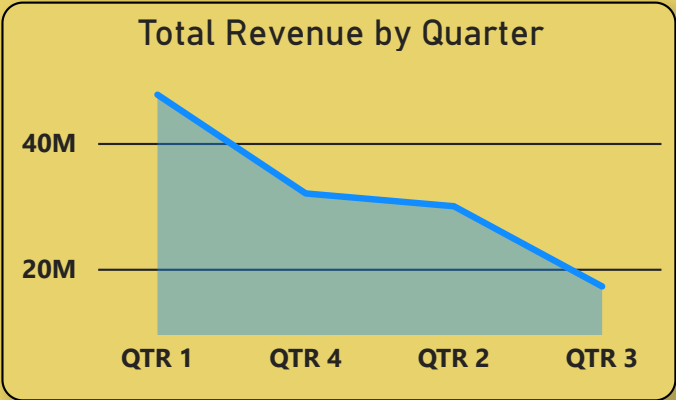
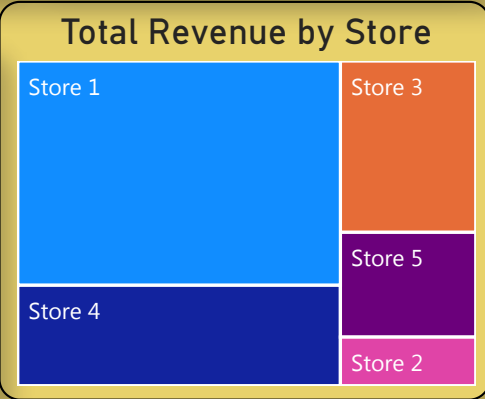
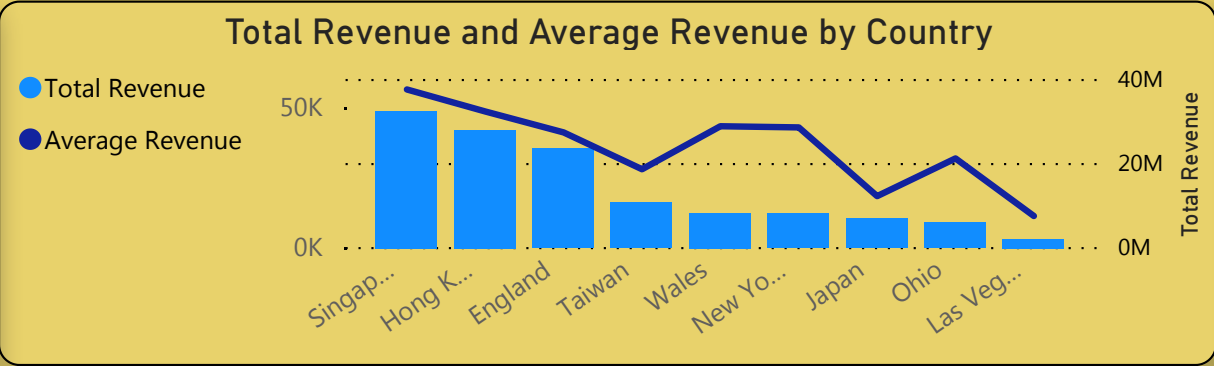
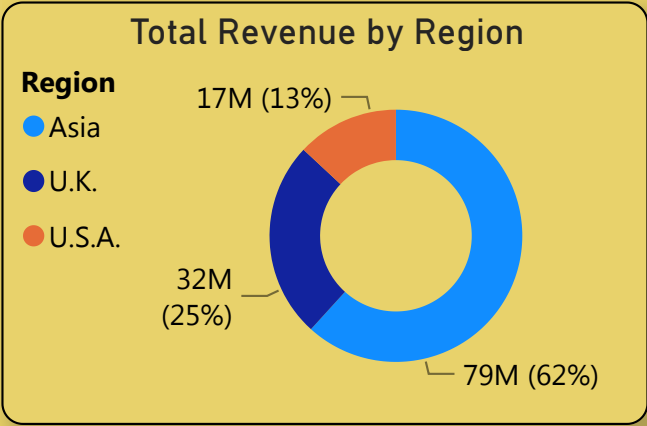
Store 1

Store 2

Store 3

Store 4

Store 5



Sales Reps	Total Transaction	Total Revenue
Yui M.	192	3,206,644.79
Winnie C.	192	5,632,002.98
Trevor P.	192	8,352,822.38
Toshiro T.	192	3,919,573.19
Simon W.	192	3,112,132.04
Michelle L.	192	3,384,749.78
Louis N.	192	19,008,610.84
Jason W.	192	8,313,976.45
Jansen B.	192	13,743,773.06
George C.	192	6,147,842.04
Emma J.	192	2,200,990.77
Edson L.	192	3,453,300.71
Dennis C.	192	8,649,488.06
Claire P.	192	6,930,946.28
Brayden K.	192	8,272,187.80
Total	3264	127,414,058.93