

Super Store Sales Dashboard

Region

Central

East

South

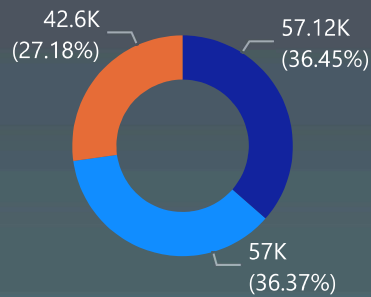
West

Sales by Region



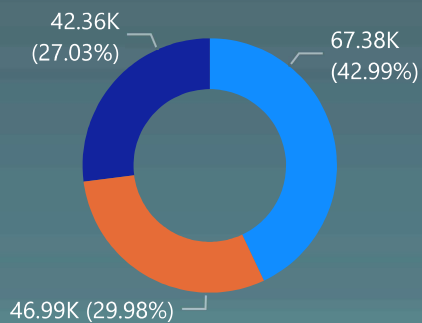
156.73K (100%)

Sales by Payment Mode



57.12K (36.45%)
57K (36.37%)
42.6K (27.18%)

Sales by Segment



46.99K (29.98%)

21K

Sum of Profit

157K

Sum of Sales

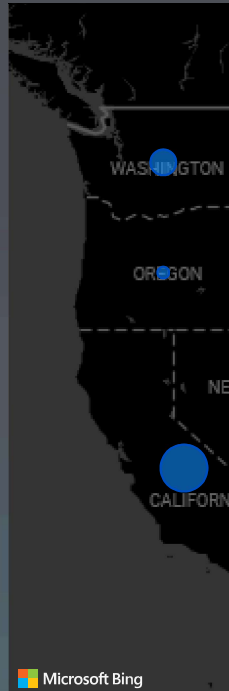
2193

Sum of Quantity

97

Average of AvgDelivery

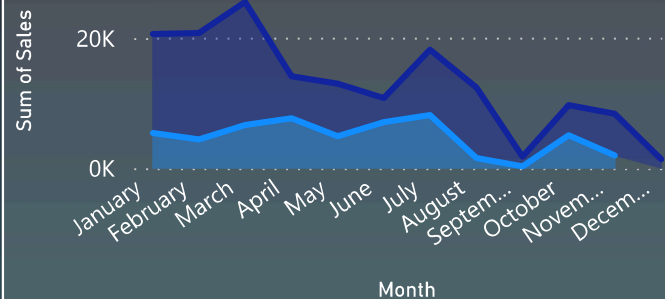
Sum of Sales and



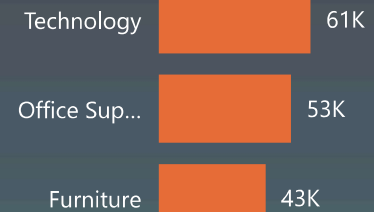
Microsoft Bing

Monthly Sales by YoY

Year ● 2019 ● 2020

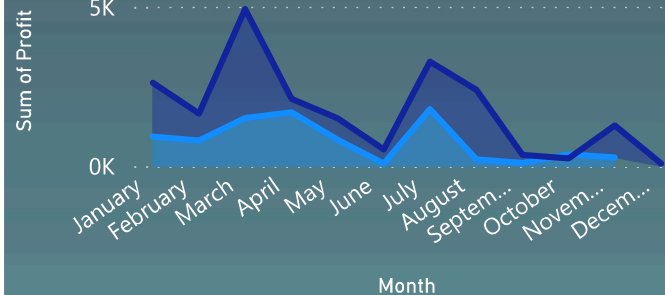


Sales by Category

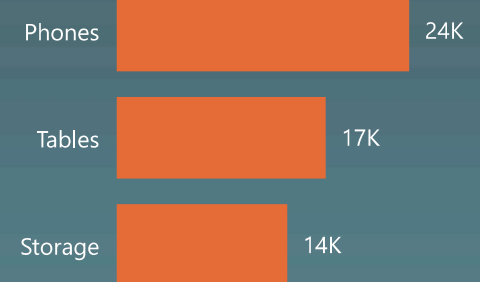


Monthly Profit by YoY

Year ● 2019 ● 2020



Sales by Subcategory



Standard C

First C

Second C

Same D