



L OVELY
P ROFESSIONAL
U NIVERSITY

Transforming Education Transforming India

Submitted to:

Prof. Bilal Ahmed

Submitted by:

Name – Vishal Kumar Yadav

Roll no. – 40

Reg no. – 12320598

Website Name – Tiffany.com

Perform website testing and identify the bugs using Selenium IDE and generate test reports.

1.

TestCase1 – Login/01

Description – Verification of Login page using valid Email id and password.

Extension: (Selenium IDE) - Selenium IDE - tiffany.com* — Mozilla Firefox

Project: tiffany.com*

Tests +

Search tests...

https://www.tiffany.com

Command	Target	Value
1. open	/	
2. set window size	1550x830	
3. mouse over	css=account-icon	
4. click	css=account-icon	
5. mouse out	css=account-icon	
6. click	id=txtEmail	
7. type	id=txtEmail	vishalcr7m10@gmail.com
8. click	id=txtPassword	
9. type	id=txtPassword	#Chiku2109
10. click	id=btnSignIn	

Command: # #

Target: #

Value: #

Description: #

Log Reference

Log	Reference
1. open on / OK	14:22:19
2. setWindowSize on 1550x830 OK	14:22:20
3. mouseOver on css=account-icon OK	14:22:22
4. click on css=account-icon OK	14:22:25
5. mouseOut on css=account-icon OK	14:22:26
6. click on id=txtEmail OK	14:22:32
7. type on id=txtEmail with value vishalcr7m10@gmail.com OK	14:22:34
8. click on id=txtPassword OK	14:22:36
9. type on id=txtPassword with value #Chiku2109 OK	14:22:38
10. click on id=btnSignIn OK	14:22:40
1. Login/001* completed successfully	14:22:40

2.

TestCase2 – LoginFailed/02

Description – Verification of Login Page with invalid Email id and password.

Extension: (Selenium IDE) - Selenium IDE - tiffany.com* — Mozilla Firefox

Project: tiffany.com*

Tests +

Search tests...

https://www.tiffany.com

Command	Target	Value
4. mouse over	css=account-icon	
5. click	css=account-icon	
6. mouse out	css=account-icon	
7. click	css=sign-in	
8. click	id=txtEmail	
9. type	id=txtEmail	vishalcr7m10@gmail.com
10. click	id=txtPassword	
11. type	id=txtPassword	#chiku2109
12. click	id=btnSignIn	

Command: # #

Target: #

Value: #

Description: #

Log Reference

Log	Reference
3. mouseOver on css=appointmentLabel OK	14:43:36
4. mouseOver on css=account-icon OK	14:43:38
5. click on css=account-icon OK	14:43:39
6. mouseOut on css=account-icon OK	14:43:40
7. click on css=sign-in OK	14:43:44
8. click on id=txtEmail OK	14:43:45
9. type on id=txtEmail with value vishalcr7m10@gmail.com OK	14:43:46
10. click on id=txtPassword OK	14:43:47
11. type on id=txtPassword with value #chiku2109 OK	14:43:48
12. click on id=btnSignIn OK	14:43:49
2. LoginFailed/002* completed successfully	14:43:49

Description – Search for specific product without login.

Extension: (Selenium IDE) - Selenium IDE - tiffany.com* — Mozilla Firefox

Project: tiffany.com*

Tests +

Search tests...

1 Login/001*

2 LoginFailed/002*

3 SearchingSpecificProduct/003*

4 AddToCart/004*

5 Re-register/005*

Test execution speed

https://www.tiffany.com

Command	Target	Value
1 open	/	
2 set window size	550x693	
3 click	id=SearchInput	
4 type	id=SearchInput	jewelry
5 send keys	id=SearchInput	\${KEY_ENTER}
6 run script	window.scrollTo(0,4.800000190734863)	
7 click	css=link-active_product-title__details_name__split	

Command

Target

Value

Description

Log Reference

'2 LoginFailed/002' completed successfully

Running '3 SearchingSpecificProduct/003'

1. open on / OK

2. setWindowSize on 550x693 OK

3. click on id=SearchInput OK

4. type on id=SearchInput with value jewelry OK

5. sendKeys on id=SearchInput with value \${KEY_ENTER} OK

6. runScript on window.scrollTo(0,4.800000190734863) OK

7. Trying to find css=link-active_product-title__details_name__split... OK

Warning Element found with secondary locator xpath=/main/@id=main*/div/div/div/tiffany-grid/div/div[2]/div/div/div/article/a/div[4]/p/span. To use it by default, update the test step to use it as the primary locator.

'3 SearchingSpecificProduct/003' completed successfully

Description – Add a product to the cart while logged in.

The screenshot displays the Selenium IDE interface with the following details:

- Project:** tiffany.com*
- Address Bar:** https://www.tiffany.com
- Test Suite:**
 - 1 Login/001*
 - 2 LoginFailed/002*
 - 3 SearchingSpecificProduct/003*
 - 4 AddToCart/004* (Selected)
 - 5 Re-register/005*
- Test Step Details (Step 4):**
 - Command:** mouse over
 - Target:** css=product-description__addtobag_btn_text-static_addtobagtext span:nth-child(1)
 - Value:** css=product-description__addtobag_btn_text-static_addtobagtext span:nth-child(1)
- Log:**
 - Warning Element found with secondary locator xpath=(//img[@alt=Tiffany & Co. Schlumberger@Sixteen Stone Ring])[3]. To use it by default, update the test step to use it as the primary locator.
 - 5. click on css=icon-right OK
 - 6. Trying to find css=size-overlay__body:nth-child(1).size-overlay__body--item--button... OK
 - 7. mouseOver on css=product-description__addtobag_btn_text-static_addtobagtext span:nth-child(1) OK
 - 8. mouseOut on css=product-description__addtobag_btn_text-static_addtobagtext span:nth-child(1) OK
 - 9. mouseOver on css=product-description__addtobag_btn_text-static_addtobagtext span:nth-child(2) OK
 - 10. click on css=product-description__addtobag_btn_text-static_addtobagtext span:nth-child(2) OK
 - 11. mouseOver on css=product-description__addtobag_btn_text-static OK
 - 12. mouseOut on css=product-description__addtobag_btn_text-static OK
 - 13. Trying to find linkText=Tiffany & Co. Schlumberger@Sixteen Stone Ring... OK
 - 4.AddToCart/004* completed successfully

5.

TestCase5 – Re-register/05

Description – Re-registering using existing account credentials.

Extension: (Selenium IDE) - Selenium IDE - tiffany.com* — Mozilla Firefox


Project: tiffany.com*



Tests + ▶ ▶ ⌂ ⌚

Search tests... 🔍

https://www.tiffany.com

	Command	Target	Value
✓ 1 Login/001*			
✓ 2 LoginFailed/002*			
✓ 3 SearchingSpecificPro			
✓ 4 AddToCart/004*			
✓ 5 Re-register/005*			
5	✓ click	css=account-icon	
6	✓ mouse out	css=account-icon	
7	✓ click	linkText=Register	
8	✓ click	id=CustomerName_ctl00_btFirstName	
9	✓ type	id=CustomerName_ctl00_btFirstName	vishal
10	✓ click	id=CustomerName_ctl00_btLastName	
11	✓ type	id=CustomerName_ctl00_btLastName	yadav
12	✓ click	id=btEmail	
13	✓ type	id=btEmail	vishalcr7m10@gmail.com
14	✓ click	id=btnSubmit	

Command # 

Target  

Value

Description

Log Reference

5. click on css=account-icon OK 14:52:29

6. mouseOut on css=account-icon OK 14:52:29

7. click on linkText=Register OK 14:52:33

8. click on id=CustomerName_ctl00_btFirstName OK 14:52:33

9. type on id=CustomerName_ctl00_btFirstName with value vishal OK 14:52:36

10. click on id=CustomerName_ctl00_btLastName OK 14:52:37

11. type on id=CustomerName_ctl00_btLastName with value yadav OK 14:52:37

12. click on id=btEmail OK 14:52:37

13. type on id=btEmail with value vishalcr7m10@gmail.com OK 14:52:37

14. click on id=btnSubmit OK 14:52:38

'5 Re-register/005' completed successfully 14:52:38

Test Cases for Assigned Project Title: tiffany.com

Test Scenario	Login, reregistering, searching and adding item to cart	Tester	Vishal Kumar Yadav	Date	December 10, 2023
----------------------	---	---------------	--------------------	-------------	-------------------

ID	Test Case	Pre-condition	Test Steps	Test Data	Expected Output	Post-condition	Actual Output	Status	Comments
Login_001	Verification of Login Page with Valid Username and Password	Username and Password need to match for Log In	a. Type correct Username or Email Address b. Type correct Password c. Press on the Log In button	a. Valid Username b. Valid Password c. Button clicked	Log In Successful	Tiffany Dashboard is visible	Log In Successful	Pass	
Login_002	Verification of Login Page with Invalid Username and Password	Username and Password need not to match for Log In	a. Type correct Username or Email Address b. Type incorrect Password c. Press on the Log In button	a. Valid Username b. Invalid Password c. Button clicked	Your email address and password combination do not match any of our accounts.	Tiffany Dashboard is not visible	Your email address and password combination do not match any of our accounts.	Pass	

Search_003	Searching for specific product.	searching without login to the profile.	a. find out search bar. b. Type 'jewelry'. c. click on search button. d. Select the specific product.	a. Keyword is 'jewelry' b. selecting the specific product.	provides the list of jewelry, and selects the desired product.	Jewelry list Dashboard is visible	Shows the Jewelry list Dashboard	Pass	
AddTo Cart_004	Adding the product in the cart.	Searching and adding the product in the cart with login to the profile.	a. Search for the jewelry. b. Select the product. c. Press the add to cart. d. Click on the Cart icon.	a. Keyword is 'jewelry' b. selecting the specific product. c. Selected product added to cart.	Product is added to the cart.	Cart list dashboard appears with product/items added for checkout	Product added to cart successfully.	Pass	
Re-register_005	Reregistering with the existing account credentials	need to have an account & recreation of account with same credential as previous one.	a. Type correct Username or Email Address b. Type correct Password c. Press on the Log In button	a. Existing username/ email. b. add Name & surname c. Create Account button clicked	Account already exists.	Create Account / Sign up pop-up appears	Your email matches to an existing account	Pass	