

Ecommerce Sales Dashboard

Qtr 1

Qtr 2

Qtr 3

Qtr 4

State

All

438K

Amount

5615

Quantity


37K

Profit

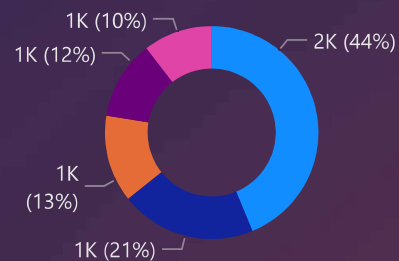
121.0...

AOV

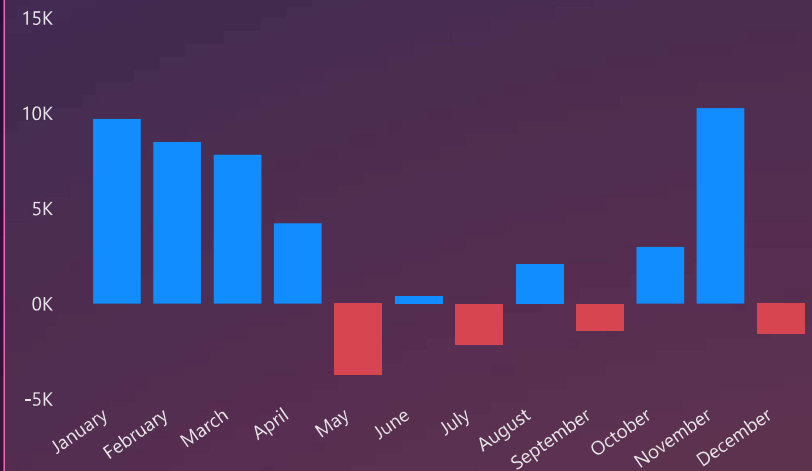
Sum of Amount by State



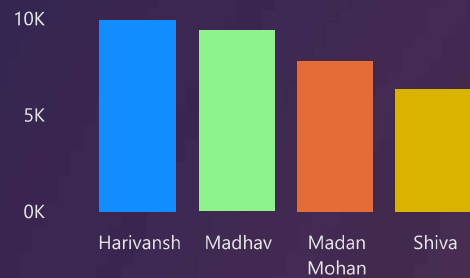
Quantity by PaymentMode



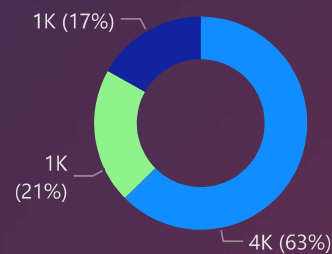
Profit by Month



Top Customers



Quantity by Category



Sum of Profit by Sub-Category

