

7.83	7.66	254.02	12.86	19.13
Average_Driver_Rating	Average_Passenger_Rate	Average_Trip_Cost	Average_Fare per KM	Average_Trip_Distance (KM)

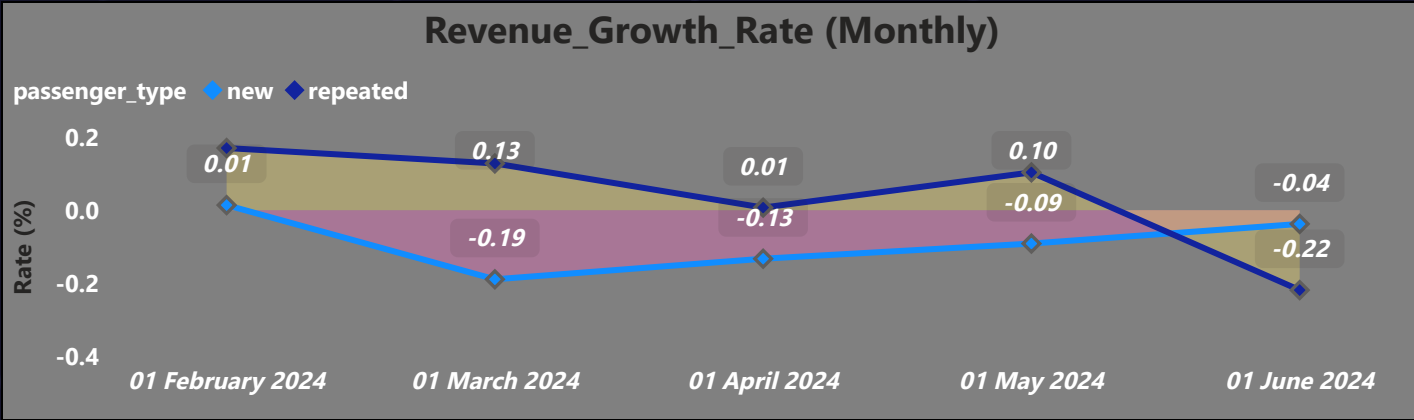
425903	108188091	8146320
Total_Trips	Total_Fare (Revenue)	Total_Distance_Travelled...

45	5
Max of dis._travelled(km)	Min of dis._travelled(km)

176998	61311	238309
New_Passengers	Repeat_Passengers	Total_Passengers

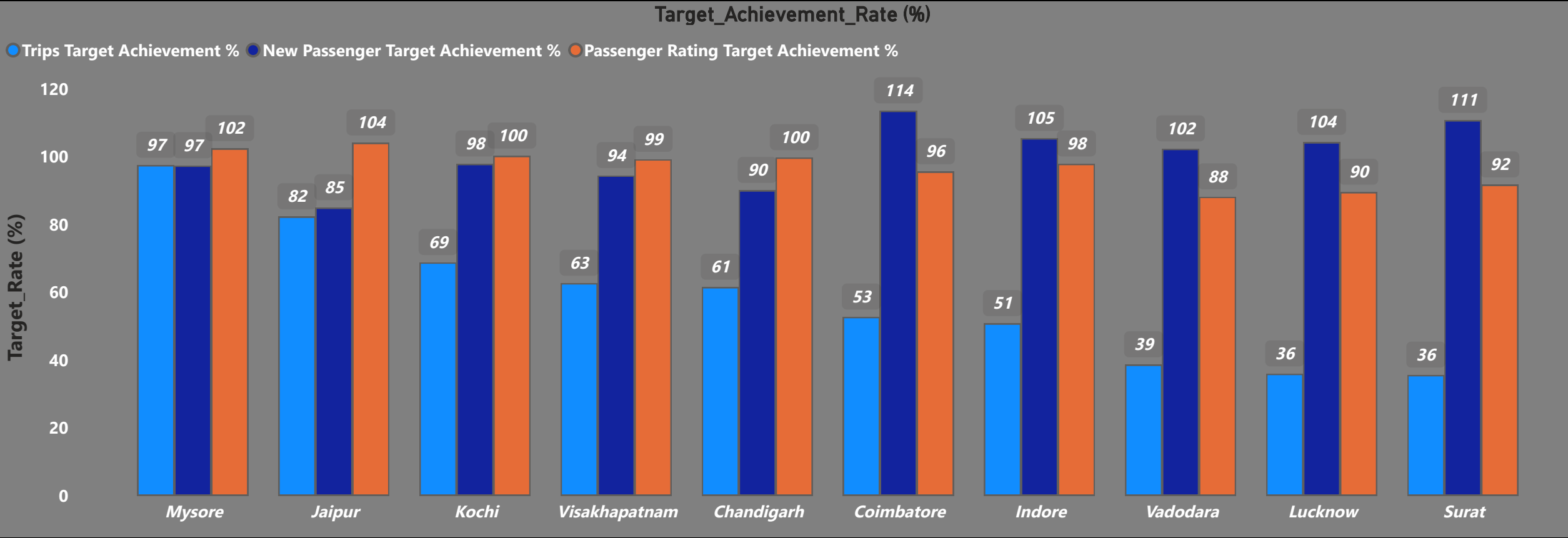
New vs repeated Passenger Trip Ratio			
City_name	NewPassengerTrips	RepeatPassengerTrips	TripRatio_New_Repeat
Surat	11626	43217	0.27
Lucknow	16260	48039	0.34
Vadodara	10127	21899	0.46
Indore	14863	27593	0.54
Coimbatore	8514	12590	0.68
Total	176998	248905	0.71

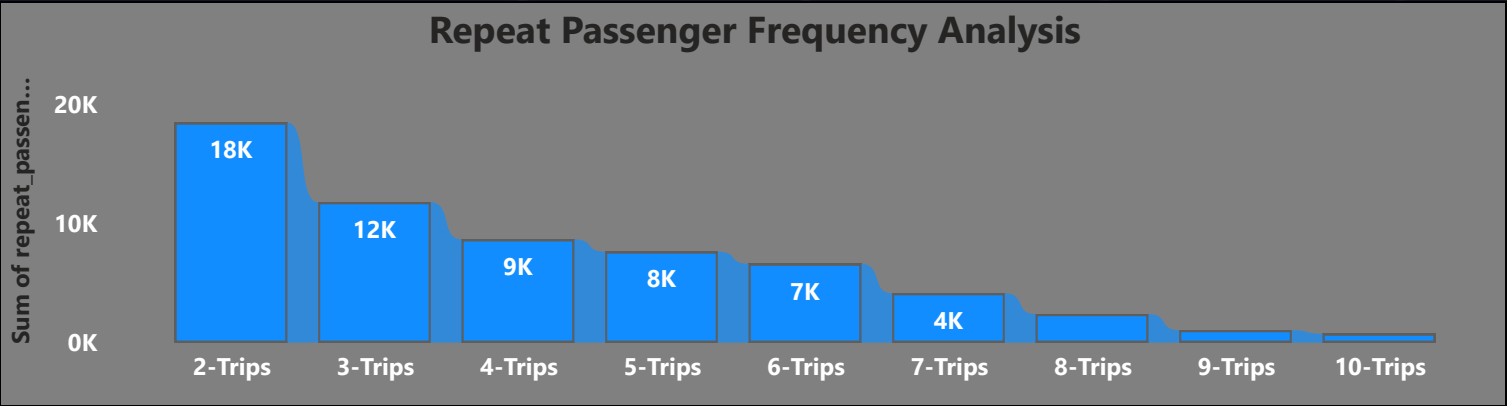
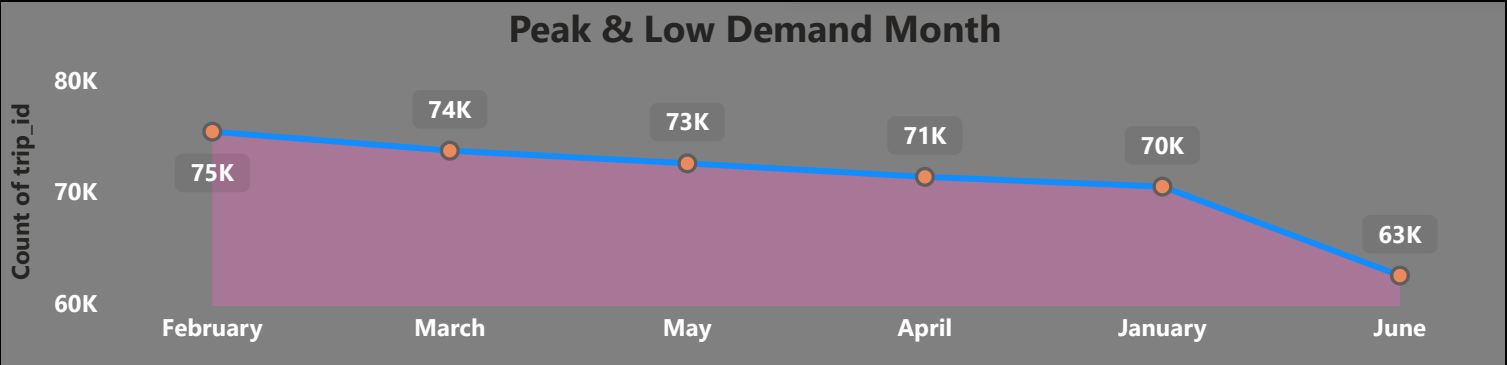
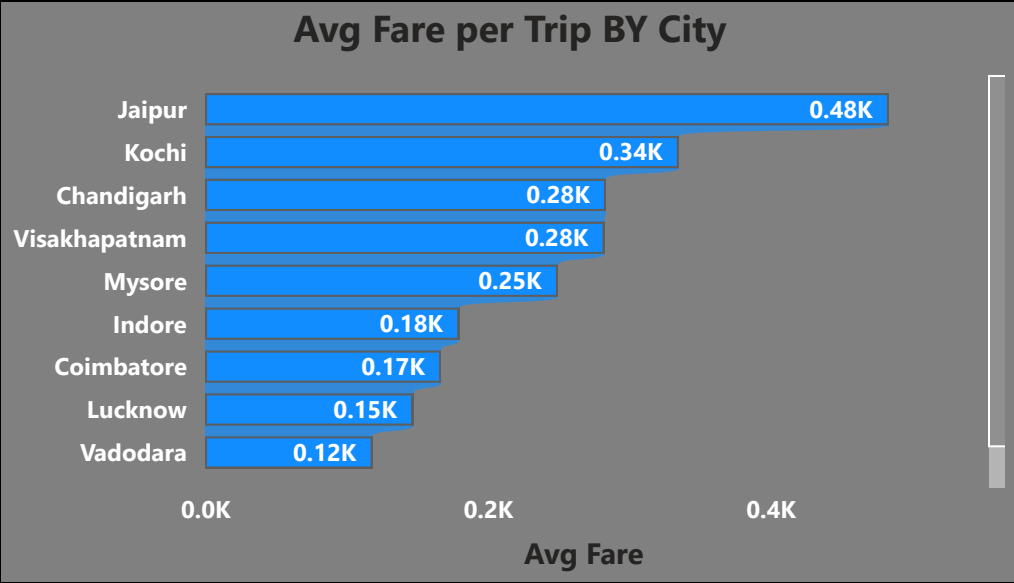
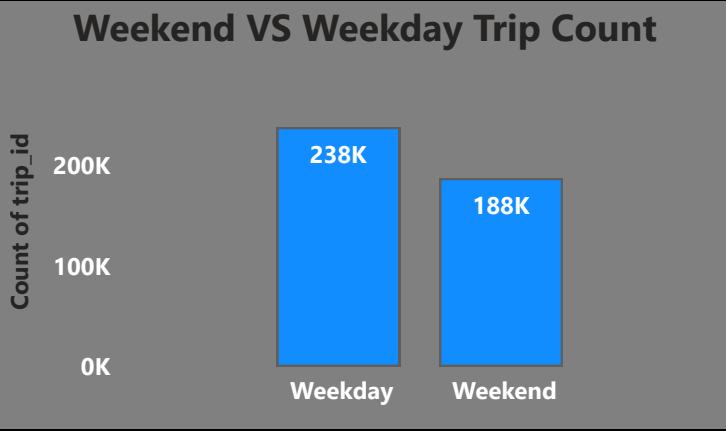
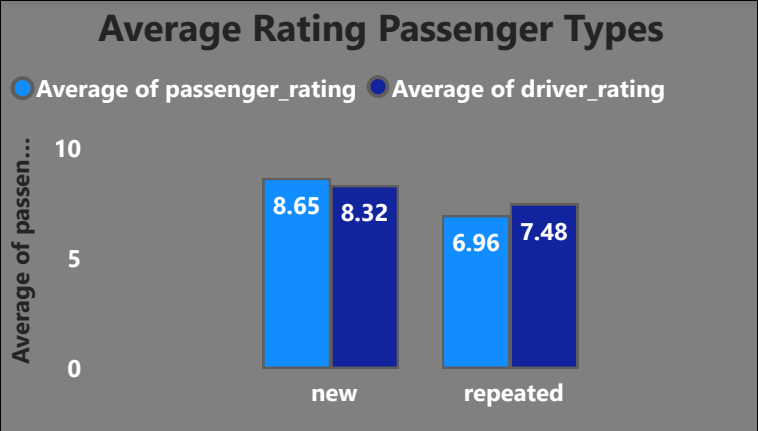
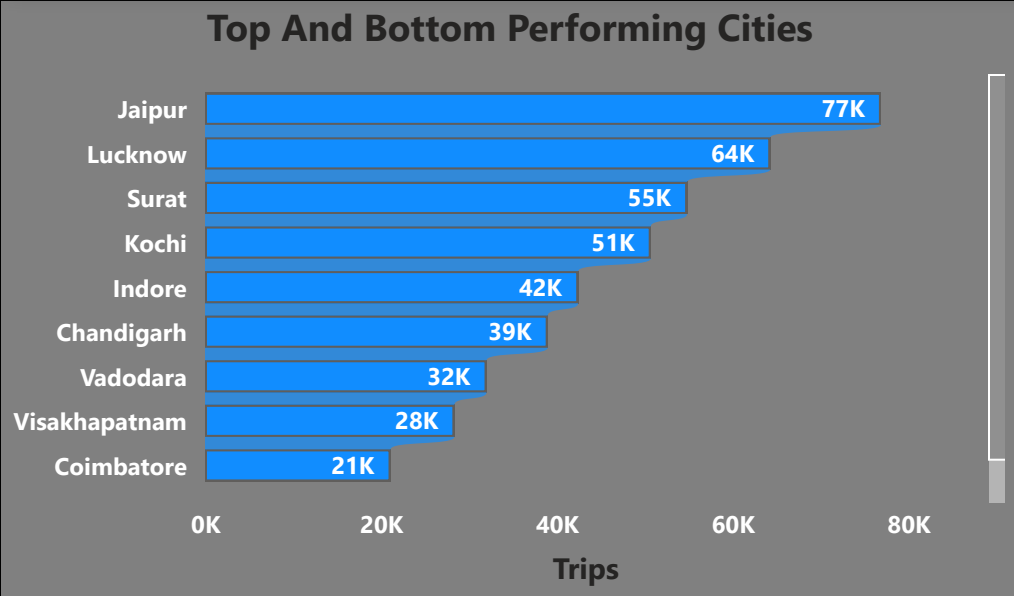
Repeat Passenger Rate (RPR%)			
City_name	Total Passengers	Repeat Passengers	RPR%
Surat	20264	8638	42.63
Lucknow	25857	9597	37.12
Indore	22079	7216	32.68
Vadodara	14473	4346	30.03
Visakhapatnam	17855	5108	28.61
Total	238309	61311	25.73



Trip Type New Repeat	
Passenger_type	Count of trip_id
repeated	248905
new	176998
Total	425903

Target Achievement Rate %			
City_name	New Passenger Target Achievement %	Trips Target Achievement %	Passenger Rating Target Achievement %
Chandigarh	90.04	61.48	99.71
Coimbatore	113.52	52.69	95.55
Indore	105.41	50.76	97.85
Jaipur	84.92	82.28	104.05
Kochi	97.84	68.77	100.19
Lucknow	104.23	35.91	89.51
Total	95.62	55.55	96.06





Business Request Analysis

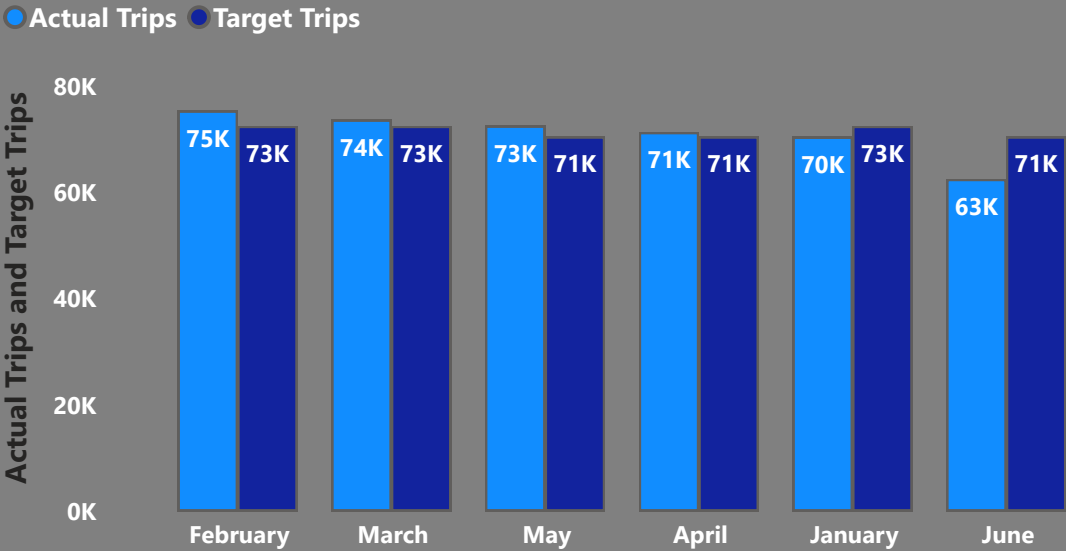
City Level Repeat Passenger Trip Frequency

City_name	2-Trips	3-Trips	4-Trips	5-Trips	6-Trips	7-Trips	8-Trips	9-Trips	10-Trips
Visakhapatnam	51.25	24.96	9.98	5.44	3.19	1.98	1.39	0.88	0.92
Jaipur	50.14	20.73	12.12	6.29	4.13	2.52	1.90	1.20	0.97
Mysore	48.75	24.44	12.73	5.82	4.06	1.76	1.42	0.54	0.47
Kochi	47.67	24.35	11.81	6.48	3.91	2.11	1.65	1.21	0.81
Indore	34.34	22.69	13.40	10.34	6.85	5.24	3.26	2.38	1.51
Chandigarh	32.31	19.25	15.74	12.21	7.42	5.48	3.47	2.33	1.79
Coimbatore	11.21	14.82	15.56	20.62	17.64	10.47	6.15	2.31	1.22
Vadodara	9.87	14.17	16.52	18.06	19.08	12.86	5.78	2.05	1.61
Surat	9.76	14.26	16.55	19.75	18.45	11.89	6.24	1.74	1.35
Total	304.96	194.44	140.62	123.43	104.91	65.64	37.69	16.54	11.77

City Level Fare And Trip Summary

City_name	Total Trips	Average Fare (KM)	Average Fare Trip	% Contribution
Chandigarh	38981	12.18	283.69	9.15
Coimbatore	21104	11.30	166.98	4.96
Indore	42456	11.07	179.84	9.97
Jaipur	76888	16.25	483.92	18.05
Kochi	50702	14.13	335.25	11.90
Lucknow	64299	12.14	147.18	15.10
Mysore	16238	15.40	249.71	3.81
Surat	54843	10.92	117.27	12.88
Total	425903	126.64	2,365.07	100.00

Monthly Target Performnce



Top & Bottom 3 Cities For New Passengers		
City_name	Total New Passengers	City Category
Jaipur	45856	Top 3
Kochi	26416	Top 3
Chandigarh	18908	Top 3
Surat	11626	Bottom 3
Vadodara	10127	Bottom 3
Coimbatore	8514	Bottom 3
Total	121447	

