

Room Type

All

City

All

Room Category

All

mmm yy

May 22

June 22

July 22

week no

W 19

W 20

W 21

W 22

W 23

W 24

W 25

W 26

W 27

W 28

W 29

W 30

W 31

Revenue

1.71bn

RevPar

7.35K

DSRN

2.53K

Occupanc...

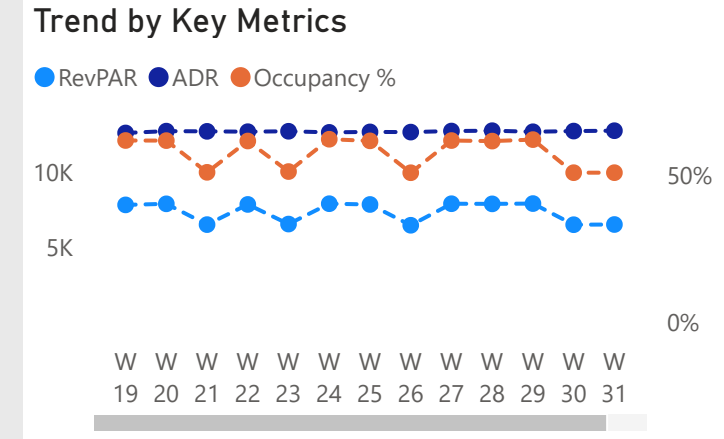
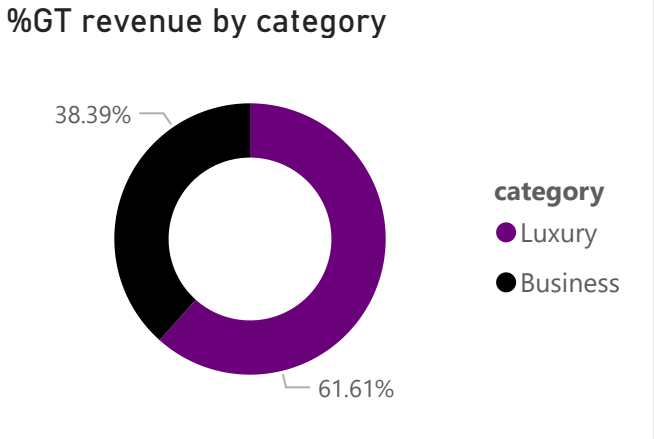
58%

ADR

12.70K

Realisation

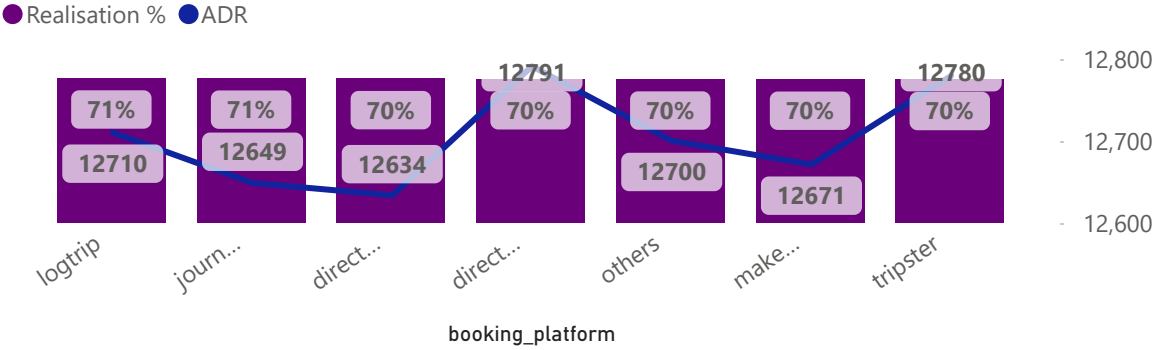
70%



day_type	RevPAR	Occupancy %	ADR	Realisation %
weekday	7,101.15	56%	12,683.18	70%
weekend	7,971.63	63%	12,725.49	71%
Total	7,347.15	58%	12,696.12	70%

property_id	property_name	city	revenue	RevPAR	Occupancy %	ADR	DSRN	DURN	Realis
16558	Atliq Grands	Delhi	36M	7,525	66%	11,436	52	24	
16559	Atliq Exotica	Mumbai	117M	10,629	66%	16,141	121	56	
16560	Atliq City	Delhi	54M	6,281	54%	11,714	95	36	
16561	Atliq Blu	Delhi	57M	8,612	66%	13,115	73	33	
16562	Atliq Bay	Delhi	56M	6,254	53%	11,712	98	36	
16563	Atliq Palace	Delhi	88M	8,269	66%	12,480	117	54	
17558	Atliq Grands	Mumbai	74M	7,953	54%	14,839	102	38	
17559	Atliq Exotica	Mumbai	93M	10,107	66%	15,293	101	47	
17560	Atliq City	Mumbai	87M	7,763	53%	14,629	123	45	
17561	Atliq Blu	Mumbai	73M	9,447	66%	14,271	85	39	
17562	Atliq Bay	Mumbai	51M	6,803	45%	15,167	83	26	
17563	Atliq Palace	Mumbai	100M	10,592	66%	16,016	104	49	
17564	Atliq Seasons	Mumbai	65M	7,397	45%	16,597	97	31	
18558	Atliq Grands	Hyderabad	46M	5,514	53%	10,331	91	34	
18559	Atliq Exotica	Hyderabad	47M	4,061	45%	9,111	128	40	
Total			1688M	7,337	58%	12,696	2,528	1,025	

Realisation % and ADR by booking_platform





Filters

Filter by pr... ▾

All ▾

Filter by City ▾

All ▾

Filter by Sta... ▾

All ▾

Filter by Pla... ▾

All ▾

Filter by Mo... ▾

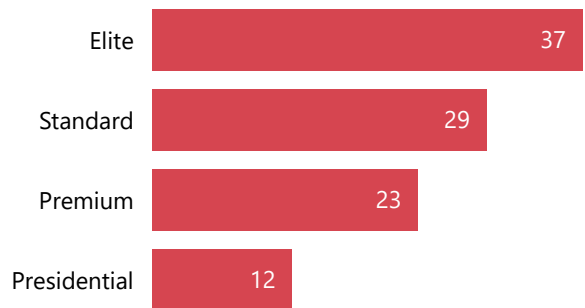
All ▾

Filter by We... ▾

All ▾

property_id	property_name	city	Average Rating	Occupancy %	Cancellat
16562	Atliq Bay	Delhi	3.07	53%	
17562	Atliq Bay	Mumbai	2.36	45%	
18562	Atliq Bay	Hyderabad	4.30	66%	
19562	Atliq Bay	Bangalore	4.28	66%	
16561	Atliq Blu	Delhi	4.28	66%	
17561	Atliq Blu	Mumbai	4.30	66%	
18561	Atliq Blu	Hyderabad	4.25	66%	
19561	Atliq Blu	Bangalore	3.08	53%	
16560	Atliq City	Delhi	3.01	54%	
17560	Atliq City	Mumbai	3.04	53%	
18560	Atliq City	Hyderabad	4.26	66%	
19560	Atliq City	Bangalore	4.28	66%	
16559	Atliq Exotica	Mumbai	4.32	66%	
17559	Atliq Exotica	Mumbai	4.32	66%	
18559	Atliq Exotica	Hyderabad	2.33	45%	
19559	Atliq Exotica	Bangalore	3.05	54%	
16558	Atliq Grands	Delhi	4.25	66%	
17558	Atliq Grands	Mumbai	3.05	54%	
18558	Atliq Grands	Hyderabad	3.07	53%	
19558	Atliq Grands	Bangalore	2.36	44%	
16563	Atliq Palace	Delhi	4.27	66%	

Booking % by Room class



Revenue by property name

