

Credit Card Transaction Report

Transaction
Amount

45M

Total
Transaction

656K

Total Revenue

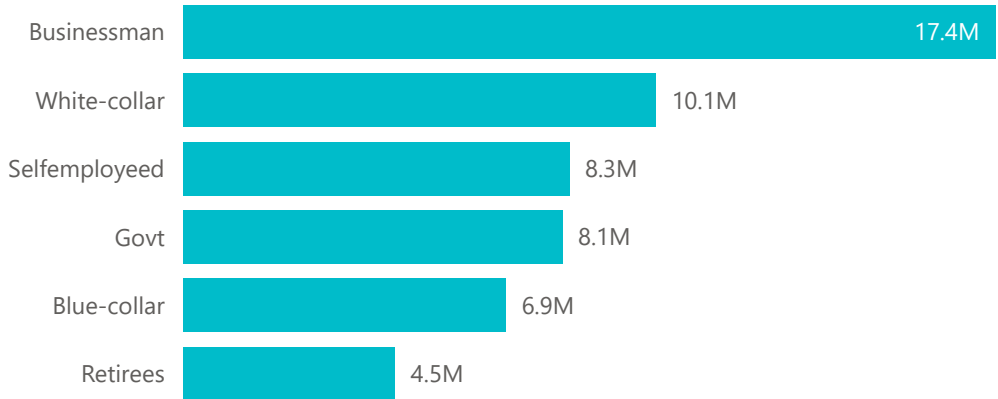
55M

Total Interest

7.84M

Card_Category	Sum of Revenue	Sum of Total_Trans_Amt	Sum of Interest_Earned
Blue	46139398	36957875	64,95,887.74
Gold	2454072	2024078	3,73,784.16
Platinum	1135608	953314	1,61,629.05
Silver	5586332	4586746	8,12,081.28
Total	55315410	44522013	78,43,382.23

Revenue by Job Type



Q2

Q3

Q1

Q4

Week_Start_Date

All

F

M

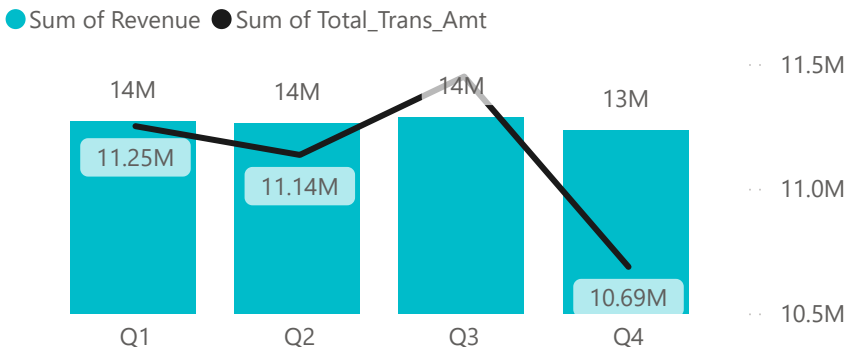
Blue

Platinum

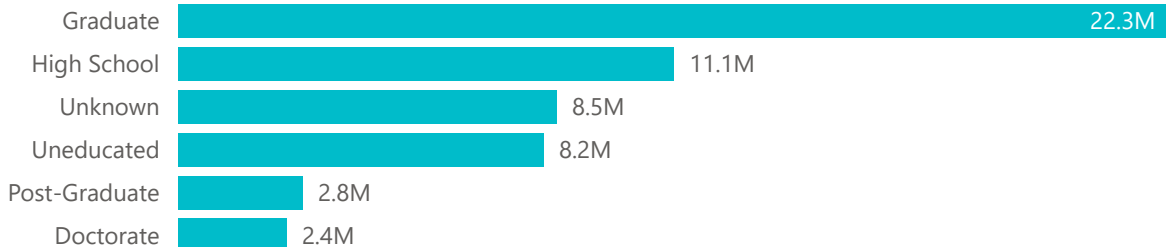
Gold

Silver

QTR Revenue and Total Transaction



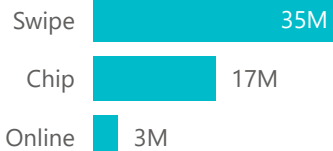
Revenue by Education Type



Revenue by Expenditure Type



Revenue by Use Chip Type



Credit Card Customer Report

Total Income

576M

CSS

3.19

Total Revenue

55M

Total Interest

7.84M

Customer_Job	Sum of Revenue	Sum of Total_Trans_Amt	Sum of Interest_Earned
--------------	----------------	------------------------	------------------------

Businessman	17387832	14285412	25,39,390.31
-------------	----------	----------	--------------

White-collar	10114656	8221742	14,41,073.93
--------------	----------	---------	--------------

Govt	8111701	6507875	11,60,016.37
------	---------	---------	--------------

Selfemployeed	8261758	6395026	11,19,741.81
---------------	---------	---------	--------------

Blue-collar	6904279	5488838	9,52,800.57
-------------	---------	---------	-------------

Retirees	4535184	3623120	6,30,359.24
----------	---------	---------	-------------

Total	55315410	44522013	78,43,382.23
--------------	-----------------	-----------------	---------------------

Q2

Q3

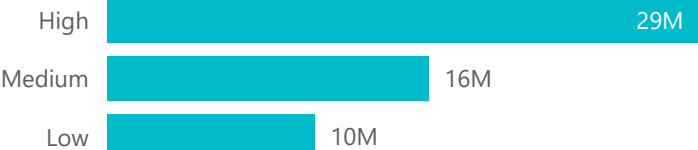
Q1

Q4

Week_Start_Date

All

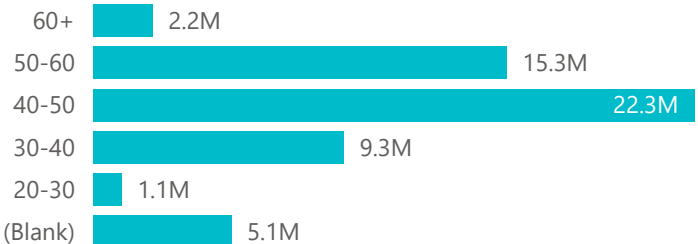
Revenue by Income Group



F

M

Revenue by Age Group



Blue

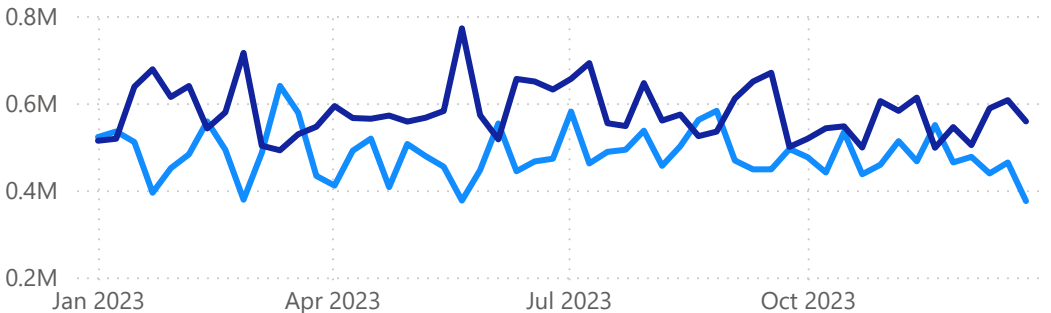
Platinum

Gold

Silver

Revenue by Week

Gender F M



Total Interest by Age Group

