

Year

2012

2013

2014

2015

TOTAL SALES

\$2.26M

TOTAL ORDERS

31K

AVG DELIVERY DAY

3.95

RETURNED ORDERS

1079

REGION WISE SALES

Asia Pacific

\$713.66K

Europe

\$540.75K

USCA

\$492.76K

LATAM

\$385.1K

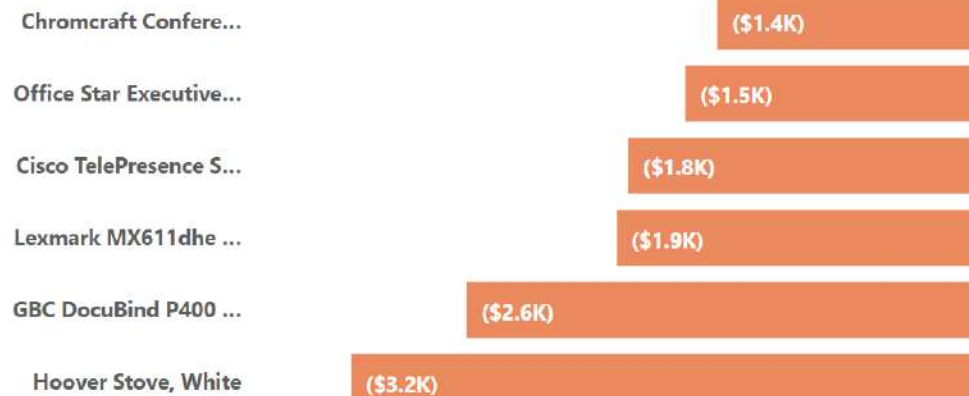
Af...

\$1...

TOP 6 PRODUCT BY PROFIT



BOTTOM 6 PRODUCT BY PROFIT



CTRL+click here to follow link

1

2

Year

2012

2013

2014

2015

TOTAL SALES

\$2.26M

TOTAL ORDERS

31K

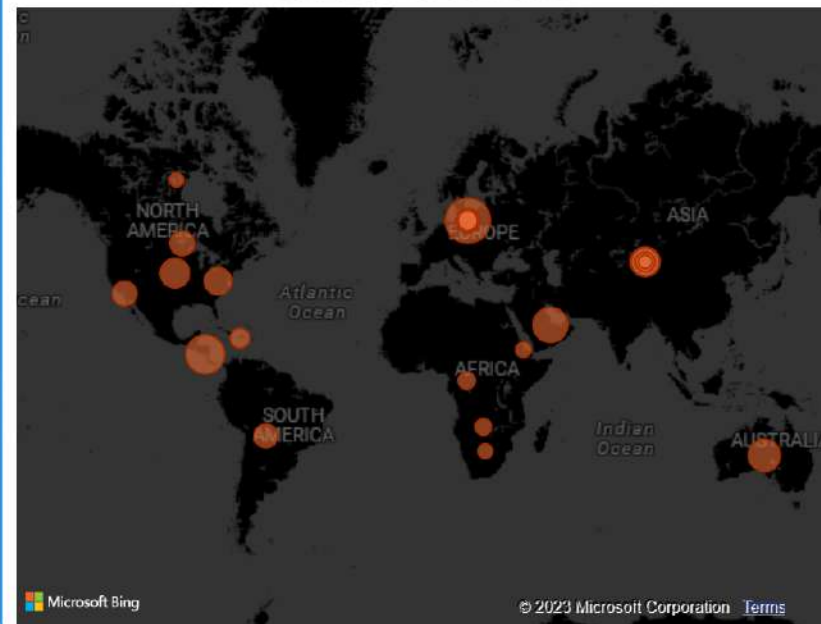
AVG DELIVERY DAY

3.95

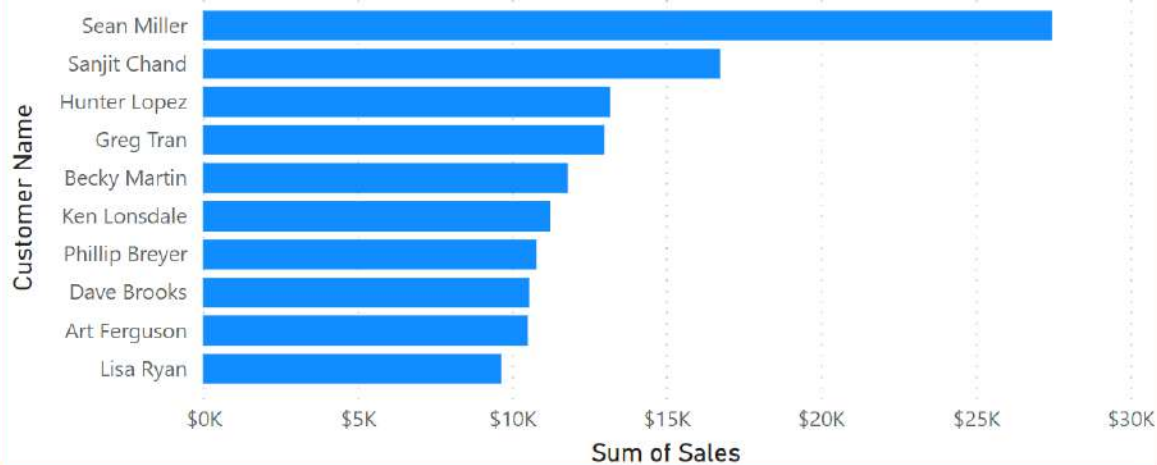
RETURNED ORDERS

1079

## SALES BY REGION



## TOP 10 CUSTOMERS BY SALES



## SEGMENT WISE SALES

