

ACCOUNT PERFORMANCE METRICS AND SALES TREND

Year

2017 2018 2019 2020 2021



**TOTAL UNIT
SALES**
14,80,848



**UNIT SALES
LATEST YEAR**
4,09,194



**UNIT SALES
LAST YEAR**
3,50,234

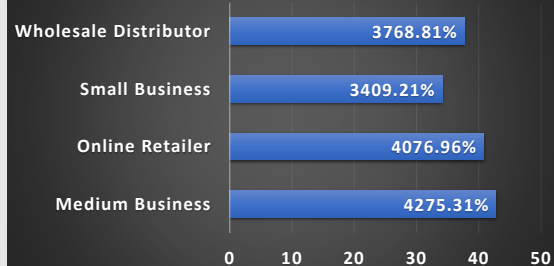


**TOTAL
ACCOUNTS**
+64

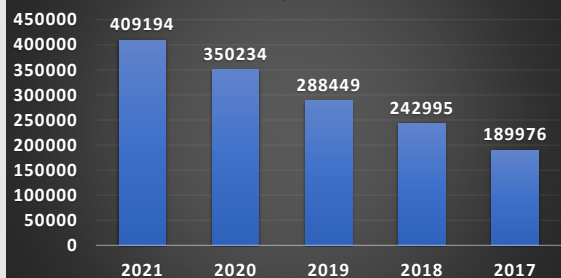
Medium Business account type is experiencing higher profitability driven by the avg 5YR CAGR.

2021 recorded the highest sales volume, while 2018 showed substantial increase in sale volume followed by a drastic drop in 2018. However, 2020 witnessed an increase and 2021 saw slight decline in sales volume.

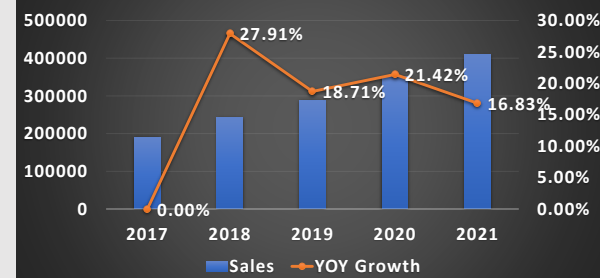
Average of 5YR CAGR by Account Type



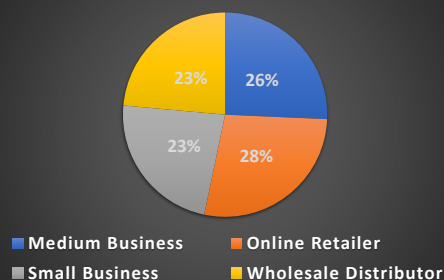
Yearly Sales



YOY Growth and Total Sales

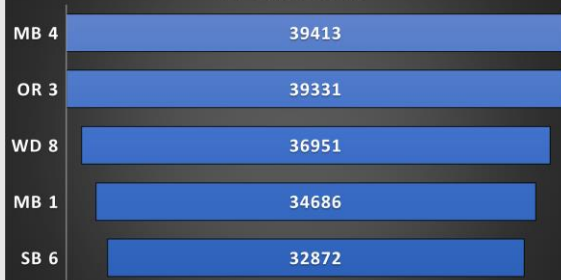


Sales by Account Type

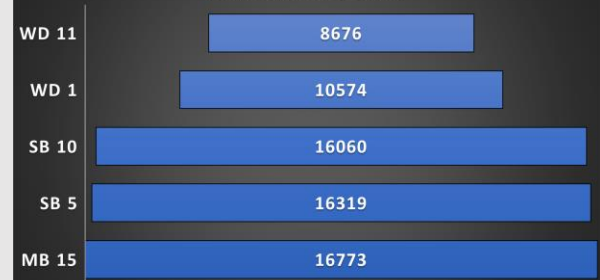


Online Retailer generated the highest sales volume, totaling 408,515 units, accounting for 28% of the total sales volume. Medium Business followed closely behind with sales volume of 380,565 units, comprising of 26% of the total sales volume.

TOP 5 ACCOUNTS



BOTTOM 5 ACCOUNTS



The account name MB4 proved to be the most productive account, garnering an impressive volume of approximately 39,413 units in sales.

Whereas, accounts WD11, WD1 and SB10 respectively are the lowest performing accounts in terms of sales volume.

By-Vishal singh Kashyap

