

Cosmetics Industry Analysis

LinkedIn

* The data is not in real-time, and the actual results may vary when observed .
at different times.

Company

601

Brand

2,527

Category

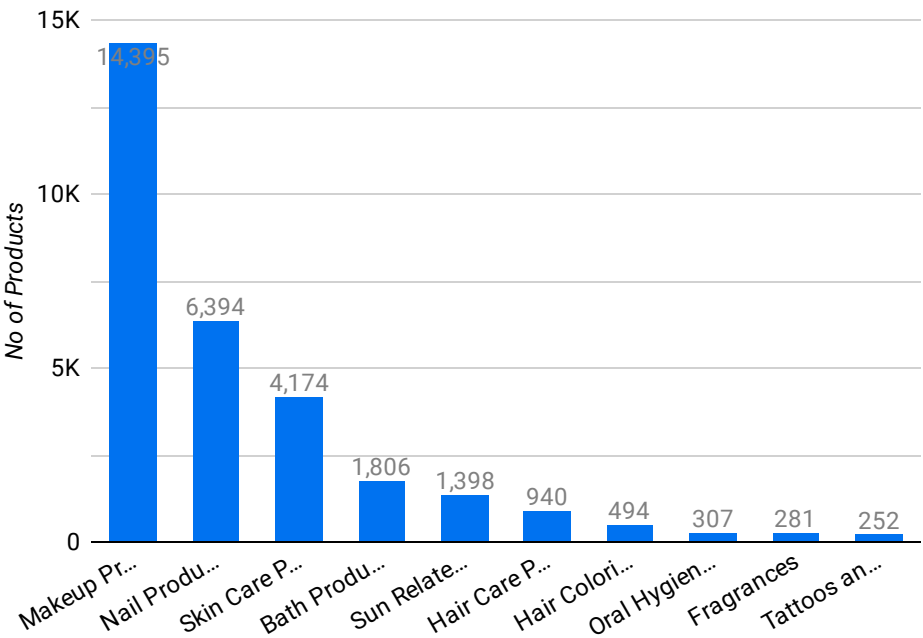
13

Sub Category

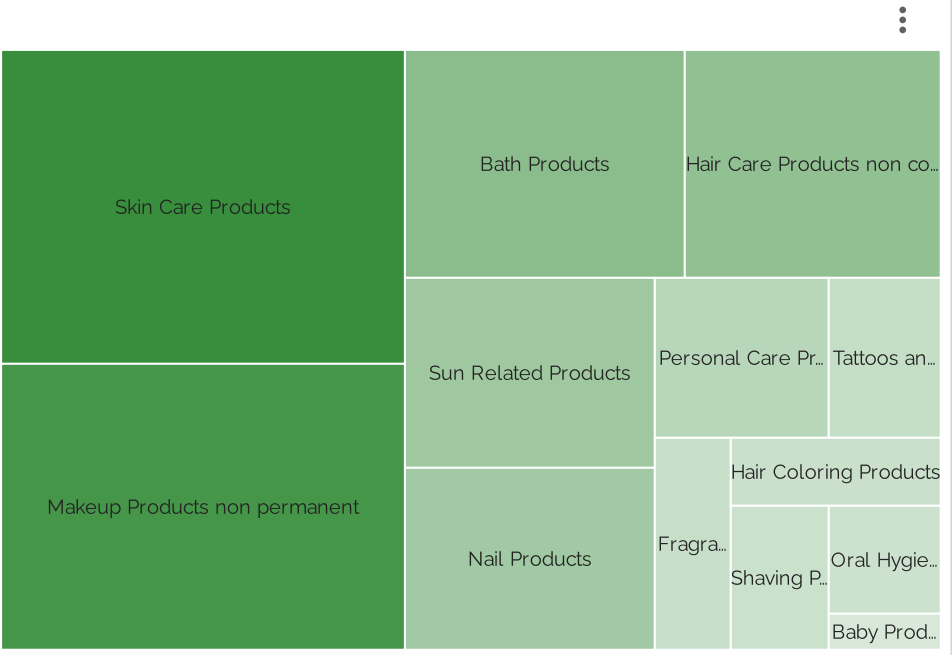
89

Products Per Category by Brands

Brand

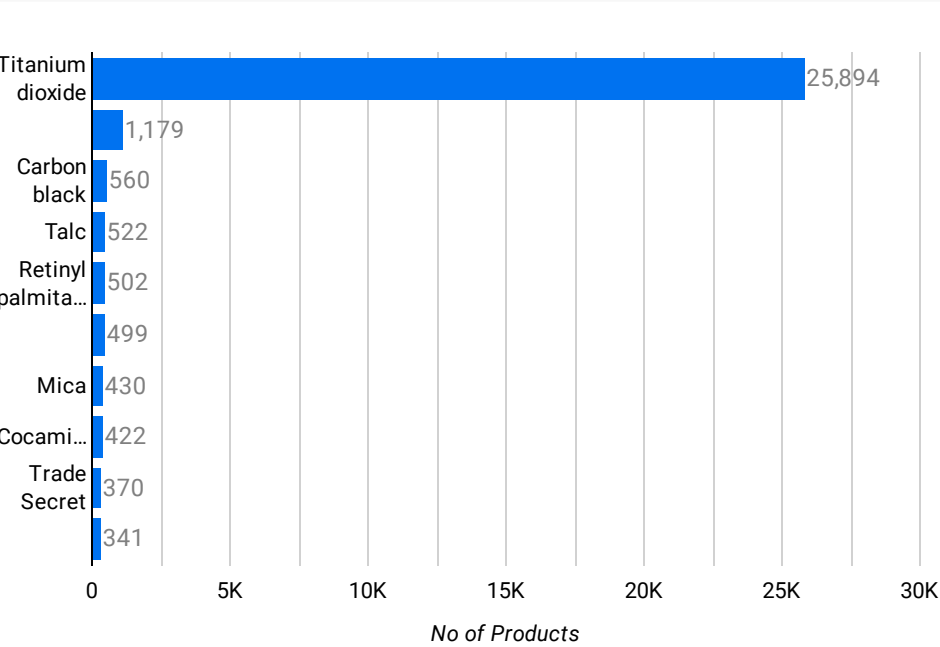


Predominant Category Among Brands



Frequent 10 Chemicals used in a Product Category

Category



No of Products Per Category and Sub Category

	Category	Sub Category	No of Products
1.	Nail Products	UV Gel Nail Polish	2,388
2.	Nail Products	Nail Polish and Enamel	2,981
3.	Makeup Products non ...	Eye Shadow	2,710
4.	Makeup Products non ...	Lip Color Lipsticks Line...	2,449
5.	Nail Products	Artificial Nails and Rela...	841
6.	Makeup Products non ...	Foundations and Bases	2,606
7.	Makeup Products non ...	Lip Gloss Shine	1,619
8.	Makeup Products non ...	Face Powders	1,417
9.	Oral Hygiene Products	Teeth Cleaning Products	296
10.	Makeup Products non ...	Lip Balm making a cos...	508

1 - 91 / 91<>

Chemicals used in Products

	Product	Chemicals
1.	Balms Away	Retinol retinyl esters when in daily...
2.	timeBalm Foundation	Retinol retinyl esters when in daily...
3.	timeBalm Concealer	Retinol retinyl esters when in daily...
4.	shadyLady	Titanium dioxide
5.	Read My Lips	Retinol retinyl esters when in daily...
6.	Plump Your Pucker	Titanium dioxide
7.	Overshadows	Titanium dioxide
8.	Mary Lou Manizer	Titanium dioxide
9.	Hot Mama	Titanium dioxide
10.	For Keeps	Titanium dioxide

1 - 2500 / 29221<>