

Cucumber Report

02-Oct-2024, 3:22:46 pm

Start : Oct 02, 3:21:44.026 pm

End : Oct 02, 3:22:43.866 pm

Duration : 59.840 s

Features

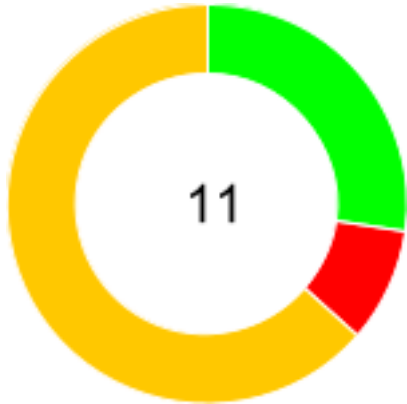
Scenarios

Steps

PASSED - 0
FAILED - 1
SKIPPED - 0

PASSED - 0
FAILED - 1
SKIPPED - 0

PASSED - 3
FAILED - 1
SKIPPED - 7



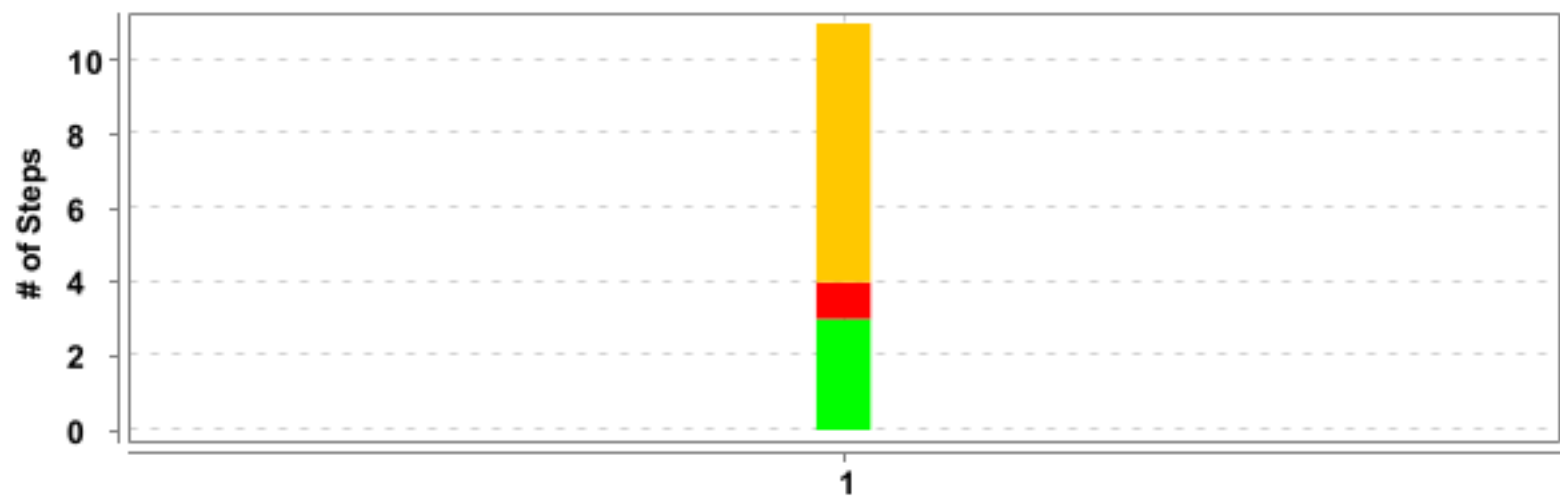
Feature		Scenario				Step			
Name	Duration	T	P	F	S	T	P	F	S
<u>User Signup Process</u>	59.840 s	1	0	1	0	11	3	1	7

#	Feature Name	Scenario Name
1	<u>User Signup Process</u>	<u>Signup with Valid Information</u>

TAG	Scenario				Feature			
Name	T	P	F	S	T	P	F	S
@signup	1	0	1	0	1	0	1	0


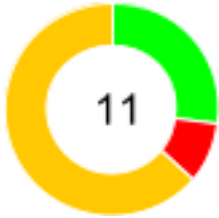


#	Feature Name	T	P	F	S	Duration
1	<u>User Signup Process</u>	1	0	1	0	59.840 s

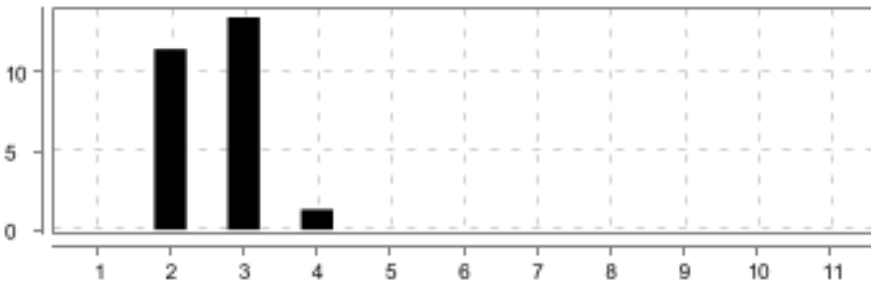
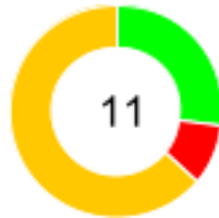


#	Feature Name	Scenario Name	T	P	F	S	Duration
1	<u>User Signup Process</u>	<u>Signup with Valid Information</u>	11	3	1	7	59.832 s

User Signup Process

FAILED	DURATION - 59.840 s	Scenarios		Steps	
/ 3:21:44.026 pm // 3:22:43.866 pm /		Total - 1		Total - 11	
		Pass - 0		Pass - 3	
		Fail - 1		Fail - 1	
		Skip - 0		Skip - 7	

Signup with Valid Information

<div>FAILED</div> <div>DURATION - 59.832 s</div>		<div></div>	<div>Steps</div> <div>Total - 11</div> <div>Pass - 3</div> <div>Fail - 1</div> <div>Skip - 7</div>	<div></div>
<div>/ 3:21:44.034 pm // 3:22:43.866 pm /</div>				
<div>User Signup Process</div>				
<div>@signup</div>				

#	Step / Hook Details	Status	Duration
1	Given My Airports application is opened	PASSED	0.002 s
2	When the user clicks on the login or Signup button	PASSED	11.468 s
3	And the user navigates to the Login page	PASSED	13.484 s
4	Then proceeds to the Signup page by clicking on the signup button	FAILED	1.288 s
	org.openqa.selenium.UnsupportedCommandException: The requested resource could not be found, or a request was received using an HTTP method that is not supported by the mapped resource Build info: version: '4.13.0', revision: 'ba948ece5b*' System info: os.name: 'Windows 10', os.arch: 'amd64', os.version: '10.0', java.version: '21.0.2' Driver info: io.appium.java_client.android.AndroidDriver Command: [e17458c4-a8dc-41d7-8492-b0b726b0459b, performTouchAction {actions=[{action=longPress, options={x=540, y=1200}}, {action=moveTo, options={x=540, y=240}}, {action=release, options={}}]}] Capabilities {appium:app: C:\Users\Mind-Graph\IdeaPro..., appium:appPackage: klia.mahb.ios, appium:automationName: UIAutomator2, appium:databaseEnabled: false, appium:desired: {app: C:\Users\Mind-Graph\IdeaPro..., automationName: UIAutomator2, deviceName: Pixel 6 pro API 30, platformName: ANDROID, platformVersion: Android 11, udid: emulator-5554}, appium:deviceApiLevel: 33, appium:deviceManufacturer: Google, appium:deviceModel: sdk_gphone_x86_64, appium:deviceName: emulator-5554, appium:deviceScreenDensity: 420, appium:deviceScreenSize: 1080x2400, appium:deviceUDID: emulator-5554, appium:javascriptEnabled: true, appium:locationContextEnabled: false, appium:networkConnectionEnabled: true, appium:pixelRatio: 2.625, appium:platformVersion: 13, appium:statBarHeight: 128, appium:takesScreenshot: true, appium:udid: emulator-5554, appium:viewportRect: {height: 2272, left: 0, top: 128, width: 1080}, appium:warnings: {}, appium:webStorageEnabled: false, platformName: ANDROID} Session ID: e17458c4-a8dc-41d7-8492-b0b726b0459b at java.base/jdk.internal.reflect.DirectConstructorHandleAccessor.newInstance(DirectConstructorHandleAccessor.java:62)		

#	Step / Hook Details	Status	Duration
	<pre> at java.base/java.lang.reflect.Constructor.newInstanceWithCaller(Constructor.java:502) at java.base/java.lang.reflect.Constructor.newInstance(Constructor.java:486) at org.openqa.selenium.remote.codec.w3c.W3CHttpResponseCodec.createException(W3CHttpResponseCodec.java:200) at org.openqa.selenium.remote.codec.w3c.W3CHttpResponseCodec.decode(W3CHttpResponseCodec.java:133) at org.openqa.selenium.remote.codec.w3c.W3CHttpResponseCodec.decode(W3CHttpResponseCodec.java:52) at org.openqa.selenium.remote.HttpCommandExecutor.execute(HttpCommandExecutor.java:191) at io.appium.java_client.remote.AppiumCommandExecutor.execute(AppiumCommandExecutor.java:250) at org.openqa.selenium.remote.RemoteWebDriver.execute(RemoteWebDriver.java:602) at org.openqa.selenium.remote.RemoteWebDriver.execute(RemoteWebDriver.java:675) at io.appium.java_client.AppiumDriver.execute(AppiumDriver.java:308) at io.appium.java_client.PerformsTouchActions.performTouchAction(PerformsTouchActions.java:54) at io.appium.java_client.TouchAction.perform(TouchAction.java:196) at utils.MobileUtils.scrollUp(MobileUtils.java:42) at pages.pageClasses.LoginPage.clickOnSignUpBtn(LoginPage.java:27) at stepDefinitions.SignupPageSteps.proceeds_to_the_signup_page_by_clicking_on_the_signup_button(SignupPageSteps.java:49) at ?.proceeds to the Signup page by clicking on the signup button(file:///C:/Users/Mind-Graph/IdeaProjects/MyAirports_Duplicate/MyAirports/src/test/featureFiles/signupPage.feature:8) * Not displayable characters are replaced by '?'. </pre>		
5	And the user is prompted to enter their First Name, Last Name, Email ID, and Password	SKIPPED	0.001 s
6	Then clicks on the Create Account button	SKIPPED	0.001 s
7	And the user navigates to verify Email page	SKIPPED	0.000 s
8	Then enter OTP and click on submit button to create a new account	SKIPPED	0.000 s
9	And the user account is successfully created	SKIPPED	0.000 s
10	When the user logs in with the new credentials	SKIPPED	0.000 s
11	Then the user is able to login into the application successfully	SKIPPED	0.000 s