

Shipments Analysis Dashboard

Date

06-08-2022 05-08-2024



Region

All

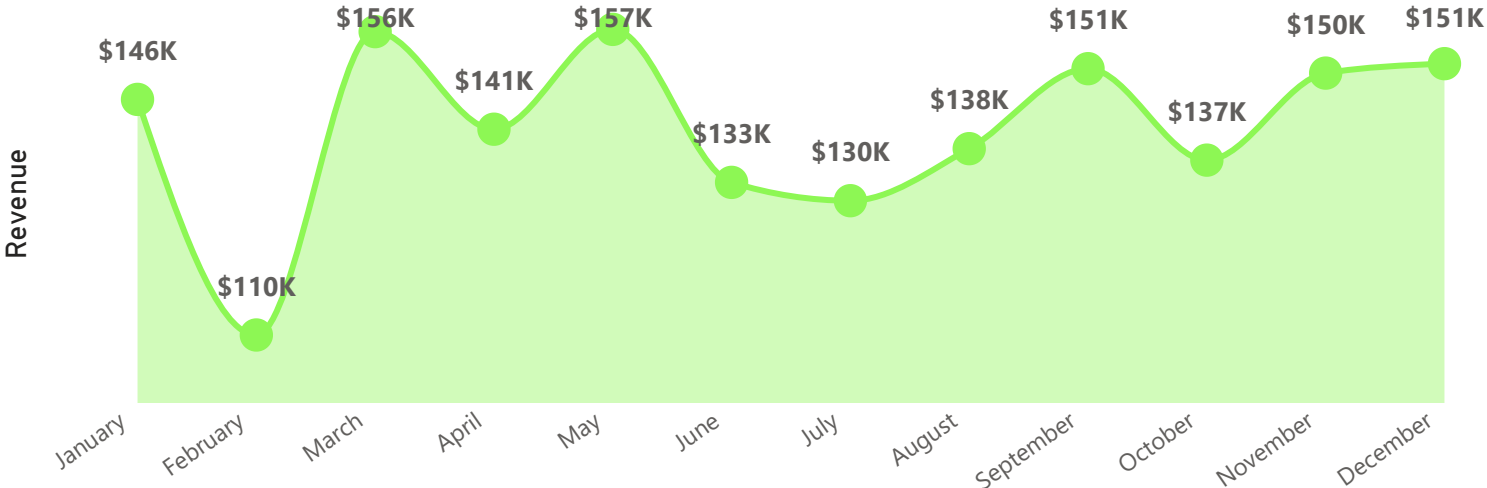
Geography

All

Category

- Audio
- Computing
- Electronics
- Office Equipment

Overall Revenue by Month

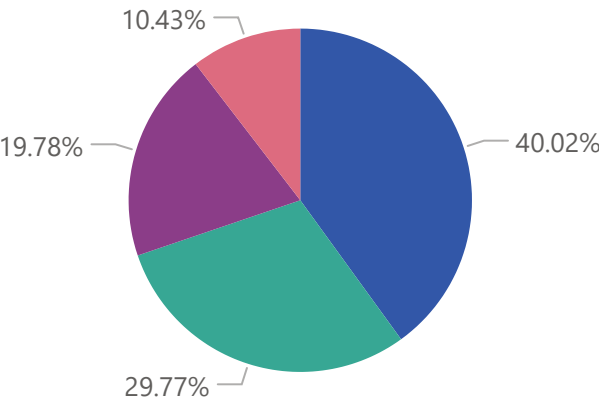


Total shipments
5000

Completed shipments
3113

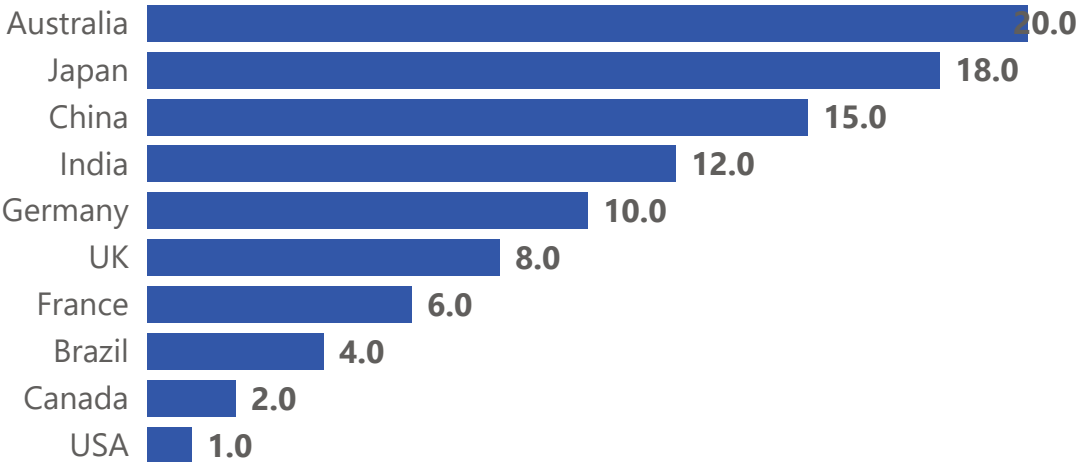
Active Shipments
1639

















































































Revenue



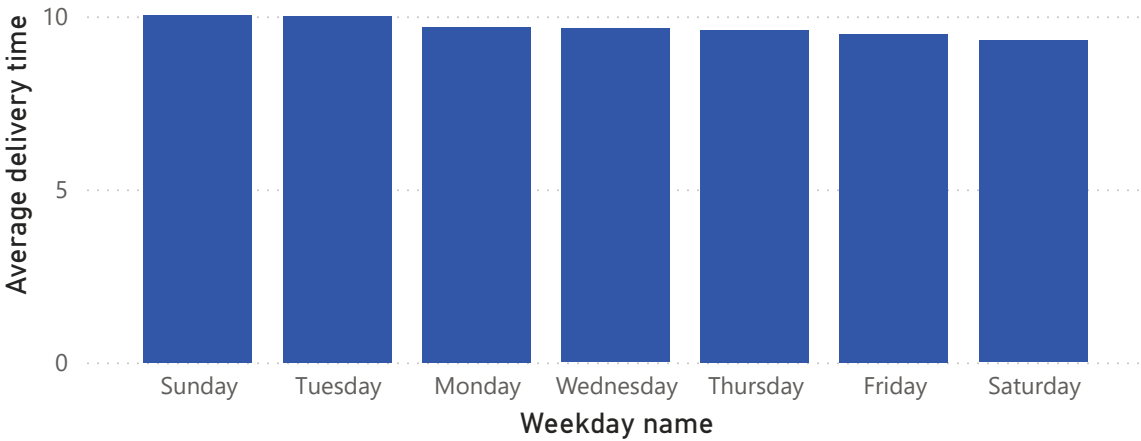
Category Electronics Audio Computing Office Equipment

Average delivery time



Sales Person	Shipments	Shipments by month	Active shipments	Completed Shipments
 Jessica White	269		 83	 180
 Bonnie Lucero	286		 88	 179
 Sandra Henderson	254		 64	 173
 Kayla Banks	270		 84	 172
 Jeffrey Rivera	257		 76	 169
 Brandon Richards	268		 87	 166
 Erin Arnold	268		 98	 160
 James Moore	240		 74	 157
 Jeffrey Sims	258		 88	 157
 Gabriel Vasquez	253		 83	 155
 Stacey Brown	264		 101	 155
 Candace Harris	225		 62	 152
 Michelle Garrett	245		 81	 152
 Debra Hughes	249		 89	 150
 Laurie Figueroa	237		 70	 150
 Kevin King	229		 75	 146
 Jeffery Mills	239		 83	 142
 Catherine Roberts	245		 91	 137
 Justin Bowman	214		 68	 134
 Cynthia Herman	230		 94	 127

Average delivery time by Weekday name



9.68

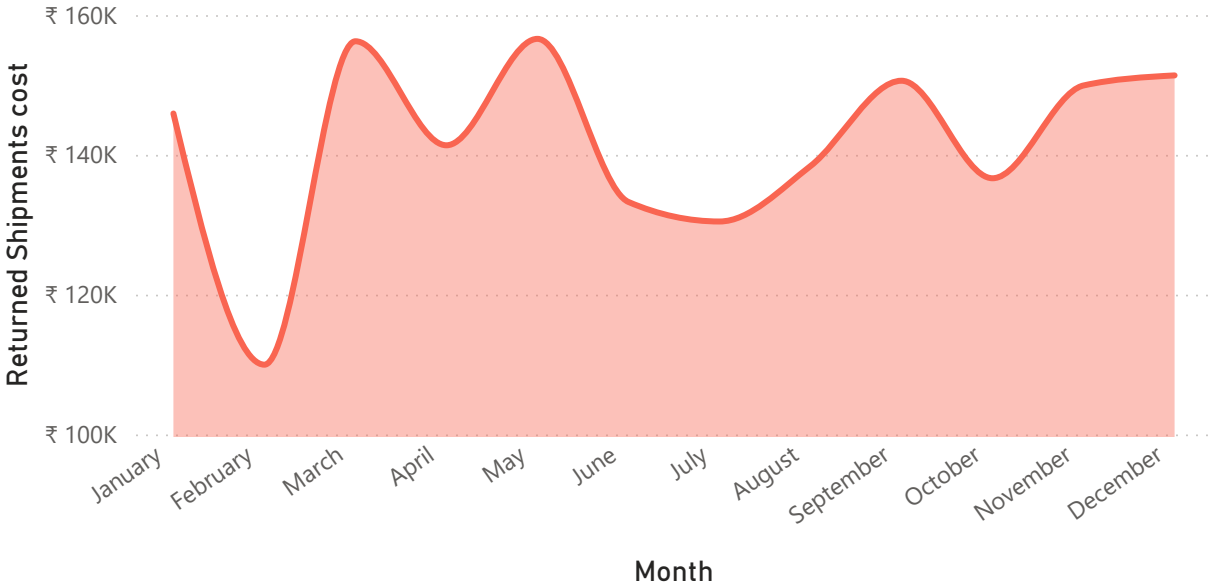
Average delivery time

Orders placed in week delivery time in days

45	11.99
43	11.20
4	11.18
29	11.17
6	10.78
41	10.77
50	10.67
3	10.67
28	10.63
31	10.58

Sales Person	Returned Shipments cost	return shipment %
Laurie Figueroa	₹ 85,926.66	7.17%
Catherine Roberts	₹ 67,214.96	6.94%
Sandra Henderson	₹ 99,033.96	6.69%
Bonnie Lucero	₹ 96,318.37	6.64%
Gabriel Vasquez	₹ 83,553.03	5.93%
Jeffery Mills	₹ 81,671.65	5.86%
Justin Bowman	₹ 70,671.44	5.61%
Brandon Richards	₹ 91,638.96	5.60%
Kayla Banks	₹ 97,392.85	5.19%
Jeffrey Sims	₹ 87,768.16	5.04%
Michelle Garrett	₹ 86,542.26	4.90%
Candace Harris	₹ 84,312.09	4.89%
Jeffrey Rivera	₹ 92,964.58	4.67%
Debra Hughes	₹ 83,065.07	4.02%
Cynthia Herman	₹ 70,254.36	3.91%
James Moore	₹ 88,589.77	3.75%
Erin Arnold	₹ 81,852.31	3.73%
Kevin King	₹ 78,922.43	3.49%
Stacey Brown	₹ 76,774.53	3.03%
Jessica White	₹ 96,189.03	2.23%
Total	₹ 17,00,656.47	4.96%

Returned Shipments cost by Month



Return Shipment value

₹ 1.70M