

Cucumber Report

Oct 15, 2023, 10:21:40 AM

Start : Oct 15, 10:20:37.754 AM

End : Oct 15, 10:21:38.292 AM

Duration : 1 m 0.538 s

Features

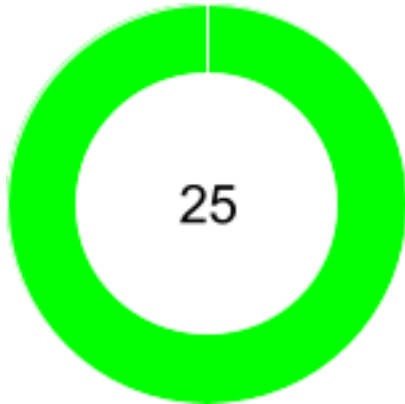
Scenarios

Steps

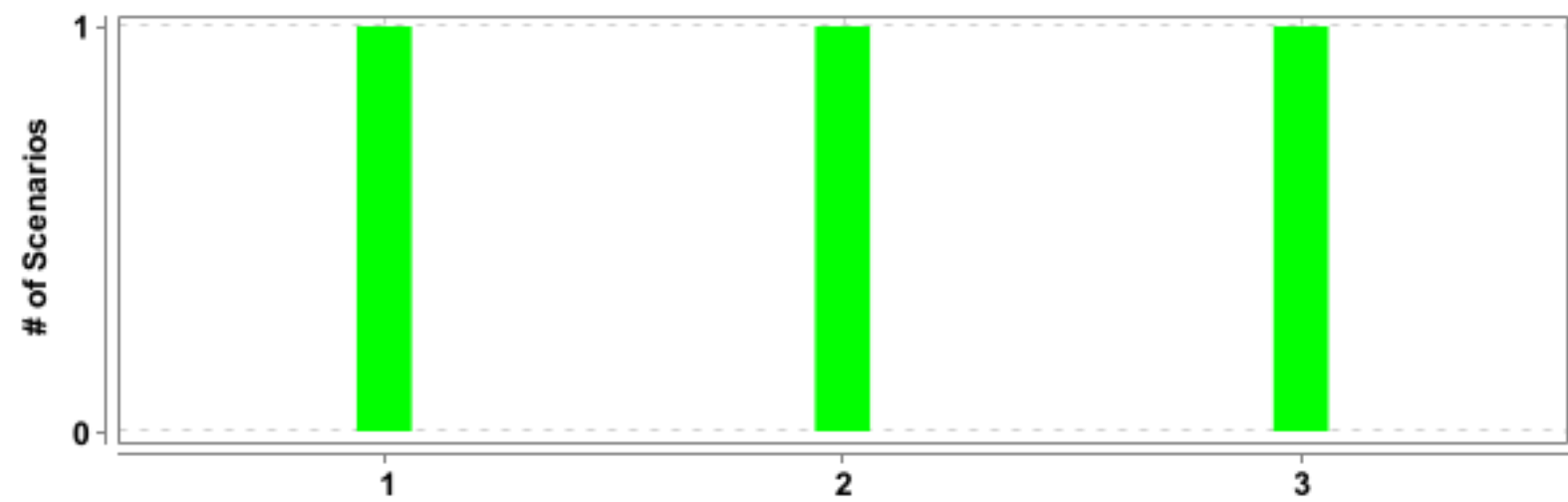
PASSED - 3
FAILED - 0
SKIPPED - 0

PASSED - 3
FAILED - 0
SKIPPED - 0

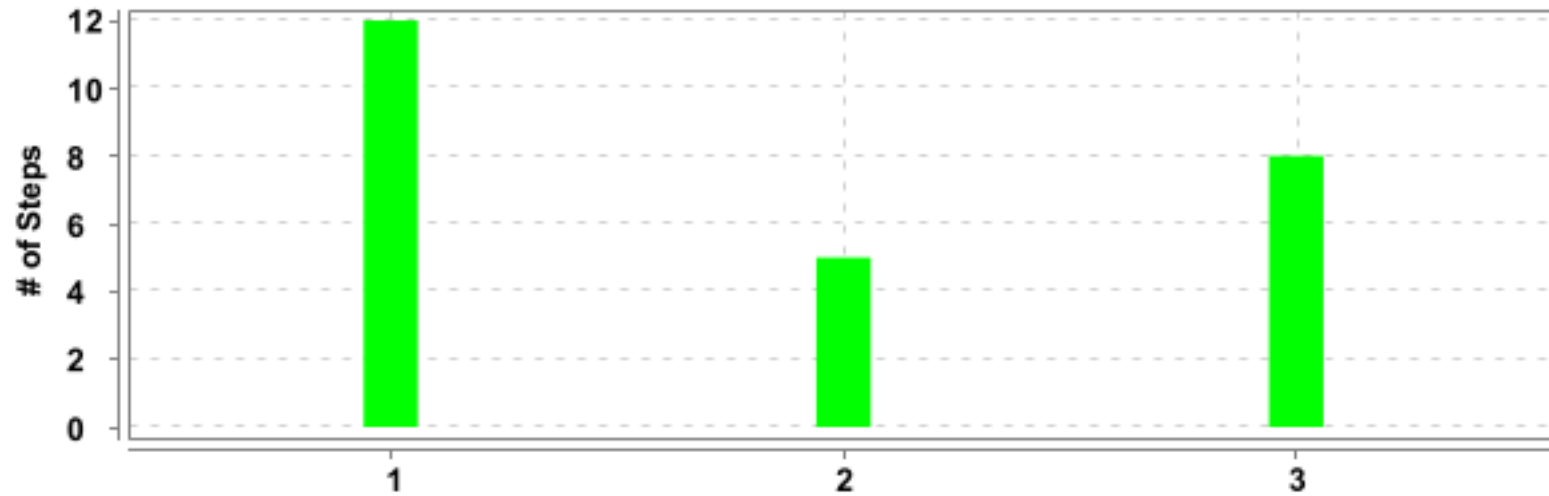
PASSED - 25
FAILED - 0
SKIPPED - 0



Feature		Scenario				Step			
Name	Duration	T	P	F	S	T	P	F	S
<u>CruisePage features</u>	20.269 s	1	1	0	0	12	12	0	0
<u>Landing page features</u>	15.851 s	1	1	0	0	5	5	0	0
<u>Vacations features</u>	24.372 s	1	1	0	0	8	8	0	0





#	Feature Name	T	P	F	S	Duration
1	<u>CruisePage features</u>	1	1	0	0	20.269 s
2	<u>Landing page features</u>	1	1	0	0	15.851 s
3	<u>Vacations features</u>	1	1	0	0	24.372 s

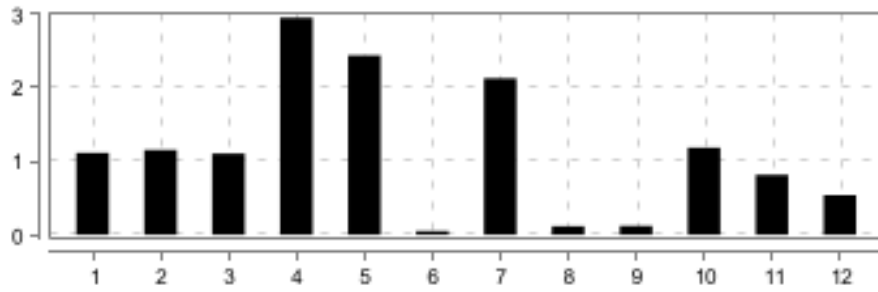



#	Feature Name	Scenario Name	T	P	F	S	Duration
1	<u>CruisePage features</u>	<u>view the advertised starting prices for the selected package and compare against grid values</u>	12	12	0	0	20.264 s
2	<u>Landing page features</u>	<u>Client filters cruises by destination and price on the Landing page</u>	5	5	0	0	15.851 s
3	<u>Vacations features</u>	<u>view the listed vacations and choose one of the packages</u>	8	8	0	0	24.372 s

CruisePage features



PASSED	DURATION - 20.269 s	Scenarios Total - 1 Pass - 1 Fail - 0 Skip - 0		Steps Total - 12 Pass - 12 Fail - 0 Skip - 0	
/ 10:20:37.754 AM // 10:20:58.023 AM /					

view the advertised starting prices for the selected package and compare against grid values

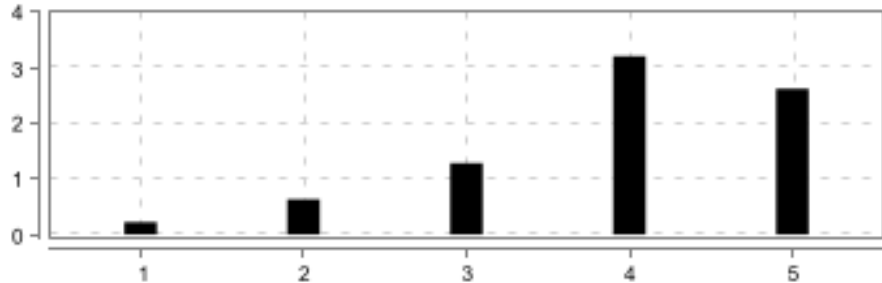

<div>PASSED</div> <div>DURATION - 20.264 s</div>		<div></div> <table><thead><tr><th>Grid Value</th><th>Frequency</th></tr></thead><tbody><tr><td>1</td><td>1</td></tr><tr><td>2</td><td>1</td></tr><tr><td>3</td><td>1</td></tr><tr><td>4</td><td>3</td></tr><tr><td>5</td><td>2.5</td></tr><tr><td>6</td><td>0.1</td></tr><tr><td>7</td><td>2.1</td></tr><tr><td>8</td><td>0.1</td></tr><tr><td>9</td><td>0.1</td></tr><tr><td>10</td><td>1.2</td></tr><tr><td>11</td><td>0.8</td></tr><tr><td>12</td><td>0.5</td></tr></tbody></table>	Grid Value	Frequency	1	1	2	1	3	1	4	3	5	2.5	6	0.1	7	2.1	8	0.1	9	0.1	10	1.2	11	0.8	12	0.5	<div>Steps</div> <div>Total - 12</div> <div>Pass - 12</div> <div>Fail - 0</div> <div>Skip - 0</div>		<div></div> <div>12</div>
Grid Value	Frequency																														
1	1																														
2	1																														
3	1																														
4	3																														
5	2.5																														
6	0.1																														
7	2.1																														
8	0.1																														
9	0.1																														
10	1.2																														
11	0.8																														
12	0.5																														
<div>/ 10:20:37.759 AM // 10:20:58.023 AM /</div>																															
<div>CruisePage features</div>																															

#	Step / Hook Details	Status	Duration
1	Given user is on home page	PASSED	1.112 s
2	When user selects destination "Alaska Cruises"	PASSED	1.152 s
3	And user selects month "May"	PASSED	1.102 s
4	And user clicks on Find a Cruise button	PASSED	2.952 s
5	Given user is on vacations page	PASSED	2.440 s
6	And user is able to view atleast one vacation package	PASSED	0.050 s
7	When user clicks on VIEW CRUISE button	PASSED	2.129 s
8	Then user lands on cruise page	PASSED	0.115 s
9	Given user is on cruise page	PASSED	0.119 s
10	And user views the advertised price	PASSED	1.183 s
11	When user clicks on DATES & PRICES tab	PASSED	0.814 s
12	Then ensure advertised value matches with one of the grid value	PASSED	0.537 s

Landing page features



PASSED	DURATION - 15.851 s	Scenarios		Steps	
/ 10:20:58.049 AM // 10:21:13.900 AM /		Total - 1		Total - 5	
		Pass - 1		Pass - 5	
		Fail - 0		Fail - 0	
		Skip - 0		Skip - 0	

Client filters cruises by destination and price on the Landing page

<div>PASSED</div> <div>DURATION - 15.851 s</div>		Steps	
/ 10:20:58.049 AM // 10:21:13.900 AM /		Total - 5	
Landing page features		Pass - 5	
		Fail - 0	
		Skip - 0	

#	Step / Hook Details	Status	Duration
1	Given user is on home page	PASSED	0.223 s
2	When user selects destination "Alaska Cruises"	PASSED	0.635 s
3	And user selects month "May"	PASSED	1.286 s
4	And user clicks on Find a Cruise button	PASSED	3.210 s
5	Then user should land on vacation page with the list of cruises	PASSED	2.622 s

Vacations features

PASSED	DURATION - 24.372 s	Scenarios		Steps	
/ 10:21:13.920 AM // 10:21:38.292 AM /		Total - 1		Total - 8	
		Pass - 1		Pass - 8	
		Fail - 0		Fail - 0	
		Skip - 0		Skip - 0	

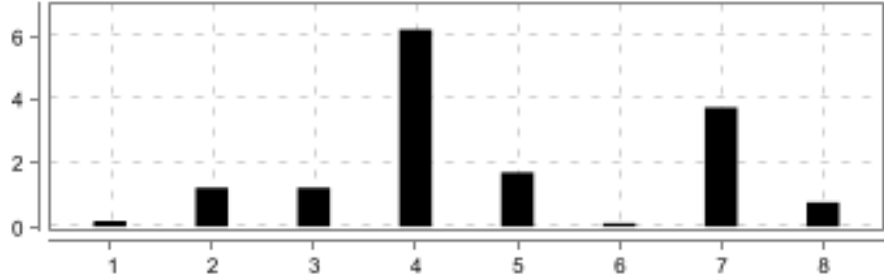
view the listed vacations and choose one of the packages

PASSED

DURATION - 24.372 s

/ 10:21:13.920 AM // 10:21:38.292 AM /

Vacations features



Step	Duration (s)
1	0.178
2	1.223
3	1.220
4	6.197
5	1.708
6	0.103
7	3.746
8	0.756


Steps

Total - 8

Pass - 8

Fail - 0

Skip - 0



#	Step / Hook Details	Status	Duration
1	Given user is on home page	PASSED	0.178 s
2	When user selects destination "Alaska Cruises"	PASSED	1.223 s
3	And user selects month "May"	PASSED	1.220 s
4	And user clicks on Find a Cruise button	PASSED	6.197 s
5	Given user is on vacations page	PASSED	1.708 s
6	And user is able to view atleast one vacation package	PASSED	0.103 s
7	When user clicks on VIEW CRUISE button	PASSED	3.746 s
8	Then user lands on cruise page	PASSED	0.756 s